

Annex 4: Set-up photographs of EUT to TEST REPORTS

No.: 15-1-0017001T01a, T04a, T04aa, T05a and T06a

According to: FCC Regulations

Part 15B, Class B, Part 15.209, Part 15.247 Part 22/24/27

IC-Regulations

RSS-Gen, Issue 4, RSS-247, Issue 1 RSS-132, RSS-133, RSS-139, RSS-130

for

Peiker acustic GmbH & Co. KG

ATM-01 T2-US-4GW

FCC-ID: QWY-ATM-T-622 IC: 6588A-ATMT622 PMN: ATM trunk version HVIN: ATM-01 T2-US-4GW







Table of contents

1. SET-UP PHOTOGRAPHS OF MEASUREMENTS	
1.1. Radiated measurements	
1.2 Conducted measurements	




1. Set-up photographs of measurements

1.1. Radiated measurements




Photograph 1: Radiated measurements in semi-anechoic room (magnetic field measurements)




Photograph 2: Radiated measurements in semi-anechoic room (overview)






Photograph 3: Radiated measurements in semi-anechoic room (close view)



Photograph 4: Radiated measurements (overview) in fully anechoic room







Photograph 5: Radiated measurements (close view)



1.2. Conducted measurements



Photograph 6: W-LAN spurious measurements according FCC Part15.247 and RSS-247



Photograph 7: W-LAN power measurements according FCC Part15.247 and RSS-247