

# **ELECTROMAGNETIC EMISSIONS COMPLIANCE REPORT**

# INTENTIONAL RADIATOR CERTIFICATION TO FCC PART 22 SUBPART H, PART 24 SUBPART E

OF



*Note:* This report shall not be reproduced except in full, without the written approval of SGS Taiwan Ltd. This document may be altered or revised by SGS Taiwan Ltd. personnel only, and shall be noted in the revision section of the document.

Unless otherwise stated the results shown in this test report refer only to the sample(s) tested and such sample(s) are retained for 90 days only. 除非另有說明,此報告結果僅對測試之樣品負責,同時此樣品僅保留90天。本報告未經本公司書面許可,不可部份複製。 This document is issued by the Company subject to its General Conditions of Service printed overleaf, available on request or accessible at <u>www.sgs.com/terms\_and\_conditions.htm</u> and, for electronic format documents, subject to Terms and Conditions for Electronic Documents at <u>www.sgs.com/terms\_e-document.htm</u>. Attention is drawn to the limitation of liability, indemnification and jurisdiction issues defined therein. Any holder of this document is advised that information contained hereon reflects the Company's findings at the time of its intervention only and within the limits of Client's instructions, if any. The Company's sole responsibility is to its Client and this document does not exonerate parties to a transaction from exercising all their rights and obligations under the transaction documents. This document cannot be reproduced except in full, without prior written approval of the Company. Any unauthorized alteration, forgery or falsification of the content or appearance of this document is unlawful and offenders may be prosecuted to the fullest extent of the law. SGS Taiwan Ltd. No.134, Wu Kung Road, Wuku Industrial Zone, Taipei County, Taiwan /台北縣五殷工業區五工路 134 號

t (886-2) 2299-3279

f (886-2) 2298-0488 www.tw.sgs.com Member of SGS Group



FCC ID: QVZ-QM03YB3

Report No.: EH/2010/90002 Issue Date: Sep. 23, 2010 Page: 2 of 55

# VERIFICATION OF COMPLIANCE

Applicant:	CHENG UEI PRECISION INDUSTRY CO., LTD
	No.49,Sec.4,jhongyang Rd., Tucheng City,taipei County 23675,Taiwan
Product Name:	GSM 850/1900 Terminal Device
FCC ID:	QVZ-QM03YB3
Brand Name:	Foxlink
Model No.:	QM03YB3
Model Difference:	N/A
File Number:	EH/2010/90002
Date of test:	Sep. 06, 2010~ Sep, 21, 2010
Date of EUT Received:	Sep. 06, 2010

# We hereby certify that:

The above equipment was tested by SGS Taiwan Ltd. Electronics & Communication Laboratory The test data, data evaluation, test procedures, and equipment configurations shown in this report were made in accordance with the procedures given in TIA/EIA-603-C-2004 and the energy emitted by the sample EUT tested as described in this report is in compliance with conducted and radiated emission limits of FCC Rule PART 22 subpart H, PART 24 subpart E.

The test results of this report relate only to the tested sample identified in this report.

Test By:	Bondi Jin	Date:	Sep. 23, 2010
-	Bondi Liu / Engineer		
Prepared By:	Gigi yeh	Date:	Sep. 23, 2010
_	Gigi Yeh / Clerk		
Approved By:	ALNO HSieh	Date:	Sep. 23, 2010
-			

Arno Hsieh / Asst. Supervisor

Unless otherwise stated the results shown in this test report refer only to the sample(s) tested and such sample(s) are retained for 90 days only. 除非另有說明,此報告結果僅對測試之樣品負責,同時此樣品僅保留90天。本報告未經本公司書面許可,不可部份複製。

t (886-2) 2299-3279

This document is issued by the Company subject to its General Conditions of Service printed overleaf, available on request or accessible at <u>www.sgs.com/terms\_and\_conditions.htm</u> and, for electronic format documents, subject to Terms and Conditions for Electronic Documents at <u>www.sgs.com/terms\_e-document.htm</u>. Attention is drawn to the limitation of liability, indemnification and jurisdiction issues defined therein. Any holder of this document is advised that information contained hereon reflects the Company's findings at the time of its intervention only and within the limits of Client's instructions, if any. The Company's sole responsibility is to its Client and this document does not exonerate parties to a transaction from exercising all their rights and obligations under the transaction documents. This document cannot be reproduced except in full, without prior written approval of the Company. Any unauthorized alteration, forgery or falsification of the content or appearance of this document is unlawful and offenders may be prosecuted to the fullest extent of the law.

SGS Taiwan Ltd. No.134, Wu Kung Road, Wuku Industrial Zone, Taipei County, Taiwan /台北縣五股工業區五工路 134 號 f (886-2) 2298-0488 www.tw.sgs.com

Member of SGS Group



# Version

Version No. Date		Description
00 Sep. 23, 2010		Initial creation of document

Unless otherwise stated the results shown in this test report refer only to the sample(s) tested and such sample(s) are retained for 90 days only. 除非另有說明,此報告結果僅對測試之樣品負責,同時此樣品僅保留90天。本報告未經本公司書面許可,不可部份複製。 This document is issued by the Company subject to its General Conditions of Service printed overleaf, available on request or accessible at <u>www.sgs.com/terms\_and\_conditions.htm</u> and, for electronic format documents, subject to Terms and Conditions for Electronic Documents at <u>www.sgs.com/terms\_edocument.htm</u>. Attention is drawn to the limitation of liability, indemnification and jurisdiction issues defined therein. Any holder of this document is advised that information contained hereon reflects the Company's findings at the time of its instructions, if any. The Company's sole responsibility is to its Client and this document does not exonerate parties to a transaction for exercising all their rights and obligations under the transaction documents. This document cannot be reproduced except in full, without prior written approval of the Company. Any unauthorized alteration, forgery or falsifi-cation of the content or appearance of this document is unlawful and offenders may be prosecuted to the fullest extent of the law. SCST alwant 114 UN 14 Wu Kung Road Wuku Indivital Zone Taipei County Taiwan (4 ± 196.5 ± 134.5 ± Content = 10, 134.5 ± 10, 134.5 ± 10, 10, 13

SGS Taiwan Ltd. No.134, Wu Kung Road, Wuku Industrial Zone, Taipei County, Taiwan /台北縣五股工業區五工路 134 號 f (886-2) 2298-0488

www.tw.sgs.com Member of SGS Group



Report No.: EH/2010/90002 Issue Date: Sep. 23, 2010 Page: 4 of 55

# **Table of Contents**

1	GEN	ERAL INFORMATION	6
	1.1	Related Submittal(s) / Grant (s)	8
	1.2	Test Methodology	8
	1.3	Test Facility	8
	1.4	Special Accessories	8
	1.5	Equipment Modifications	8
2	SYS	FEM TEST CONFIGURATION	9
	2.1.	EUT Configuration	9
	2.2.	EUT Exercise	9
	2.3.	Test Procedure	9
	2.4.	Measurement Equipment Used:	. 10
	2.5.	Configuration of Tested System	. 12
3	SUM	IMARY OF TEST RESULTS	. 13
4	DES	CRIPTION OF TEST MODES	. 14
5	RF F	OWER OUTPUT MEASUREMENT	. 15
	5.1	Standard Applicable	. 15
	5.2	Test Set-up:	. 15
	5.3	Measurement Procedure	. 15
	5.4	Measurement Equipment Used:	. 15
	5.5	Measurement Result:	. 16
6	ERP	, EIRP MEASUREMENT	18
	6.1	Standard Applicable	. 18
	6.2	Test SET-UP (Block Diagram of Configuration)	. 18
	6.3	Measurement Procedure	. 20
	6.4	Measurement Equipment Used:	. 20
	6.5	Measurement Result	. 21
7	99%	OCCUPIED BANDWIDTH MEASUREMENT	. 23
	7.1	Standard Applicable	
	7.2	Test Set-up:	. 23
	7.3	Measurement Procedure	. 23
	7.4	Measurement Equipment Used:	. 23
	7.5	Measurement Result:	. 24
8	OUT	OF BAND EMISSION AT ANTENNA TERMINALS	. 28
	8.1	Standard Applicable	. 28
	8.2	Test SET-UP	. 28
除非 This electi and j the lii obliga	另有說明,此 document is ronic format urisdiction is mits of Clien ations under	stated the results shown in this test report refer only to the sample(s) tested and such sample(s) are retained for 90 days only. 報告結果僅對測試之樣品負責,同時此樣品僅保留90天。本報告未經本公司書面許可,不可部份複製。 issued by the Company subject to its General Conditions of Service printed overleaf, available on request or accessible at <u>www.sgs.com/terms_and_conditions.h</u> documents, subject to Terms and Conditions for Electronic Documents at <u>www.sgs.com/terms_e-document.htm</u> . Attention is drawn to the limitation of liability, ind sues defined therein. Any holder of this document is advised that information contained hereon reflects the Company's findings at the time of its intervention only it's instructions, if any. The Company's sole responsibility is to its Client and this document does not exonerate parties to a transaction from exercising all their right the transaction documents. This document cannot be reproduced except in full, without prior written approval of the Company. Any unauthorized alteration, forge ent or appearance of this document to unlawful and offenders may be prosecuted to the fullest extent of the law. <u>SGS Taiwan Ltd.</u> No.134, Wu Kung Road, Wuku Industrial Zone, Taipei County, Taiwan /台北縣五股工業區五工路 134 號	emnification and within its and

f (886-2) 2298-0488 www.tw.sgs.com



	8.3	Measurement Procedure	
	8.4	Measurement Equipment Used:	
	8.5	Measurement Result	
9	FIEL	D STRENGTH OF SPURIOUS RADIATION MEASUREMENT	
	9.1	Standard Applicable	
	9.2	EUT Setup (Block Diagram of Configuration)	
	9.3	Measurement Procedure	
	9.4	Measurement Equipment Used:	
	9.5	Measurement Result	
10	FREG	QUENCY STABILITY V.S. TEMPERATURE MEASUREMENT	52
	10.1	Standard Applicable	
	10.2	Test Set-up:	
	10.3	Measurement Procedure	
	10.4	Measurement Equipment Used:	
	10.5	Measurement Result : (GSM mode worst case)	
11	FREG	QUENCY STABILITY V.S. VOLTAGE MEASUREMENT	
	11.1	Standard Applicable	
	11.2	Test Set-up:	
	11.3	Measurement Procedure	54
	11.4	Measurement Equipment Used:	
	11.5	Measurement Result : (GSM mode worst case)	

Unless otherwise stated the results shown in this test report refer only to the sample(s) tested and such sample(s) are retained for 90 days only. 除非另有說明,此報告結果僅對測試之樣品負責,同時此樣品僅保留90天。本報告未經本公司書面許可,不可部份複製。 This document is issued by the Company subject to its General Conditions of Service printed overleaf, available on request or accessible at <u>www.sgs.com/terms\_and\_conditions.htm</u> and, for electronic format documents, subject to Terms and Conditions for Electronic Documents at <u>www.sgs.com/terms\_edocument.htm</u>. Attention is drawn to the limitation of liability, indemnification and jurisdiction issues defined therein. Any holder of this document is advised that information contained hereon reflects the Company's findings at the time of its instructions, if any. The Company's sole responsibility is to its Client and this document does not exonerate parties to a transaction for exercising all their rights and obligations under the transaction documents. This document cannot be reproduced except in full, without prior written approval of the Company. Any unauthorized alteration, forgery or falsifi-cation of the content or appearance of this document is unlawful and offenders may be prosecuted to the fullest extent of the law. SCST alwant 114 UN 14 Wu Kung Road Wuku Indivital Zone Taipei County Taiwan (4 ± 196.5 ± 134.5 ± Content = 10, 134.5 ± 10, 134.5 ± 10, 10, 13

SGS Taiwan Ltd. No.134, Wu Kung Road, Wuku Industrial Zone, Taipei County, Taiwan /台北縣五股工業區五工路 134 號 f (886-2) 2298-0488 www.tw.sgs.com



#### **GENERAL INFORMATION** 1

# General:

Product Name:	GSM 850/1900 Terminal Device
Brand Name:	Foxlink
Model Name:	QM03YB3
Model difference:	N/A
Simple Hands-Free:	Model No.: MY-109#BM13, Supplier: Meeyon
LCM:	Model No.: TM020GDZ32, Supplier: TIANMA

# GSM:

1					
Cellular Phone Standards	GSM / GPRS 850, Class 12		824.2 MHz– 848.8 MHz	33 dBm	
Frequency Range:	GSM / GPRS 1900, Class 12		1850.2MHz – 1909.8MHz	30 dBm	
IMEI	012512009999	012512009999970			
Hardware Version	QM03S1-0B				
Software Version	QM03YB3.YB3.00.M01.01.01				
	3.7Vdc Li-Ion battery or 5Vdc from AC/DC adapter				
Power Supply	Battery:	Model: BL-91, Supplier: B&K			
	Adapter :	1. Model No.: IT-UL-D, Supplier: Power Solutions 2. Model: SPSH035429 DSC-3PFB-05 FUS 050070,Supplier: DVE			

## **Bluetooth:**

Frequency Range:	2402 – 2480MHz		
Bluetooth Version:	V2.1 + EDR (GFSK + $\pi/4$ DQPSK + 8DPSK)		
Channel number:	79 channels		
Transmit Power:	6.91 dBm (Peak)		
Modulation type:	Frequency Hopping Spread Spectrum		
Antenna Designation:	Print Antenna / antenna gain: -2.17dBi		
The EUT is compliance with Divetecth 2.1 with EDD			

The EUT is compliance with Bluetooth 2.1 with EDR

Unless otherwise stated the results shown in this test report refer only to the sample(s) tested and such sample(s) are retained for 90 days only. 除非另有說明,此報告結果僅對測試之樣品負責,同時此樣品僅保留90天。本報告未經本公司書面許可,不可部份複製。

台灣檢驗科技股份有限公司 t (886-2) 2299-3279

SGS Taiwan Ltd. No.134, Wu Kung Road, Wuku Industrial Zone, Taipei County, Taiwan /台北縣五股工業區五工路 134 號

f (886-2) 2298-0488 www.tw.sgs.com



Test mode	DC voltage (V)	DC current (mA)		
GSM 850	3.7Vdc	350		
DCS 1900	3.7Vdc	280		

The product sold in U.S use the GSM 850: 824.2~848.8MHz and GSM1900: 1850.2~1909.8MHz.

Unless otherwise stated the results shown in this test report refer only to the sample(s) tested and such sample(s) are retained for 90 days only. 除非另有說明,此報告結果僅對測試之樣品負責,同時此樣品僅保留90天。本報告未經本公司書面許可,不可部份複製。

解決另有說明,近報告結果僅對測試乙烯品質頁,同時近樣品僅保留90人。本報告未經本公司書面計可,不可部份複製。 This document is issued by the Company subject to its General Conditions of Service printed overleaf, available on request or accessible at <u>www.sqs.com/terms\_and\_conditions.htm</u> and, for electronic format documents, subject to Terms and Conditions for Electronic Documents at <u>www.sqs.com/terms\_e-document.htm</u>. Attention is drawn to the limitation of liability, indemnification and jurisdiction issues defined therein. Any holder of this document is advised that information contained hereon reflects the Company's findings at the time of its intervention only and within the limits of Client's instructions, if any. The Company's sole responsibility is to its Client and this document document documents or at an accion from exercising all their rights and obligations under the transaction documents. This document cannot be reproduced except in full, without prior written approval of the Company. Any unauthorized alteration, forgery or falsifi-cation of the content or appearance of this document is unlawful and offenders may be prosecuted to the fullest extent of the law.

SGS Taiwan Ltd. No.134, Wu Kung Road, Wuku Industrial Zone, Taipei County, Taiwan /台北縣五股工業區五工路 134 號 f (886-2) 2298-0488 www.tw.sgs.com



#### 1.1 **Related Submittal(s) / Grant (s)**

This submittal(s) (test report) is intended for FCC ID: QVZ-QM03YB3 filing to comply with Section Part 22 subpart H, Part 24 subpart E.

#### 1.2 **Test Methodology**

Both conducted and radiated testing were performed according to the procedures document on TIA/EIA 603C and FCC 47 CFR 2.1046, 2.1047, 2.1049, 2.1051, 2.1053, 2.1055, 2.1057.

#### 1.3 **Test Facility**

The measurement facilities used to collect the 3m Radiated Emission and AC power line conducted data are located on the address of SGS Taiwan Ltd. Electronics & Communication Laboratory No. 134, Wu Kung Rd., Wuku Industrial Zone, Taipei Country, Taiwan which are constructed and calibrated to meet the FCC requirements in documents ANSI C63.4: 2003. FCC Registration Number are: 990257 and 236194, Canada Registration Number: 4620A-4

The 10 m Open Area Test Sites located on the address of SGS Taiwan Ltd. Electronics & Communication Laboratory No. 29, Pau-Tou-Tsuo Valley Chia-Pau Tsuen, Linkou Hsiang, Taipei county, which is constructed and calibrated to meet the CISPR 22/EN 55022 requirements. SGS Site No. 1(3 &10 meters) and FCC Registration Number: 94644.

#### 1.4 **Special Accessories**

Not available for this EUT intended for grant.

#### 1.5 **Equipment Modifications**

Not available for this EUT intended for grant.

Unless otherwise stated the results shown in this test report refer only to the sample(s) tested and such sample(s) are retained for 90 days only

t (886-2) 2299-3279

除非另有說明,此報告結果僅對測試之樣品負責,同時此樣品僅保留90天。本報告未經本公司書面許可,不可部份複製

This document is issued by the Company subject to its General Conditions of Service printed overleaf, available on request or accessible at <u>www.sqs.com/terms\_and\_conditions.htm</u> and, for electronic format documents, subject to Terms and Conditions for Electronic Documents at <u>www.sqs.com/terms\_edocument.htm</u>. Attention is drawn to the limitation of liability, indemnification and jurisdiction issues defined therein. Any holder of this document is advised that information contained hereon reflects the Company's findings at the time of its intervention only and within the limits of Client's instructions, if any. The Company's sole responsibility is to its Client and this document does not exonerate parties to a transaction from exercising all their rights and obligations under the transaction documents. This document cannot be reproduced except in full, without prior written approval of the Company. Any unauthorized alteration, forgery or falsifi-cation of the content or appearance of this document is unlawful and offenders may be prosecuted to the fullest extent of the law.

SGS Taiwan Ltd.



Report No.: EH/2010/90002 Issue Date: Sep. 23, 2010 Page: 9 of 55

#### SYSTEM TEST CONFIGURATION 2

# 2.1. EUT Configuration

The EUT configuration for testing is installed on RF field strength measurement to meet the Commissions requirement and operating in a manner which intends to maximize its emission characteristics in a continuous normal application.

# 2.2. EUT Exercise

The EUT (Transmitter) was operated in the engineering mode to fix the Tx frequency which was for the purpose of the measurements.

# 2.3. Test Procedure

## 2.3.1 Conducted Measurement at Antenna Port:

According to measurement procured TIA/EIA 603C, the EUT is placed on a turn table which is 0.8 m above ground plane. A low loss of RF cable was used to connect the antenna port of EUT to measurement equipment.

## 2.3.2 Radiated Emissions (ERP/EIRP):

According to measurement procured TIA/EIA 603C and TIA/EIA IS-98 for Mobile stations. The EUT is placed on a turn table which is 0.8 m above ground plane. The turn table shall rotate 360 degrees to determine the position of maximum emission level. EUT is set 3m away from the receiving antenna which varied from 1m to 4m to find out the highest emission. And also, each emission was to be maximized by changing the polarization of receiving antenna both horizontal and vertical. In order to find out the max. emission, the relative positions of this hand-held transmitter (EUT) was rotated through three orthogonal axes according to the requirements.

A standard antenna was used to replace the EUT and connect to the SG. Adjust the SG output level to reach the max emission level which were measured above.

Unless otherwise stated the results shown in this test report refer only to the sample(s) tested and such sample(s) are retained for 90 days only

t (886-2) 2299-3279

除非另有說明,此報告結果僅對測試之樣品負責,同時此樣品僅保留90天。本報告未經本公司書面許可,不可部份複製。

This document is issued by the Company subject to its General Conditions of Service printed overleaf, available on request or accessible at <u>www.sgs.com/terms\_and\_conditions.htm</u> and, for electronic format documents, subject to Terms and Conditions for Electronic Documents at <u>www.sgs.com/terms\_e-document.htm</u>. Attention is drawn to the limitation of liability, indemnification and jurisdiction issues defined therein. Any holder of this document is advised that information contained hereon reflects the Company's findings at the time of its intervention only and within the limits of Client's instructions, if any. The Company's sole responsibility is to its Client and this document does not exonerate parties to a transaction from exercising all their rights and obligations under the transaction documents. This document cannot be reproduced except in full, without prior written approval of the Company. Any unauthorized alteration, forgery or falsifi-cation of the content or appearance of this document is unlawful and offenders may be prosecuted to the fullest extent of the law.

SGS Taiwan Ltd. No.134, Wu Kung Road, Wuku Industrial Zone, Taipei County, Taiwan / 台北縣五股工業區五工路 134 號 f (886-2) 2298-0488 www.tw.sgs.com



Report No.: EH/2010/90002 Issue Date: Sep. 23, 2010 Page: 10 of 55

# 2.4. Measurement Equipment Used:

Conducted Emission Test Site						
EQUIPMENT	MFR	MODEL	SERIAL	LAST	CAL DUE.	
TYPE		NUMBER	NUMBER	CAL.		
Spectrum Analyzer	Agilent	E4446A	MY43360126	04/19/2010	04/18/2012	
Spectrum Analyzer	Agilent	E4440A	US41160416	01/23/2010	01/22/2012	
Radio Communication Analyzer	R&S	CMU200	102189	05/13/2010	05/13/2012	
800 – 1000MHz Filter	Micro-Tronics	BRM13462	001	01/04/2009	01/03/2011	
1800 – 2000MHz Filter	Micro-Tronics	BRM13463	001	01/04/2009	01/03/2011	
Temperature Chamber	TERCHY	MHG-120LF	911009	04/14/2010	04/13/2012	
Temperature Chamber	GIANT FORCE	GTH-150-40- CP-AR	MAA0512-018	02/05/2010	02/04/2012	
DC Block	Agilent	BLK-18	155452	07/05/2010	07/04/2011	
Attenuator	Mini-Circuit	BW-S20W5	N/A	07/05/2010	07/04/2011	
Attenuator	Mini-Circuit	BW-S10W5	N/A	07/05/2010	07/04/2011	
Attenuator	Mini-Circuit	BW-S6W5	N/A	07/05/2010	07/04/2011	
Splitter	Agilent	11636B	N/A	07/05/2010	07/04/2011	
DC Power Supply	HP	6038A	2929A-07548	06/27/2009	06/26/2011	
DC Power Supply	Topward	3303D	981327	10/26/2008	10/25/2010	

Unless otherwise stated the results shown in this test report refer only to the sample(s) tested and such sample(s) are retained for 90 days only. 除非另有說明,此報告結果僅對測試之樣品負責,同時此樣品僅保留90天。本報告未經本公司書面許可,不可部份複製。

t (886-2) 2299-3279

解決另有說明,近報告結果僅對測試乙烯品質頁,同時近樣品僅保留90人。本報告未經本公司書面計可,不可部份複製。 This document is issued by the Company subject to its General Conditions of Service printed overleaf, available on request or accessible at <u>www.sqs.com/terms\_and\_conditions.htm</u> and, for electronic format documents, subject to Terms and Conditions for Electronic Documents at <u>www.sqs.com/terms\_e-document.htm</u>. Attention is drawn to the limitation of liability, indemnification and jurisdiction issues defined therein. Any holder of this document is advised that information contained hereon reflects the Company's findings at the time of its intervention only and within the limits of Client's instructions, if any. The Company's sole responsibility is to its Client and this document document documents or at an accion from exercising all their rights and obligations under the transaction documents. This document cannot be reproduced except in full, without prior written approval of the Company. Any unauthorized alteration, forgery or falsifi-cation of the content or appearance of this document is unlawful and offenders may be prosecuted to the fullest extent of the law.



Report No.: EH/2010/90002 Issue Date: Sep. 23, 2010 Page: 11 of 55

ERP, E	ERP, EIRP MEASUREMENT EQUIPMENT List 966 Chamber						
EQUIPMENT	MFR	MODEL	SERIAL	LAST	CAL DUE.		
ТҮРЕ		NUMBER	NUMBER	CAL.			
Spectrum Analyzer	R&S	FSP 40	100034	02/12/2010	02/11/2011		
Bilog Antenna	SCHWAZBECK	VULB9160	9160-3136	11/19/2009	11/18/2010		
Dipole Antenna	SCHWAZBECK	VHAP	908/909	07/10/2010	07/09/2012		
Dipole Antenna	SCHWAZBECK	UHAP	891/892	07/10/2010	07/09/2012		
Hor.n antenna	SCHWAZBECK	BBHA 9120D	309	05/09/2010	05/10/2012		
Horn antenna	SCHWAZBECK	BBHA 9120D	9120D-673	05/09/2010	05/08/2012		
Signal Generator	R&S	SMR40	100210	01/22/2010	01/21/2012		
Signal Generator	Agilent	E4438C	MY45093613	05/22/2010	05/21/2011		
Pre-Amplifier	Agilent	8447D	1937A02834	11/28/2009	11/27/2010		
Pre-Amplifier	Agilent	8449B	3008A01973	01/04/2010	01/03/2011		
Attenuator	Mini-Circuit	BW-S20W5	001	07/05/2010	07/04/2011		
Attenuator	Mini-Circuit	BW-S10W5	001	07/05/2010	07/04/2011		
Attenuator	Mini-Circuit	BW-S6W5	001	07/05/2010	07/04/2011		
Radio Communication Analyzer	R&S	CMU200	102189	05/13/2010	05/13/2012		
Turn Table	HD	DT420	N/A	N.C.R	N.C.R		
Antenna Tower	HD	MA240-N	240/657	N.C.R	N.C.R		
Controller	HD	HD100	N/A	N.C.R	N.C.R		
Low Loss Cable	HUBER+SUHNER	SUCOFLEX 104PEA-10M	10m	01/04/2010	01/03/2011		
Low Loss Cable	HUBER+SUHNER	SUCOFLEX 104PEA-3M	3m	01/04/2010	01/03/2011		
3m Site	SGS	966 chamber	N/A	11/08/2009	11/07/2010		

Unless otherwise stated the results shown in this test report refer only to the sample(s) tested and such sample(s) are retained for 90 days only. 除非另有說明,此報告結果僅對測試之樣品負責,同時此樣品僅保留90天。本報告未經本公司書面許可,不可部份複製。

t (886-2) 2299-3279

除計列有說明,此報告結果僅對測試之樣品負責,同時比樣品僅保留90大。今本報告未經本公司書面計可,个可部份複聚。 This document is issued by the Company subject to its General Conditions of Service printed overleaf, available on request or accessible at <u>www.sgs.com/terms\_and\_conditions.htm</u> and, for electronic format documents, subject to Terms and Conditions for Electronic Documents at <u>www.sgs.com/terms\_e-document.htm</u>. Attention is drawn to the limitation of liability, indemnification and jurisdiction issues defined therein. Any holder of this document is advised that information contained hereon reflects the Company's findings at the time of its intervention only and within the limits of Client's instructions, if any. The Company's sole responsibility is to its Client and this document does not exonerate parties to a transaction form exercising all their rights and obligations under the transaction documents. This document cannot be reproduced except in full, without prior written approval of the Company. Any unauthorized alteration, forgery or falsifi-cation of the content or appearance of this document is unlawful and offenders may be prosecuted to the fullest extent of the law.

台灣檢驗科技股份有限公司

SGS Taiwan Ltd. No.134, Wu Kung Road, Wuku Industrial Zone, Taipei County, Taiwan /台北縣五股工業區五工路 134 號

f (886-2) 2298-0488 www.tw.sgs.com




# 2.5. Configuration of Tested System

# Fig. 2-1 Configuration of Tested System (Fixed Channel)



# Fig. 2-2 Configuration of Tested System (Remote Side)



# **Table 2-1 Equipment Used in Tested System**

Item	Equipment	Mfr/Brand	Model/Type No.	FCC ID	Series No.
1.	Radio Communication Analyzer	R&S	CMU200	N/A	102189

Unless otherwise stated the results shown in this test report refer only to the sample(s) tested and such sample(s) are retained for 90 days only. 除非另有說明,此報告結果僅對測試之樣品負責,同時此樣品僅保留90天。本報告未經本公司書面許可,不可部份複製。

t (886-2) 2299-3279

台灣檢驗科技股份有限公司

SGS Taiwan Ltd. No.134, Wu Kung Road, Wuku Industrial Zone, Taipei County, Taiwan /台北縣五股工業區五工路 134 號 f (886-2) 2298-0488

www.tw.sgs.com



#### 3 SUMMARY OF TEST RESULTS

FCC Rules	Description Of Test	Result	
§2.1046(a)			
§22.913(a)(2)	RF Conducted Power Output	Compliant	
§24.232(c)			
§2.1046(a)			
§22.913(a)(2)	ERP/EIRP measurement	Compliant	
§24.232(c)			
§2.1049(h)	99% Occupied Bandwidth	Compliant	
§2.1051	Out of Double Training of Antonio Ton		
§22.917(a)	Out of Band Emissions at Antenna Ter- minals	Compliant	
§24.238(a)	initials		
§2.1053	Field Store 4 + f Store De disting		
§22.917(a)	Field Strength of Spurious Radiation (TX)	Compliant	
§24.238(a)	(1A)		
§2.1055(a)(1)			
§22.355	Frequency Stability vs. Temperature	Compliant	
§24.235			
§2.1055(d)(2)			
§22.355	Frequency Stability vs. Voltage	Compliant	
§24.235-			

Unless otherwise stated the results shown in this test report refer only to the sample(s) tested and such sample(s) are retained for 90 days only. 除非另有說明,此報告結果僅對測試之樣品負責,同時此樣品僅保留90天。本報告未經本公司書面許可,不可部份複製。

解決另有說明,近報告結果僅對測試乙烯品質頁,同時近樣品僅保留90人。本報告未經本公司書面計可,不可部份複製。 This document is issued by the Company subject to its General Conditions of Service printed overleaf, available on request or accessible at <u>www.sqs.com/terms\_and\_conditions.htm</u> and, for electronic format documents, subject to Terms and Conditions for Electronic Documents at <u>www.sqs.com/terms\_e-document.htm</u>. Attention is drawn to the limitation of liability, indemnification and jurisdiction issues defined therein. Any holder of this document is advised that information contained hereon reflects the Company's findings at the time of its intervention only and within the limits of Client's instructions, if any. The Company's sole responsibility is to its Client and this document document documents or at an accion from exercising all their rights and obligations under the transaction documents. This document cannot be reproduced except in full, without prior written approval of the Company. Any unauthorized alteration, forgery or falsifi-cation of the content or appearance of this document is unlawful and offenders may be prosecuted to the fullest extent of the law.



#### **DESCRIPTION OF TEST MODES** 4

The EUT has been tested under operating condition.

EUT staying in continuous transmitting mode. Channel Low, Mid and High for each type band with rated data rate were chosen for full testing.

The field strength of spurious radiation emission was measured as EUT stand-up position (E1 mode) and lie down position (E1, E2 mode) for GSM/GPRS with power adaptors. The worst-case of H position for GSM 850 band, E2 position for GSM 1900 were reported.

All tests were carried out for worst adapter model name: IT-UL-D

Max ERP/EIRP measurement result:

	dBm	dB	W
GSM 850 Band	30.97	ERP	1.250
GSM 1900 Band	26.05	EIRP	0.403

Unless otherwise stated the results shown in this test report refer only to the sample(s) tested and such sample(s) are retained for 90 days only. 除非另有說明,此報告結果僅對測試之樣品負責,同時此樣品僅保留90天。本報告未經本公司書面許可,不可部份複製。

t (886-2) 2299-3279

This document is issued by the Company subject to its General Conditions of Service printed overleaf, available on request or accessible at <u>www.sqs.com/terms\_and\_conditions.htm</u> and, for electronic format documents, subject to Terms and Conditions for Electronic Documents at <u>www.sqs.com/terms\_edocument.htm</u>. Attention is drawn to the limitation of liability, indemnification and jurisdiction issues defined therein. Any holder of this document is advised that information contained hereon reflects the Company's findings at the time of its intervention only and within the limits of Client's instructions, if any. The Company's sole responsibility is to its Client and this document does not exonerate parties to a transaction from exercising all their rights and obligations under the transaction documents. This document cannot be reproduced except in full, without prior written approval of the Company. Any unauthorized alteration, forgery or falsifi-cation of the content or appearance of this document is unlawful and offenders may be prosecuted to the fullest extent of the law.

SGS Taiwan Ltd. No.134, Wu Kung Road, Wuku Industrial Zone, Taipei County, Taiwan /台北縣五股工業區五工路 134 號 f (886-2) 2298-0488 www.tw.sgs.com



#### **RF POWER OUTPUT MEASUREMENT** 5

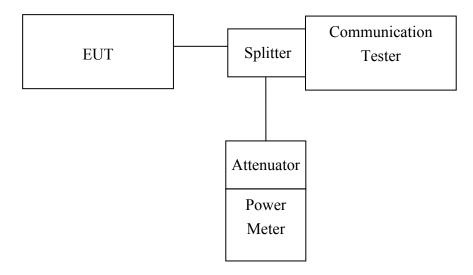
#### 5.1 **Standard Applicable**

According to FCC §2.1046.

FCC 22.913(a) Mobile station are limited to 7W.

FCC 24.232(c) Peak Power Measurement.

#### 5.2 **Test Set-up:**



Note: Measurement setup for testing on Antenna connector

#### 5.3 **Measurement Procedure**

The transmitter output was connected to a calibrated attenuator, the other end of which was connected to a power meter. Transmitter output was read off the power meter in dBm. The power output at the transmitter antenna port was determined by adding the value of the attenuator to the power meter reading.

#### 5.4 **Measurement Equipment Used:**

Refer to section 2.4 in this report

Unless otherwise stated the results shown in this test report refer only to the sample(s) tested and such sample(s) are retained for 90 days only.

t (886-2) 2299-3279

除非另有說明,此報告結果僅對測試之樣品負責,同時此樣品僅保留90天。本報告未經本公司書面許可,不可部份複製

This document is issued by the Company subject to its General Conditions of Service printed overleaf, available on request or accessible at <u>www.sgs.com/terms\_and\_conditions.htm</u> and, for electronic format documents, subject to Terms and Conditions for Electronic Documents at <u>www.sgs.com/terms\_e-document.htm</u>. Attention is drawn to the limitation of liability, indemnification and jurisdiction issues defined therein. Any holder of this document is advised that information contained hereon reflects the Company's findings at the time of its intervention only and within the limits of Client's instructions, if any. The Company's sole responsibility is to its Client and this document does not exonerate parties to a transaction from exercising all their rights and obligations under the transaction documents. This document cannot be reproduced except in full, without prior written approval of the Company. Any unauthorized alteration, forgery or falsifi-cation of the content or appearance of this document is unlawful and offenders may be prosecuted to the fullest extent of the law.

SGS Taiwan Ltd.



Report No.: EH/2010/90002 Issue Date: Sep. 23, 2010 Page: 16 of 55

#### 5.5 **Measurement Result:**

# 5.5.1 RF Conducted Output Power 5.5.1.1.: GSM (GMSK)

**Result:** 

EUT Mode	Frequency (MHz)	СН	Peak Power	Avg. Power
	(11112)		(dBm)	(dBm)
	824.2	128	32.70	32.50
GSM 850	836.6	190	32.60	32.50
	848.8	251	32.80	32.60

EUT Mode	Frequency (MHz)	СН	Peak Power (dBm)	Avg. Power (dBm)
	1850.2	512	29.40	29.30
GSM 1900	1880.0	661	29.40	29.20
	1909.8	810	29.30	29.20

EUT Mode	Frequency	СН	Peak Power (1DN 1UP)	Avg. Power (1DN 1UP)	Peak Power (1DN 2UP)	Avg. Power (1DN 2UP)	Peak Power (1DN 3UP)	Avg. Power (1DN 3UP)	Peak Power (1DN 4UP)	Avg. Power (1DN 4UP)
	(MHz)		(dBm)							
GPRS 850 (Class 12)	824.2	128	32.70	32.50	31.70	31.60	30.10	30.00	29.30	29.10
	836.6	190	32.60	32.50	31.70	31.60	30.10	29.90	29.30	29.10
	848.8	251	32.80	32.60	31.90	31.80	30.20	30.10	29.40	29.30

EUT Mode	Frequency (MHz)	СН	Peak Power (1DN 1UP) (dBm)	Avg. Power (1DN 1UP) (dBm)	Peak Power (1DN 2UP) (dBm)	Avg. Power (1DN 2UP) (dBm)	Peak Power (1DN 3UP) (dBm)	Avg. Power (1DN 3UP) (dBm)	Peak Power (1DN 4UP) (dBm)	Avg. Power (1DN 4UP) (dBm)
GPRS 1900	1850.2	512	29.50	29.30	28.60	28.40	27.00	26.80	26.00	25.90
	1880.0	661	29.40	29.30	28.50	28.40	26.90	26.70	26.00	25.90
(Class 12)	1909.8	810	29.40	29.20	28.50	28.30	26.80	26.70	26.00	25.80

Unless otherwise stated the results shown in this test report refer only to the sample(s) tested and such sample(s) are retained for 90 days only. 除非另有說明,此報告結果僅對測試之樣品負責,同時此樣品僅保留90天。本報告未經本公司書面許可,不可部份複製。

台灣檢驗科技股份有限公司 t (886-2) 2299-3279

SGS Taiwan Ltd. No.134, Wu Kung Road, Wuku Industrial Zone, Taipei County, Taiwan /台北縣五股工業區五工路 134 號

f (886-2) 2298-0488 www.tw.sgs.com



Report No.: EH/2010/90002 Issue Date: Sep. 23, 2010 Page: 17 of 55

PCL	0	1	2	3	4	5	6	7	8
Output power (dBm)	29.4	27.7	26	24.1	22.1	20.1	18.2	16.2	14.2
PCL	9	10	11	12	13	14	15	16	17
Output power (dBm)	12.3	10.3	8.6	6.5	4.7	2.7	0.7		

### **Maximum Power Reduction: PCS1900 band**

Note: The EUT output power was controlled by simulator. Set Communication Tester CMU200 PCL as above, and get the mobile phone output power reading.

Unless otherwise stated the results shown in this test report refer only to the sample(s) tested and such sample(s) are retained for 90 days only. 除非另有說明,此報告結果僅對測試之樣品負責,同時此樣品僅保留90天。本報告未經本公司書面許可,不可部份複製。



#### **ERP, EIRP MEASUREMENT** 6

#### 6.1 **Standard Applicable**

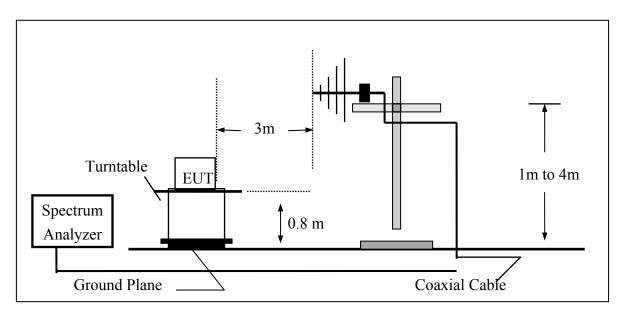
According to FCC §2.1046

FCC 22.913(a) Mobile station are limited to 7W ERP.

FCC 24.232(c) Mobile station are limited to 2W EIRP.

#### 6.2 **Test SET-UP (Block Diagram of Configuration)**

(A) Radiated Emission Test Set-Up, Frequency Below 1000MHz



Unless otherwise stated the results shown in this test report refer only to the sample(s) tested and such sample(s) are retained for 90 days only.

t (886-2) 2299-3279

除非另有說明,此報告結果僅對測試之樣品負責,同時此樣品僅保留90天。本報告未經本公司書面許可,不可部份複製

This document is issued by the Company subject to its General Conditions of Service printed overleaf, available on request or accessible at <u>www.sqs.com/terms\_and\_conditions.htm</u> and, for electronic format documents, subject to Terms and Conditions for Electronic Documents at <u>www.sqs.com/terms\_edocument.htm</u>. Attention is drawn to the limitation of liability, indemnification and jurisdiction issues defined therein. Any holder of this document is advised that information contained hereon reflects the Company's findings at the time of its intervention only and within the limits of Client's instructions, if any. The Company's sole responsibility is to its Client and this document does not exonerate parties to a transaction from exercising all their rights and obligations under the transaction documents. This document cannot be reproduced except in full, without prior written approval of the Company. Any unauthorized alteration, forgery or falsifi-cation of the content or appearance of this document is unlawful and offenders may be prosecuted to the fullest extent of the law.

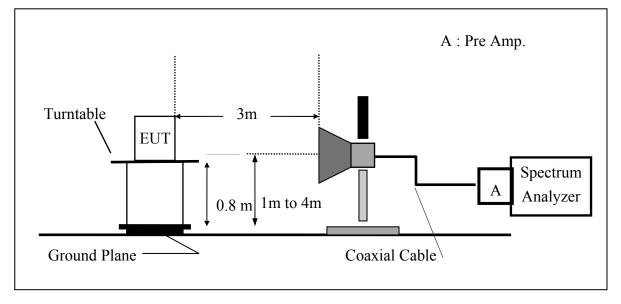
台灣檢驗科技股份有限公司

SGS Taiwan Ltd.

No.134, Wu Kung Road, Wuku Industrial Zone, Taipei County, Taiwan /台北縣五股工業區五工路 134 號 f (886-2) 2298-0488 www.tw.sgs.com

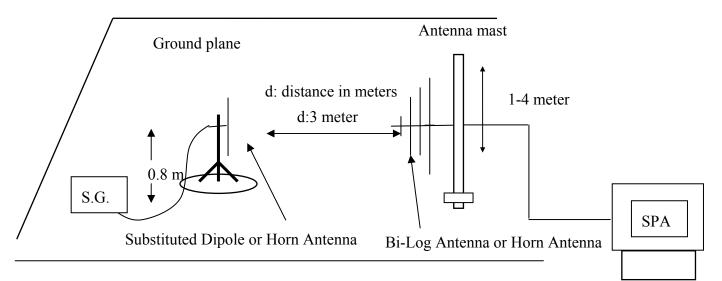


Report No.: EH/2010/90002 Issue Date: Sep. 23, 2010 Page: 19 of 55



# (B) Radiated Emission Test Set-UP Frequency Over 1 GHz

#### Substituted Method Test Set-UP (C)



t (886-2) 2299-3279

This document is issued by the Company subject to its General Conditions of Service printed overleaf, available on request or accessible at <u>www.sgs.com/terms\_and\_conditions.htm</u> and, for electronic format documents, subject to Terms and Conditions for Electronic Documents at <u>www.sgs.com/terms\_edocument.htm</u>. Attention is drawn to the limitation of liability, indemnification and jurisdiction issues defined therein. Any holder of this document is advised that information contained hereon reflects the Company's findings at the time of its intervention only and within the limits of Client's instructions, if any. The Company's sole responsibility is to its Client and this document does not exonerate parties to a transaction from exercising all their rights and elimits of client's instructions, if any. The company's sole responsibility is to its Client and this document does not exonerate parties to a transaction from exercising all their rights and elimits in the limit and examples the company document is document in the limit and the company document in the company document is document in the limit of company document is advised that information contained hereon reflects the Company's sole responsibility is to the company document in the company document is document in the limit and the company document is document in the company document in the company document is document in the limit and the company document is document in the limit and the company document is document in the company document in the company document is document in the document in the company document is document in the document in the limit and the company document in the company document is document in the limit and the company document is document in the limit and the company document is document in the limit and the company document is document in the limit and the company document is document is document in the limit and the co obligations under the transaction documents. This document cannot be reproduced except in full, without prior written approval of the Company. Any unauthorized alteration, forgery or falsifi-cation of the content or appearance of this document is unlawful and offenders may be prosecuted to the fullest extent of the law.

台灣檢驗科技股份有限公司

SGS Taiwan Ltd.

No.134, Wu Kung Road, Wuku Industrial Zone, Taipei County, Taiwan /台北縣五股工業區五工路 134 號 f (886-2) 2298-0488 www.tw.sgs.com

Unless otherwise stated the results shown in this test report refer only to the sample(s) tested and such sample(s) are retained for 90 days only. 除非另有說明,此報告結果僅對測試之樣品負責,同時此樣品僅保留90天。本報告未經本公司書面許可,不可部份複製。



Report No.: EH/2010/90002 Issue Date: Sep. 23, 2010 Page: 20 of 55

#### 6.3 **Measurement Procedure**

The EUT was placed on a non-conductive turntable using a non-conductive support. The radiated emission at the fundamental frequency was measured at 3 m with a test antenna and EMI spectrum analyzer.

During the measurement, the EUT was communication with the station. The highest emission was recorded with the rotation of the turntable and the lowering of the test antenna from 4m to 1m. The reading was recorded and the field strength (E in dBuV/m) was calculated.

ERP in frequency band 824-850 MHz were measured using a substitution method. The EUT was replaced by dipole antenna connected, the S.G. output was recorded and ERP was calculated as follows:

EIRP in frequency band 1710-1755MHz and 1850-1910MHz were measured using a substitution method. The EUT was replaced by a horn antenna connected, the S.G. output was recorded and EIRP was calculated as follows:

ERP = S.G. output (dBm) + Antenna Gain (dBd) – Cable Loss (dB)

EIRP = S.G. output (dBm) + Antenna Gain (dBi) – Cable Loss (dB)

#### 6.4 **Measurement Equipment Used:**

Refer to section 2.4 in this report

Unless otherwise stated the results shown in this test report refer only to the sample(s) tested and such sample(s) are retained for 90 days only

t (886-2) 2299-3279

除非另有說明,此報告結果僅對測試之樣品負責,同時此樣品僅保留90天。本報告未經本公司書面許可,不可部份複製

This document is issued by the Company subject to its General Conditions of Service printed overleaf, available on request or accessible at <u>www.sqs.com/terms\_and\_conditions.htm</u> and, for electronic format documents, subject to Terms and Conditions for Electronic Documents at <u>www.sqs.com/terms\_edocument.htm</u>. Attention is drawn to the limitation of liability, indemnification and jurisdiction issues defined therein. Any holder of this document is advised that information contained hereon reflects the Company's findings at the time of its intervention only and within the limits of Client's instructions, if any. The Company's sole responsibility is to its Client and this document does not exonerate parties to a transaction from exercising all their rights and obligations under the transaction documents. This document cannot be reproduced except in full, without prior written approval of the Company. Any unauthorized alteration, forgery or falsifi-cation of the content or appearance of this document is unlawful and offenders may be prosecuted to the fullest extent of the law.



Report No.: EH/2010/90002 Issue Date: Sep. 23, 2010 Page: 21 of 55

#### 6.5 **Measurement Result**

EUT Mode	Frequency (MHz)	СН	EUT Pol.	Antenna Pol.	SPA Reading (dBuV)	S.G. Output (dBm)	Antenna Gain (dBi)	Cable Loss (dB)	ERP (dBm)	Limit (dBm)
			Н	V	127.94	41.55	-7.87	3.62	30.05	38.45
			11	Н	126.57	40.30	-7.87	3.62	28.80	38.45
	824.20	128	E1	V	126.26	39.87	-7.87	3.62	28.37	38.45
	024.20	120		Н	128.61	42.34	-7.87	3.62	30.84	38.45
			E2	V	126.77	40.38	-7.87	3.62	28.88	38.45
			Ľź	Н	128.74	42.47	-7.87	3.62	30.97	38.45
	836.60		Н	V	127.99	41.74	-7.88	3.65	30.21	38.45
				Н	126.74	40.51	-7.88	3.65	28.98	38.45
GSM 850		190	E1	V	125.59	39.34	-7.88	3.65	27.81	38.45
05101 050				Н	128.55	42.32	-7.88	3.65	30.79	38.45
			E2	V	126.46	40.21	-7.88	3.65	28.68	38.45
				Н	128.62	42.39	-7.88	3.65	30.86	38.45
			Н	V	128.13	42.01	-7.88	3.68	30.45	38.45
			11	Н	126.71	40.52	-7.88	3.68	28.96	38.45
	848.80	251	E1	V	124.67	38.55	-7.88	3.68	26.99	38.45
	848.80	251		Н	128.54	42.35	-7.88	3.68	30.79	38.45
			E2	V	125.82	39.70	-7.88	3.68	28.14	38.45
				Н	128.53	42.34	-7.88	3.68	30.78	38.45

## Remark :

(1) The RBW, VBW of SPA for frequency

RBW=300 KHz, VBW=1MHz,

Unless otherwise stated the results shown in this test report refer only to the sample(s) tested and such sample(s) are retained for 90 days only. 除非另有說明,此報告結果僅對測試之樣品負責,同時此樣品僅保留90天。本報告未經本公司書面許可,不可部份複製。

解決另有說明,近報告結果僅對測試乙烯品質頁,同時近樣品僅保留90人。本報告未經本公司書面計可,不可部份複製。 This document is issued by the Company subject to its General Conditions of Service printed overleaf, available on request or accessible at <u>www.sqs.com/terms\_and\_conditions.htm</u> and, for electronic format documents, subject to Terms and Conditions for Electronic Documents at <u>www.sqs.com/terms\_e-document.htm</u>. Attention is drawn to the limitation of liability, indemnification and jurisdiction issues defined therein. Any holder of this document is advised that information contained hereon reflects the Company's findings at the time of its intervention only and within the limits of Client's instructions, if any. The Company's sole responsibility is to its Client and this document document documents or at an accion from exercising all their rights and obligations under the transaction documents. This document cannot be reproduced except in full, without prior written approval of the Company. Any unauthorized alteration, forgery or falsifi-cation of the content or appearance of this document is unlawful and offenders may be prosecuted to the fullest extent of the law.

SGS Taiwan Ltd. No.134, Wu Kung Road, Wuku Industrial Zone, Taipei County, Taiwan /台北縣五股工業區五工路 134 號 f (886-2) 2298-0488 www.tw.sgs.com



Report No.: EH/2010/90002 Issue Date: Sep. 23, 2010 Page: 22 of 55

EUT Mode	Frequency (MHz)	СН	EUT Pol.	Antenna Pol.	SPA Reading (dBuV)	S.G. Output (dBm)	Antenna Gain (dBi)	Cable Loss (dB)	EIRP (dBm)	Limit (dBm)
			Н	V	125.02	20.63	9.90	5.56	24.97	33.00
				Н	124.33	20.15	9.90	5.56	24.49	33.00
	1850.20	512	E1	V	124.98	20.59	9.90	5.56	24.93	33.00
	1050.20	512	LI	Н	125.20	21.02	9.90	5.56	25.36	33.00
			E2	V	124.91	20.52	9.90	5.56	24.86	33.00
			152	Н	125.93	21.75	9.90	5.84	25.81	33.00
	1880.00	I	Н	V	124.52	20.16	9.99	5.61	24.54	33.00
				Н	124.17	20.03	9.99	5.61	24.40	33.00
PCS 1900		661	E1	V	124.91	20.55	9.99	5.61	24.93	33.00
1031900	1880.00			Н	125.48	21.34	9.99	5.61	25.71	33.00
			E2	V	124.82	20.46	9.99	5.61	24.84	33.00
				Н	125.82	21.68	9.99	5.61	26.05	33.00
			Н	V	123.29	18.96	10.08	5.66	23.38	33.00
			11	Н	123.51	19.40	10.08	5.66	23.82	33.00
	1909.80	810	E1	V	124.35	20.02	10.08	5.66	24.44	33.00
	1909.80	810	EI	Н	125.30	21.19	10.08	5.66	25.61	33.00
			E2	V	124.34	20.01	10.08	5.66	24.43	33.00
				Н	124.81	20.70	10.08	5.66	25.12	33.00

# Remark :

(1) The RBW, VBW of SPA for frequency

RBW=300 KHz, VBW=1MHz,

Unless otherwise stated the results shown in this test report refer only to the sample(s) tested and such sample(s) are retained for 90 days only. 除非另有說明,此報告結果僅對測試之樣品負責,同時此樣品僅保留90天。本報告未經本公司書面許可,不可部份複製。

(新子方行款例) 「山根古福木(電子)(朝政に)株(町県見)「同時山(株町県本田文人) (本井根) 「本地本学立(可音)(国)「可一(「可言))」(教育) This document is issued by the Company subject to its General Conditions of Service printed overleaf, available on request or accessible at <u>www.sgs.com/terms\_and\_conditions.htm</u> and, for electronic format documents, subject to Terms and Conditions for Electronic Documents at <u>www.sgs.com/terms\_e-document.htm</u>. Attention is drawn to the limitation of liability, indemnification and jurisdiction issues defined therein. Any holder of this document is advised that information contained hereon reflects the Company's findings at the time of its intervention only and within the limits of Client's instructions, if any. The Company's sole responsibility is to its Client and this document does not exonerate parties to a transaction for exercising all their rights and obligations under the transaction documents. This document cannot be reproduced except in full, without prior written approval of the Company. Any unauthorized alteration, forgery or falsifi-cation of the content or appearance of this document is unlawful and offenders may be prosecuted to the fullest extent of the law.

SGS Taiwan Ltd. No.134, Wu Kung Road, Wuku Industrial Zone, Taipei County, Taiwan /台北縣五股工業區五工路 134 號 f (886-2) 2298-0488

www.tw.sgs.com Member of SGS Group

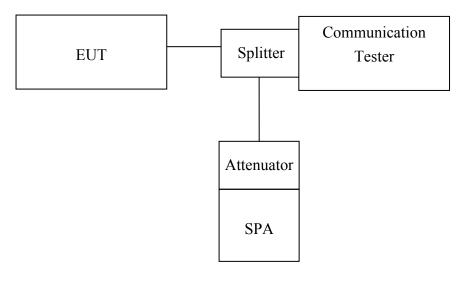


#### 7 **99% OCCUPIED BANDWIDTH MEASUREMENT**

7.1 **Standard Applicable** 

According to FCC§2.1049(h).

#### 7.2 **Test Set-up:**



Note: Measurement setup for testing on Antenna connector

#### 7.3 **Measurement Procedure**

The EUT's output RF connector was connected with a short cable to the spectrum analyzer, RBW (10/30KHz) was set to about 1% of emission BW, VBW= 3 times RBW(30/100KHz), -26dBc display line was placed on the screen (or 99% bandwidth), the occupied bandwidth is the delta frequency between the two points where the display line intersects the signal trace.

#### 7.4 **Measurement Equipment Used:**

Refer to section 2.4 in this report

Unless otherwise stated the results shown in this test report refer only to the sample(s) tested and such sample(s) are retained for 90 days only.

t (886-2) 2299-3279

除非另有說明,此報告結果僅對測試之樣品負責,同時此樣品僅保留90天。本報告未經本公司書面許可,不可部份複製

This document is issued by the Company subject to its General Conditions of Service printed overleaf, available on request or accessible at <u>www.sgs.com/terms\_and\_conditions.htm</u> and, for electronic format documents, subject to Terms and Conditions for Electronic Documents at <u>www.sgs.com/terms\_e-document.htm</u>. Attention is drawn to the limitation of liability, indemnification and jurisdiction issues defined therein. Any holder of this document is advised that information contained hereon reflects the Company's findings at the time of its intervention only and within the limits of Client's instructions, if any. The Company's sole responsibility is to its Client and this document does not exonerate parties to a transaction from exercising all their rights and obligations under the transaction documents. This document cannot be reproduced except in full, without prior written approval of the Company. Any unauthorized alteration, forgery or falsifi-cation of the content or appearance of this document is unlawful and offenders may be prosecuted to the fullest extent of the law.

SGS Taiwan Ltd.



Report No.: EH/2010/90002 Issue Date: Sep. 23, 2010 Page: 24 of 55

#### 7.5 **Measurement Result:**

EUT Mode	Frequency (MHz)	СН	99% Bandwidth (MHz)
	824.20	128	0.2474
GSM 850	836.60	190	0.2474
	848.80	251	0.2478

EUT Mode	Frequency (MHz)	СН	99% Bandwidth (MHz)
	1850.20	512	0.2463
PCS 1900	1880.00	661	0.2466
	1909.80	810	0.2468

t (886-2) 2299-3279

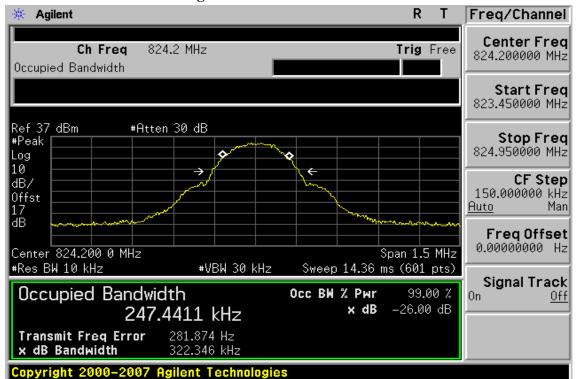
Unless otherwise stated the results shown in this test report refer only to the sample(s) tested and such sample(s) are retained for 90 days only. 除非另有說明,此報告結果僅對測試之樣品負責,同時此樣品僅保留90天。本報告未經本公司書面許可,不可部份複製。 This document is issued by the Company subject to its General Conditions of Service printed overleaf, available on request or accessible at <u>www.sgs.com/terms\_and\_conditions.htm</u> and, for electronic format documents, subject to Terms and Conditions for Electronic Documents at <u>www.sgs.com/terms\_edocument.htm</u>. Attention is drawn to the limitation of liability, indemnification and jurisdiction issues defined therein. Any holder of this document is advised that information contained hereon reflects the Company's findings at the time of its instructions, if any. The Company's sole responsibility is to its Client and this document does not exonerate parties to a transaction for exercising all their rights and obligations under the transaction documents. This document cannot be reproduced except in full, without prior written approval of the Company. Any unauthorized alteration, forgery or falsifi-cation of the content or appearance of this document is unlawful and offenders may be prosecuted to the fullest extent of the law. SCST alwant 114 UN 14 Wu Kung Road Wuku Indivital Zone Taipei County Taiwan (4 ± 196.5 ± 134.5 ± Content = 10, 134.5 ± 10, 134.5 ± 10, 10, 13

SGS Taiwan Ltd. No.134, Wu Kung Road, Wuku Industrial Zone, Taipei County, Taiwan /台北縣五股工業區五工路 134 號 f (886-2) 2298-0488 www.tw.sgs.com

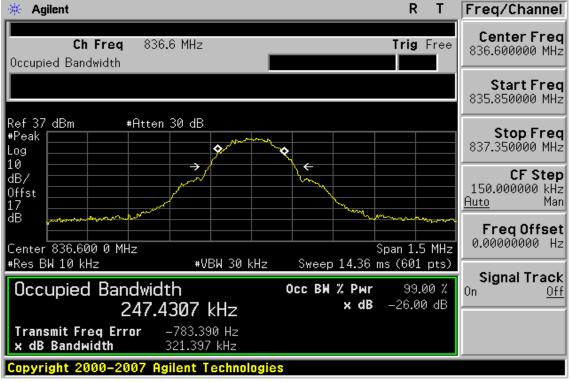


Report No.: EH/2010/90002 Issue Date: Sep. 23, 2010 Page: 25 of 55

Figure 7-1: GSM Channel Low



### Figure 7-2 GSM Channel Mid



Unless otherwise stated the results shown in this test report refer only to the sample(s) tested and such sample(s) are retained for 90 days only.

t (886-2) 2299-3279

除非另有說明,此報告結果僅對測試之樣品負責,同時此樣品僅保留90天。本報告未經本公司書面許可,不可部份複製。

This document is issued by the Company subject to its General Conditions of Service printed overleaf, available on request or accessible at <u>www.sgs.com/terms\_and\_conditions.htm</u> and, for electronic format documents, subject to Terms and Conditions for Electronic Documents at <u>www.sgs.com/terms\_e-document.htm</u>. Attention is drawn to the limitation of liability, indemnification and jurisdiction issues defined therein. Any holder of this document is advised that information contained hereon reflects the Company's findings at the time of its intervention only and within the limits of Client's instructions, if any. The Company's sole responsibility is to its Client and this document does not exonerate parties to a transaction form exercising all their rights and obligations under the transaction documents. This document cannot be reproduced except in full, without prior written approval of the Company. Any unauthorized alteration, forgery or falsification of the content or appearance of this document is unlawful and offenders may be prosecuted to the fullest extent of the law.

台灣檢驗科技股份有限公司

SGS Taiwan Ltd. No.134, Wu Kung Road, Wuku Industrial Zone, Taipei County, Taiwan /台北縣五股工業區五工路 134 號

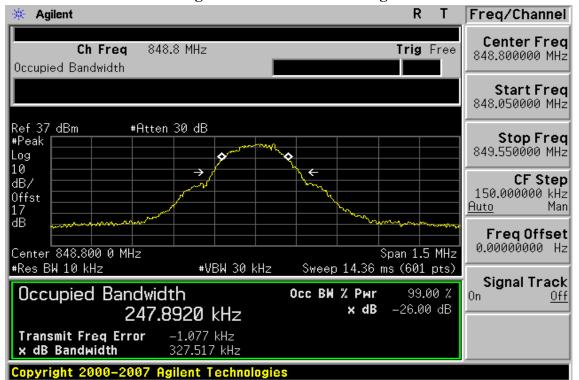
f (886-2) 2298-0488

www.tw.sgs.com Member of SGS Group

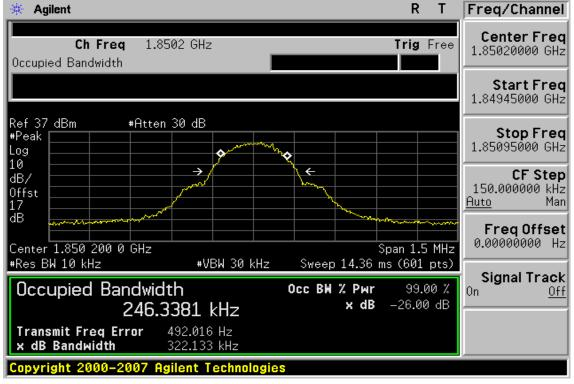


Report No.: EH/2010/90002 Issue Date: Sep. 23, 2010 Page: 26 of 55

Figure 7-3: GSM Channel High



### **Figure 7-4: PCS Channel Low**



Unless otherwise stated the results shown in this test report refer only to the sample(s) tested and such sample(s) are retained for 90 days only. 除非另有說明,此報告結果僅對測試之樣品負責,同時此樣品僅保留90天。本報告未經本公司書面許可,不可部份複製。

t (886-2) 2299-3279

This document is issued by the Company subject to its General Conditions of Service printed overleaf, available on request or accessible at <u>www.sgs.com/terms\_and\_conditions.htm</u> and, for electronic format documents, subject to Terms and Conditions for Electronic Documents at <u>www.sgs.com/terms\_e-document.htm</u>. Attention is drawn to the limitation of liability, indemnification and jurisdiction issues defined therein. Any holder of this document is advised that information contained hereon reflects the Company's findings at the time of its intervention only and within the limits of Client's instructions, if any. The Company's sole responsibility is to its Client and this document does not exonerate parties to a transaction from exercising all their rights and obligations under the transaction documents. This document cannot be reproduced except in full, without prior written approval of the Company. Any unauthorized alteration, forgery or falsification of the content or appearance of this document is unlawful and offenders may be prosecuted to the fullest extent of the law.

台灣檢驗科技股份有限公司

SGS Taiwan Ltd. No.134, Wu Kung Road, Wuku Industrial Zone, Taipei County, Taiwan /台北縣五股工業區五工路 134 號

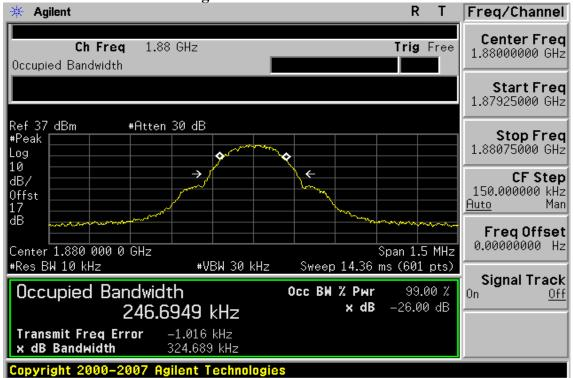
f (886-2) 2298-0488

www.tw.sgs.com

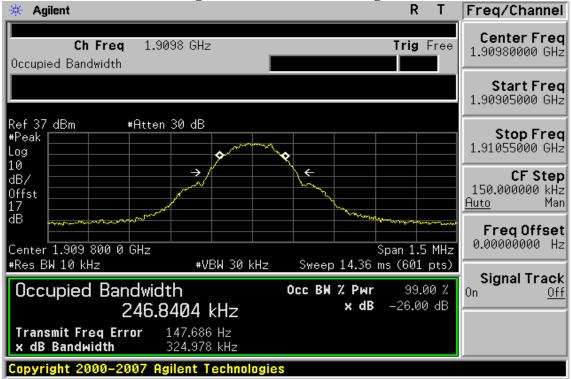


Report No.: EH/2010/90002 Issue Date: Sep. 23, 2010 Page: 27 of 55

**Figure 7-5 PCS Channel Mid** 



# Figure 7-6: PCS Channel High



Unless otherwise stated the results shown in this test report refer only to the sample(s) tested and such sample(s) are retained for 90 days only. 除非另有說明,此報告結果僅對測試之樣品負責,同時此樣品僅保留90天。本報告未經本公司書面許可,不可部份複製。

t (886-2) 2299-3279

開始子が日前の学びは取ら者電光電気構成と、株面具員、「同時加に株面理紙 田辺人、今本期 G 本配本公司者面目」「「「「日前加」後報。 This document is issued by the Company subject to its General Conditions of Service printed overleaf, available on request or accessible at <u>www.sqs.com/terms\_and\_conditions.htm</u> and, for electronic format documents, subject to Terms and Conditions for Electronic Documents at <u>www.sqs.com/terms\_edccument.htm</u>. Attention is drawn to the limitation of liability, indemnification and jurisdiction issues defined therein. Any holder of this document is advised that information contained hereon reflects the Company's findings at the time of its intervention only and within the limits of Client's instructions, if any. The Company's sole responsibility is to its Client and this document does not exonerate parties to a transaction from exercising all their rights and bijurity and the presenting of the document is equal to its Client and this document is for which the company document document is contained between the formation from exercising all their rights and bijurity and the company document is presented by the document is for a second formation contained between the formation of the document in the limits of company is presented for the document is formation contained between the formation format obligations under the transaction documents. This document cannot be reproduced except in full, without prior written approval of the Company. Any unauthorized alteration, forgery or falsification of the content or appearance of this document is unlawful and offenders may be prosecuted to the fullest extent of the law.

台灣檢驗科技股份有限公司

SGS Taiwan Ltd. No.134, Wu Kung Road, Wuku Industrial Zone, Taipei County, Taiwan /台北縣五股工業區五工路 134 號 f (886-2) 2298-0488 www.tw.sgs.com



#### 8 **OUT OF BAND EMISSION AT ANTENNA TERMINALS**

#### 8.1 **Standard Applicable**

According to FCC §2.1051.

FCC §22.917(a), §24.238(a) the magnitude of each spurious and harmonic emission that can be detected when the equipment is operated under the conditions specified in the instruction manual and/ or alignment procedure, shall not be less than  $43 + 10 \log$  (mean output power in watts) dBc below the mean power output outside a license's frequency block (-13dBm)

#### **Test SET-UP** 8.2

Refer to section 7.2 in this report

#### 8.3 **Measurement Procedure**

The RF output of the transceiver was connected to a spectrum analyzer through appropriate attenuation. The resolution bandwidth of the spectrum analyzer was set at 1MHz, sufficient scans were taken to show the out of band Emissions if any up to 10th harmonic.

For the out of band: Set the RBW, VBW = 1MHz, Start=30MHz, Stop= 10 th harmonic. Limit = -13dBm

Band Edge Requirements: In the 1 MHz bands immediately outside and adjacent to the frequency block, a resolution bandwidth of at least 1 percent of the emission bandwidth of the fundamental emission of the transmitter may be employed to measure the out of band Emissions. Limit, -13dBm.

#### 8.4 **Measurement Equipment Used:**

Refer to section 2.4 in this report

Unless otherwise stated the results shown in this test report refer only to the sample(s) tested and such sample(s) are retained for 90 days only

t (886-2) 2299-3279

除非另有說明,此報告結果僅對測試之樣品負責,同時此樣品僅保留90天。本報告未經本公司書面許可,不可部份複製

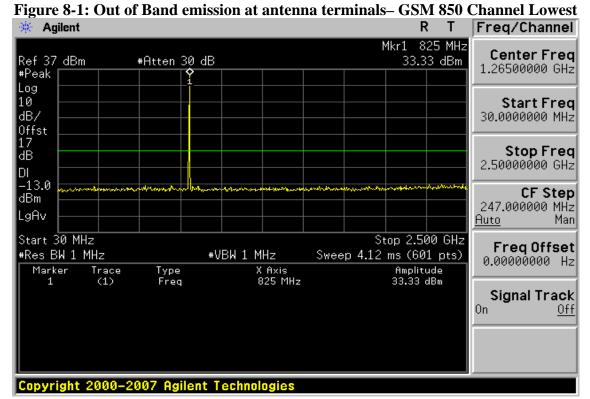
This document is issued by the Company subject to its General Conditions of Service printed overleaf, available on request or accessible at <u>www.sqs.com/terms\_and\_conditions.htm</u> and, for electronic format documents, subject to Terms and Conditions for Electronic Documents at <u>www.sqs.com/terms\_edocument.htm</u>. Attention is drawn to the limitation of liability, indemnification and jurisdiction issues defined therein. Any holder of this document is advised that information contained hereon reflects the Company's findings at the time of its intervention only and within the limits of Client's instructions, if any. The Company's sole responsibility is to its Client and this document does not exonerate parties to a transaction from exercising all their rights and obligations under the transaction documents. This document cannot be reproduced except in full, without prior written approval of the Company. Any unauthorized alteration, forgery or falsifi-cation of the content or appearance of this document is unlawful and offenders may be prosecuted to the fullest extent of the law.

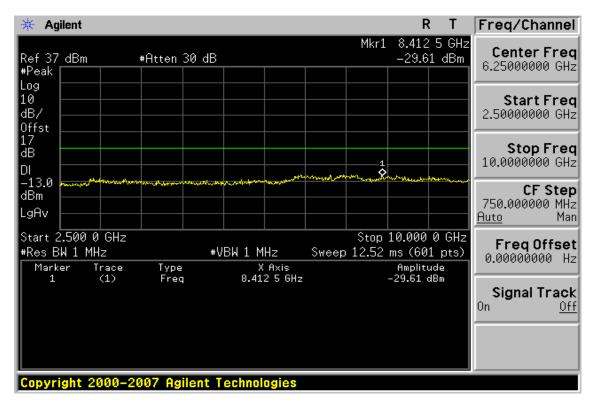
SGS Taiwan Ltd.



Report No.: EH/2010/90002 Issue Date: Sep. 23, 2010 Page: 29 of 55

# 8.5 Measurement Result





Unless otherwise stated the results shown in this test report refer only to the sample(s) tested and such sample(s) are retained for 90 days only.

t (886-2) 2299-3279

除非另有說明,此報告結果僅對測試之樣品負責,同時此樣品僅保留90天。本報告未經本公司書面許可,不可部份複製。

This document is issued by the Company subject to its General Conditions of Service printed overleaf, available on request or accessible at <u>www.sgs.com/terms\_and\_conditions.htm</u> and, for electronic format documents, subject to Terms and Conditions for Electronic Documents at <u>www.sgs.com/terms\_e-document.htm</u>. Attention is drawn to the limitation of liability, indemnification and jurisdiction issues defined therein. Any holder of this document is advised that information contained hereon reflects the Company's findings at the time of its intervention only and within the limits of Client's instructions, if any. The Company's sole responsibility is to its Client and this document document cannot be reproduced except in full, without prior written approval of the Company. Any unauthorized alteration, forgery or falsification of the content or appearance of this document is unlawful and offenders may be prosecuted to the fullest extent of the law.

SGS Taiwan Ltd. 台灣檢驗科技股份有限公司

No.134, Wu Kung Road, Wuku Industrial Zone, Taipei County, Taiwan /台北縣五股工業區五工路 134 號

f (886-2) 2298-0488

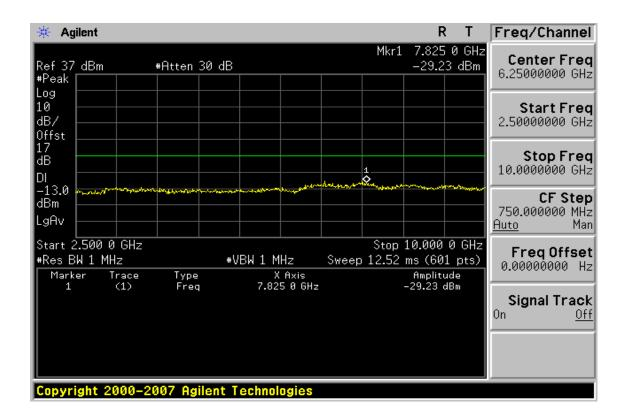
www.tw.sgs.com Member of SGS Group



Report No.: EH/2010/90002 Issue Date: Sep. 23, 2010 Page: 30 of 55

🔆 Agilent							R	Т	Freq/Channel
Ref 37 dBm #Peak		#Atten 30	dB			M		37 MHz 1 dBm	Center Freq 1.26500000 GHz
Log 10 dB/ Offst									Start Freq 30.0000000 MHz
17 dB DI									<b>Stop Freq</b> 2.50000000 GHz
-13.0 dBm LgAv		han har	tan in the second s	17-4.0°040-49-001444	-mendalaria		en e		<b>CF Step</b> 247.000000 MHz <u>Auto</u> Man
Start 30 MHz #Res BW 1 MHz Marker Trace		Type	#VBW 1 № >	Stop 2.500 GHz Sweep 4.12 ms (601 pts) Amplitude			Freq Offset 0.00000000 Hz		
1	(1)	Freq		837 MHz			33.31 c	Bm	<b>Signal Track</b> On <u>Off</u>
Copyright 2000–2007 Agilent Technologies									

Figure 8-2: Out of Band emission at antenna terminals –GSM 850 Channel Mid



Unless otherwise stated the results shown in this test report refer only to the sample(s) tested and such sample(s) are retained for 90 days only.

t (886-2) 2299-3279

除非另有說明,此報告結果僅對測試之樣品負責,同時此樣品僅保留90天。本報告未經本公司書面許可,不可部份複製

開始子が日前辺りで山根古福本催到何時心で採問目見「川崎市山採問用業用が入く本報告本経中公司皆自同「川」「「山市山川後報」 This document is issued by the Company subject to its General Conditions of Service printed overleaf, available on request or accessible at <u>www.sgs.com/terms\_and\_conditions.htm</u> and, for electronic format documents, subject to Terms and Conditions for Electronic Documents at <u>www.sgs.com/terms\_e-document.htm</u>. Attention is drawn to the limitation of liability, indemnification and jurisdiction issues defined therein. Any holder of this document is advised that information contained hereon reflects the Company's findings at the time of its intervention only and within the limits of Client's instructions, if any. The Company's sole responsibility is to its Client and this document does not exonerate parties to a transaction from exercising all their rights and obligations under the transaction documents. This document cannot be reproduced except in full, without prior written approval of the Company. Any unauthorized alteration, forgery or falsification of the content or appearance of this document is unlawful and offenders may be prosecuted to the fullest extent of the law.

台灣檢驗科技股份有限公司

SGS Taiwan Ltd. No.134, Wu Kung Road, Wuku Industrial Zone, Taipei County, Taiwan /台北縣五股工業區五工路 134 號

f (886-2) 2298-0488 www.tw.sgs.com



Report No.: EH/2010/90002 Issue Date: Sep. 23, 2010 Page: 31 of 55

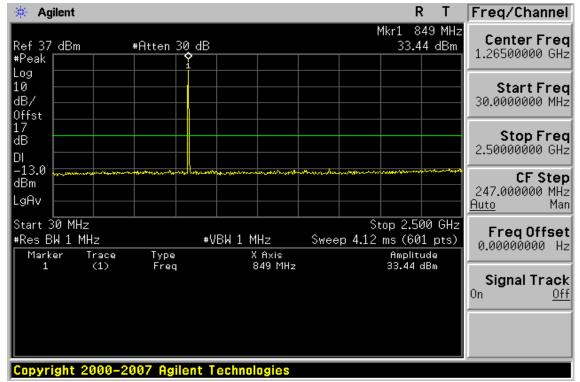
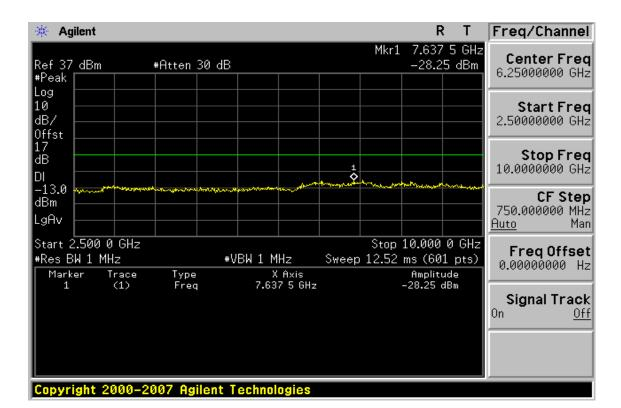


Figure 8-3: Out of Band emission at antenna terminals-GSM 850 Channel Highest



Unless otherwise stated the results shown in this test report refer only to the sample(s) tested and such sample(s) are retained for 90 days only.

t (886-2) 2299-3279

除非另有說明,此報告結果僅對測試之樣品負責,同時此樣品僅保留90天。本報告未經本公司書面許可,不可部份複製。

This document is issued by the Company subject to its General Conditions of Service printed overleaf, available on request or accessible at <u>www.sgs.com/terms\_and\_conditions.htm</u> and, for electronic format documents, subject to Terms and Conditions for Electronic Documents at <u>www.sgs.com/terms\_e-document.htm</u>. Attention is drawn to the limitation of liability, indemnification and jurisdiction issues defined therein. Any holder of this document is advised that information contained hereon reflects the Company's findings at the time of its intervention only and within the limits of Client's instructions, if any. The Company's sole responsibility is to its Client and this document does not exonerate parties to a transaction form exercising all their rights and obligations under the transaction documents. This document cannot be reproduced except in full, without prior written approval of the Company. Any unauthorized alteration, forgery or falsification of the content or appearance of this document is unlawful and offenders may be prosecuted to the fullest extent of the law.

台灣檢驗科技股份有限公司

SGS Taiwan Ltd. No.134, Wu Kung Road, Wuku Industrial Zone, Taipei County, Taiwan /台北縣五股工業區五工路 134 號

f (886-2) 2298-0488

www.tw.sgs.com Member of SGS Group



Report No.: EH/2010/90002 Issue Date: Sep. 23, 2010 Page: 32 of 55

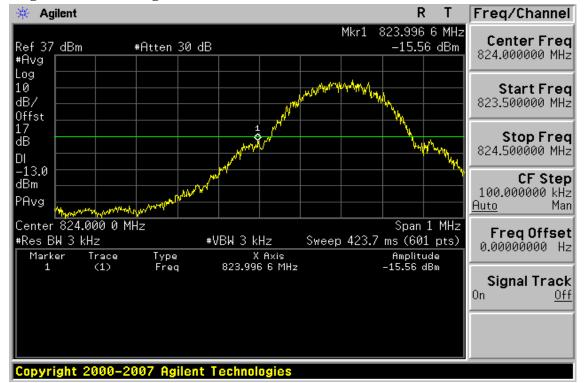
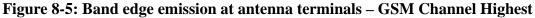
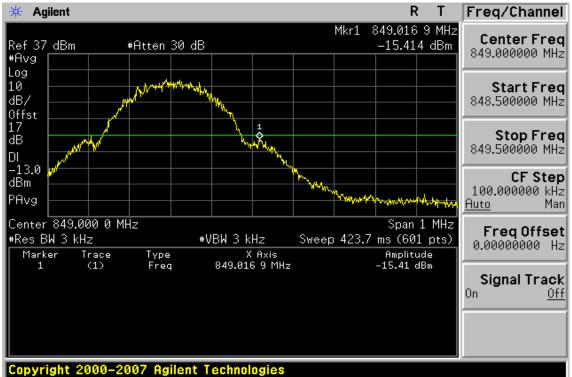


Figure 8-4: Band edge emission at antenna terminals - GSM 850 Channel Lowest





Unless otherwise stated the results shown in this test report refer only to the sample(s) tested and such sample(s) are retained for 90 days only.

t (886-2) 2299-3279

除非另有說明,此報告結果僅對測試之樣品負責,同時此樣品僅保留90天。本報告未經本公司書面許可,不可部份複製。

This document is issued by the Company subject to its General Conditions of Service printed overleaf, available on request or accessible at <u>www.sgs.com/terms\_and\_conditions.htm</u> and, for electronic format documents, subject to Terms and Conditions for Electronic Documents at <u>www.sgs.com/terms\_e-document.htm</u>. Attention is drawn to the limitation of liability, indemnification and jurisdiction issues defined therein. Any holder of this document is advised that information contained hereon reflects the Company's findings at the time of its intervention only and within the limits of Client's instructions, if any. The Company's sole responsibility is to its Client and this document does not exonerate parties to a transaction form exercising all their rights and obligations under the transaction documents. This document cannot be reproduced except in full, without prior written approval of the Company. Any unauthorized alteration, forgery or falsification of the content or appearance of this document is unlawful and offenders may be prosecuted to the fullest extent of the law.


SGS Taiwan Ltd. 台灣檢驗科技股份有限公司

No.134, Wu Kung Road, Wuku Industrial Zone, Taipei County, Taiwan /台北縣五股工業區五工路 134 號

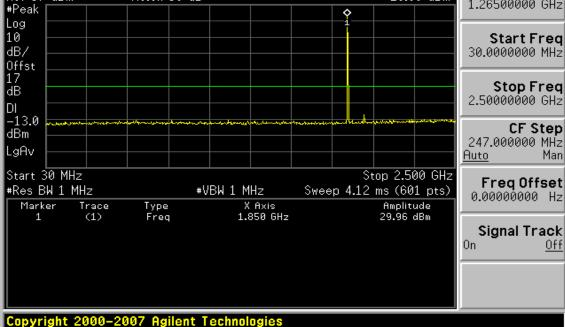
f (886-2) 2298-0488

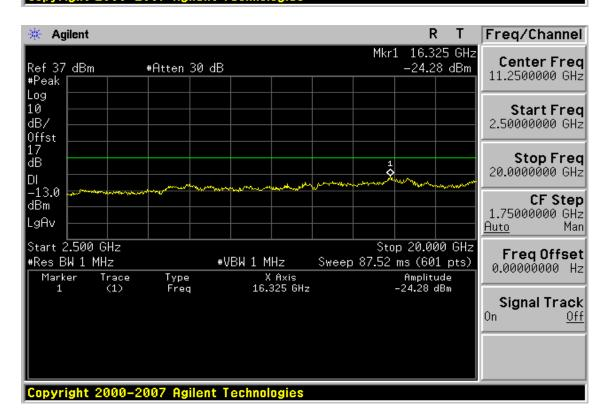
www.tw.sgs.com











Unless otherwise stated the results shown in this test report refer only to the sample(s) tested and such sample(s) are retained for 90 days only.

t (886-2) 2299-3279

除非另有說明,此報告結果僅對測試之樣品負責,同時此樣品僅保留90天。本報告未經本公司書面許可,不可部份複製。

This document is issued by the Company subject to its General Conditions of Service printed overleaf, available on request or accessible at <u>www.sgs.com/terms\_and\_conditions.htm</u> and, for electronic format documents, subject to Terms and Conditions for Electronic Documents at <u>www.sgs.com/terms\_e-document.htm</u>. Attention is drawn to the limitation of liability, indemnification and jurisdiction issues defined therein. Any holder of this document is advised that information contained hereon reflects the Company's findings at the time of its intervention only and within the limits of Client's instructions, if any. The Company's sole responsibility is to its Client and this document does not exonerate parties to a transaction from exercising all their rights and obligations under the transaction documents. This document cannot be reproduced except in full, without prior written approval of the Company. Any unauthorized alteration, forgery or falsification of the content or appearance of this document is unlawful and offenders may be prosecuted to the fullest extent of the law.

SGS Taiwan Ltd. 台灣檢驗科技股份有限公司

No.134, Wu Kung Road, Wuku Industrial Zone, Taipei County, Taiwan /台北縣五股工業區五工路 134 號

f (886-2) 2298-0488

www.tw.sgs.com Member of SGS Group



Report No.: EH/2010/90002 Issue Date: Sep. 23, 2010 Page: 34 of 55

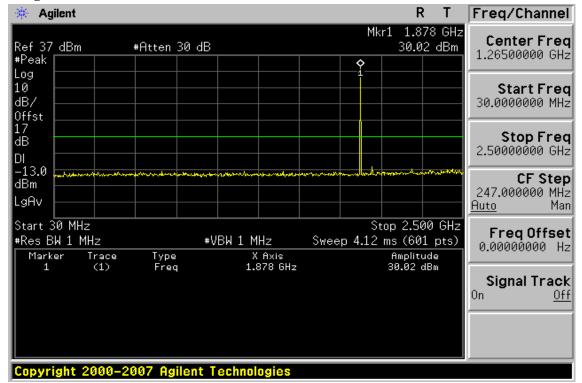
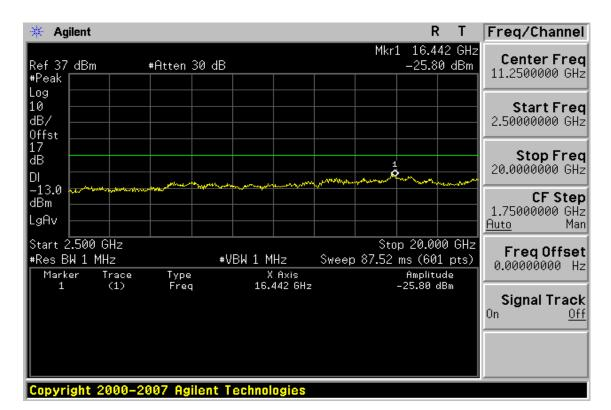


Figure 8-9: Out of Band emission at antenna terminals -PCS 1900 Channel Mid



Unless otherwise stated the results shown in this test report refer only to the sample(s) tested and such sample(s) are retained for 90 days only.

t (886-2) 2299-3279

除非另有說明,此報告結果僅對測試之樣品負責,同時此樣品僅保留90天。本報告未經本公司書面許可,不可部份複製。

This document is issued by the Company subject to its General Conditions of Service printed overleaf, available on request or accessible at <u>www.sgs.com/terms\_and\_conditions.htm</u> and, for electronic format documents, subject to Terms and Conditions for Electronic Documents at <u>www.sgs.com/terms\_e-document.htm</u>. Attention is drawn to the limitation of liability, indemnification and jurisdiction issues defined therein. Any holder of this document is advised that information contained hereon reflects the Company's findings at the time of its intervention only and within the limits of Client's instructions, if any. The Company's sole responsibility is to its Client and this document does not exonerate parties to a transaction from exercising all their rights and obligations under the transaction documents. This document cannot be reproduced except in full, without prior written approval of the Company. Any unauthorized alteration, forgery or falsification of the content or appearance of this document is unlawful and offenders may be prosecuted to the fullest extent of the law.

台灣檢驗科技股份有限公司

SGS Taiwan Ltd. No.134, Wu Kung Road, Wuku Industrial Zone, Taipei County, Taiwan /台北縣五股工業區五工路 134 號 f (886-2) 2298-0488

www.tw.sgs.com



Report No.: EH/2010/90002 Issue Date: Sep. 23, 2010 Page: 35 of 55

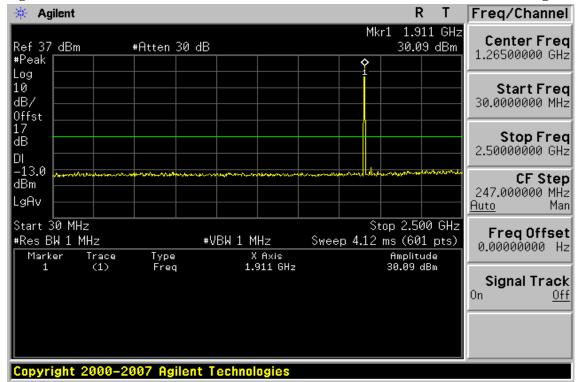
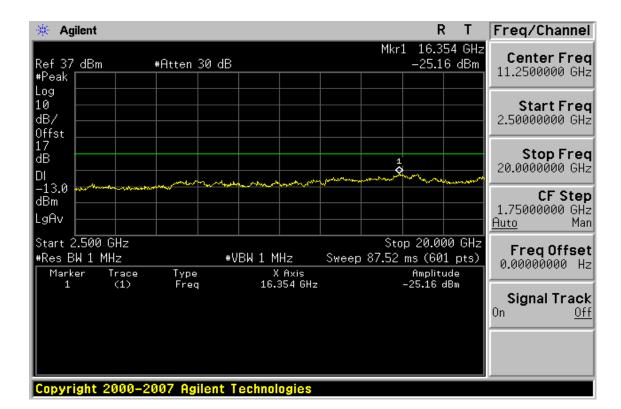


Figure 8-10: Out of Band emission at antenna terminals-PCS 1900 Channel Highest



Unless otherwise stated the results shown in this test report refer only to the sample(s) tested and such sample(s) are retained for 90 days only.

t (886-2) 2299-3279

除非另有說明,此報告結果僅對測試之樣品負責,同時此樣品僅保留90天。本報告未經本公司書面許可,不可部份複製。

This document is issued by the Company subject to its General Conditions of Service printed overleaf, available on request or accessible at <u>www.sgs.com/terms\_and\_conditions.htm</u> and, for electronic format documents, subject to Terms and Conditions for Electronic Documents at <u>www.sgs.com/terms\_e-document.htm</u>. Attention is drawn to the limitation of liability, indemnification and jurisdiction issues defined therein. Any holder of this document is advised that information contained hereon reflects the Company's findings at the time of its intervention only and within the limits of Client's instructions, if any. The Company's sole responsibility is to its Client and this document does not exonerate parties to a transaction form exercising all their rights and obligations under the transaction documents. This document cannot be reproduced except in full, without prior written approval of the Company. Any unauthorized alteration, forgery or falsification of the content or appearance of this document is unlawful and offenders may be prosecuted to the fullest extent of the law.

台灣檢驗科技股份有限公司

SGS Taiwan Ltd. No.134, Wu Kung Road, Wuku Industrial Zone, Taipei County, Taiwan /台北縣五股工業區五工路 134 號

f (886-2) 2298-0488 www.tw.sgs.com

Report No.: EH/2010/90002 Issue Date: Sep. 23, 2010 Page: 36 of 55

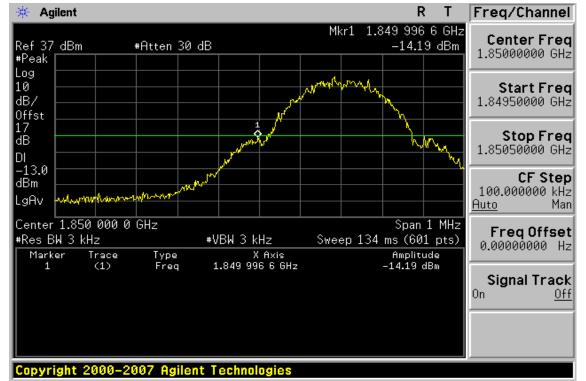
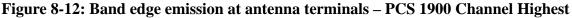
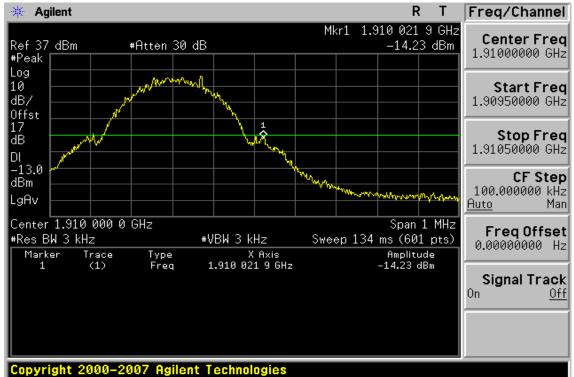


Figure 8-11: Band edge emission at antenna terminals - PCS 1900 Channel Lowest





Unless otherwise stated the results shown in this test report refer only to the sample(s) tested and such sample(s) are retained for 90 days only.

t (886-2) 2299-3279

除非另有說明,此報告結果僅對測試之樣品負責,同時此樣品僅保留90天。本報告未經本公司書面許可,不可部份複製。

This document is issued by the Company subject to its General Conditions of Service printed overleaf, available on request or accessible at <u>www.sgs.com/terms\_and\_conditions.htm</u> and, for electronic format documents, subject to Terms and Conditions for Electronic Documents at <u>www.sgs.com/terms\_e-document.htm</u>. Attention is drawn to the limitation of liability, indemnification and jurisdiction issues defined therein. Any holder of this document is advised that information contained hereon reflects the Company's findings at the time of its intervention only and within the limits of Client's instructions, if any. The Company's sole responsibility is to its Client and this document does not exonerate parties to a transaction from exercising all their rights and obligations under the transaction documents. This document cannot be reproduced except in full, without prior written approval of the Company. Any unauthorized alteration, forgery or falsification of the content or appearance of this document is unlawful and offenders may be prosecuted to the fullest extent of the law.

SGS Taiwan Ltd. 台灣檢驗科技股份有限公司

No.134, Wu Kung Road, Wuku Industrial Zone, Taipei County, Taiwan /台北縣五股工業區五工路 134 號 f (886-2) 2298-0488 www.tw.sgs.com



Report No.: EH/2010/90002 Issue Date: Sep. 23, 2010 Page: 37 of 55

### 9 FIELD STRENGTH OF SPURIOUS RADIATION MEASUREMENT

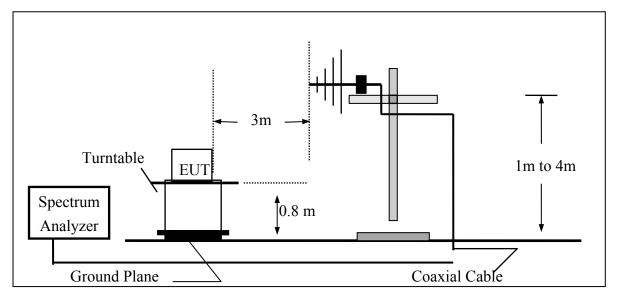
#### 9.1 **Standard Applicable**

According to FCC §2.1053,

FCC §22.917(a),§24.238(a) the magnitude of each spurious and harmonic emission that can be detected when the equipment is operated under the conditions specified in the instruction manual and/ or alignment procedure, shall not be less than  $43 + 10 \log$  (mean output power in watts) dBc below the mean power output outside a license's frequency block (-13dBm)

#### 9.2 **EUT Setup (Block Diagram of Configuration)**

(A) Radiated Emission Test Set-Up, Frequency Below 1000MHz



Unless otherwise stated the results shown in this test report refer only to the sample(s) tested and such sample(s) are retained for 90 days only

t (886-2) 2299-3279

除非另有說明,此報告結果僅對測試之樣品負責,同時此樣品僅保留90天。本報告未經本公司書面許可,不可部份複製

This document is issued by the Company subject to its General Conditions of Service printed overleaf, available on request or accessible at <u>www.sqs.com/terms\_and\_conditions.htm</u> and, for electronic format documents, subject to Terms and Conditions for Electronic Documents at <u>www.sqs.com/terms\_edocument.htm</u>. Attention is drawn to the limitation of liability, indemnification and jurisdiction issues defined therein. Any holder of this document is advised that information contained hereon reflects the Company's findings at the time of its intervention only and within the limits of Client's instructions, if any. The Company's sole responsibility is to its Client and this document does not exonerate parties to a transaction from exercising all their rights and obligations under the transaction documents. This document cannot be reproduced except in full, without prior written approval of the Company. Any unauthorized alteration, forgery or falsifi-cation of the content or appearance of this document is unlawful and offenders may be prosecuted to the fullest extent of the law.

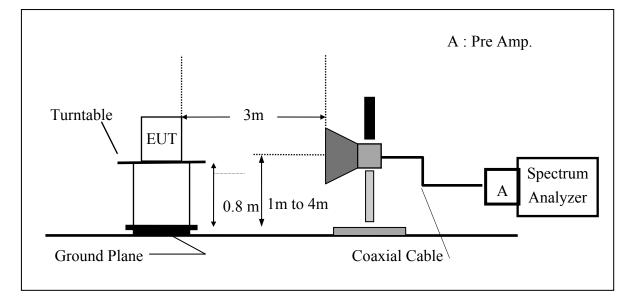
台灣檢驗科技股份有限公司

SGS Taiwan Ltd.

No.134, Wu Kung Road, Wuku Industrial Zone, Taipei County, Taiwan /台北縣五股工業區五工路 134 號 f (886-2) 2298-0488 www.tw.sgs.com

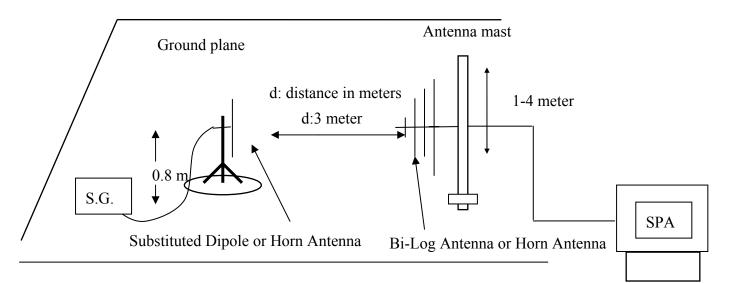


Report No.: EH/2010/90002 Issue Date: Sep. 23, 2010 Page: 38 of 55



(B) Radiated Emission Test Set-UP Frequency Over 1 GHz

(C) Substituted Method Test Set-UP



Unless otherwise stated the results shown in this test report refer only to the sample(s) tested and such sample(s) are retained for 90 days only. 除非另有說明,此報告結果僅對測試之樣品負責,同時此樣品僅保留90天。本報告未經本公司書面許可,不可部份複製。

t (886-2) 2299-3279

台灣檢驗科技股份有限公司

SGS Taiwan Ltd.

No.134, Wu Kung Road, Wuku Industrial Zone, Taipei County, Taiwan /台北縣五股工業區五工路 134 號 f (886-2) 2298-0488 www.tw.sgs.com



#### 9.3 **Measurement Procedure**

The EUT was placed on a non-conductive, The measurement antenna was placed at a distance of 3 meters from the EUT. During the tests, the antenna height and the EUT azimuth were varied in order to identify the maximum level of emissions from the EUT. This maximization process was repeated with the EUT positioned in each of its three orthogonal orientations.

The frequency range up to tenth harmonic was investigated for each of three fundamental frequency (low, middle and high channels). Once spurious emission were identified, the power of the emission was determined using the substitution method.

ERP in frequency band 824 –850 MHz were measured using a substitution method. The EUT was replaced by dipole antenna connected, the S.G. output was recorded and ERP was calculated as follows:

EIRP in frequency band 1850.2 –1909.8MHz were measured using a substitution method. The EUT was replaced by a horn antenna connected, the S.G. output was recorded and EIRP was calculated as follows:

The spurious emissions attenuation was calculated as the difference between radiated power at the fundamental frequency and the spurious emissions frequency.

ERP = S.G. output (dBm) + Antenna Gain(dBd) – Cable Loss (dB) EIRP = S.G. output (dBm) + Antenna Gain(dBi) – Cable Loss (dB)

#### 9.4 **Measurement Equipment Used:**

Refer to section 2.4 in this report

#### 9.5 **Measurement Result**

Refer to attach tabular data sheets.

Unless otherwise stated the results shown in this test report refer only to the sample(s) tested and such sample(s) are retained for 90 days only.

t (886-2) 2299-3279

除非另有說明,此報告結果僅對測試之樣品負責,同時此樣品僅保留90天。本報告未經本公司書面許可,不可部份複製

This document is issued by the Company subject to its General Conditions of Service printed overleaf, available on request or accessible at www.sgs.com/terms\_and\_conditions.htm and, for electronic format documents, subject to Terms and Conditions for Electronic Documents at www.sos.com/terms e-document.htm, Attention is drawn to the limitation of liability, indemnification and jurisdiction issues defined therein. Any holder of this document is advised that information contained hereon reflects the Company's findings at the time of its intervention only and within the limits of Client's instructions, if any. The Company's sole responsibility is to its Client and this document does not exonerate parties to a transaction from exercising all their rights and obligations under the transaction documents. This document cannot be reproduced except in full, without prior written approval of the Company. Any unauthorized alteration, forgery or falsification of the content or appearance of this document is unlawful and offenders may be prosecuted to the fullest extent of the law.

SGS Taiwan Ltd.



Report No.: EH/2010/90002 Issue Date: Sep. 23, 2010 Page: 40 of 55

## **Radiated Spurious Emission Measurement Result: GSM 850 Mode**

Operation Mode	: TX CH Low Mode	Test Date:	Sep. 17, 2010
Fundamental Frequency	: 824.20 MHz	Test By:	Bondi
Temperature	: 25°C	Pol:	Ver
Humidity	: 65%		

Freq. (MHz)	SPA. Reading (dBuV)	Ant.Pol. H/V	S.G Out- put (dBm)	Antenna Gain (dB/dBi)	Cable Loss (dB)	ERP/ EIRP (dBm)	Limit (dBm)	Safe Margin (dBm)
99.84	35.12	V	-66.82	-7.76	1.36	-75.94	-13.00	-62.94
185.20	34.31	V	-66.14	-7.83	1.67	-75.64	-13.00	-62.64
222.06	36.09	V	-64.86	-7.86	1.83	-74.55	-13.00	-61.55
456.80	32.25	V	-61.71	-7.70	2.68	-72.09	-13.00	-59.09
824.00	81.16	V	-5.23	-7.87	3.62	-16.73	-13.00	-3.73
1648.40	51.80	V	-52.78	9.29	5.23	-48.72	-13.00	-35.72
2472.60	50.46	V	-50.55	10.08	6.53	-47.00	-13.00	-34.00
3296.80	41.93	V	-56.94	12.17	7.71	-52.49	-13.00	-39.49
4121.00	44.50	V	-51.62	12.61	8.86	-47.87	-13.00	-34.87
4945.20	37.23	V	-55.24	12.65	9.74	-52.33	-13.00	-39.33
5769.40	35.81	V	-54.39	13.55	10.54	-51.37	-13.00	-38.37
6593.60		V		12.05	11.30		-13.00	
7417.80	37.27	V	-43.88	11.49	12.10	-44.48	-13.00	-31.48
8242.00		V		11.48	12.71		-13.00	

	30MHz - 80MHz: 5.04dB
Measurement uncertainty	80MHz -1000MHz: 3.76dB
	1GHz - 13GHz: 4.45dB

Remark:

- 1 The emission behaviors belong to narrowband spurious emission.
- 2 Remark"---" means that the emission level is too low to be measured
- 3 The result basic equation calculation is as follows:
- 4 ERP/EIRP (dBm) = SG Setting(dBm) + Antenna Gain (dB/dBi) Cable loss (dB)

Unless otherwise stated the results shown in this test report refer only to the sample(s) tested and such sample(s) are retained for 90 days only. 除非另有說明,此報告結果僅對測試之樣品負責,同時此樣品僅保留90天。本報告未經本公司書面許可,不可部份複製。

t (886-2) 2299-3279



Report No.: EH/2010/90002 Issue Date: Sep. 23, 2010 Page: 41 of 55

### **Radiated Spurious Emission Measurement Result: GSM 850 Mode**

Operation Mode	: TX CH Low Mode	Test Date:	Sep. 17, 2010
Fundamental Frequency	: 824.20 MHz	Test By:	Bondi
Temperature	: 25°C	Pol:	Hor
Humidity	: 65%		

Freq. (MHz)	SPA. Reading (dBuV)	Ant.Pol. H/V	S.G Out- put (dBm)	Antenna Gain (dB/dBi)	Cable Loss (dB)	ERP/ EIRP (dBm)	Limit (dBm)	Safe Margin (dBm)
160.95	31.35	Н	-67.27	-7.81	1.62	-76.69	-13.00	-63.69
379.20	32.76	Н	-63.99	-7.65	2.45	-74.09	-13.00	-61.09
648.86	33.04	Н	-56.70	-7.81	3.16	-67.67	-13.00	-54.67
824.00	83.72	Н	-2.55	-7.87	3.62	-14.05	-13.00	-1.05
1648.40	62.41	Н	-41.99	9.29	5.23	-37.93	-13.00	-24.93
2472.60	50.13	Н	-50.78	10.08	6.53	-47.23	-13.00	-34.23
3296.80	44.78	Н	-54.32	12.17	7.71	-49.86	-13.00	-36.86
4121.00	39.19	Н	-57.06	12.61	8.86	-53.31	-13.00	-40.31
4945.20	32.88	Н	-59.76	12.65	9.74	-56.84	-13.00	-43.84
5769.40		Н		13.55	10.54		-13.00	
6593.60		Н		12.05	11.30		-13.00	
7417.80		Н		11.49	12.10		-13.00	
8242.00		Н		11.48	12.71		-13.00	

	30MHz - 80MHz: 5.04dB
Measurement uncertainty	80MHz -1000MHz: 3.76dB
	1GHz - 13GHz: 4.45dB

Remark:

- 1 The emission behaviors belong to narrowband spurious emission.
- 2 Remark"----" means that the emission level is too low to be measured
- 3 The result basic equation calculation is as follows:
- 4 ERP/EIRP (dBm) = SG Setting(dBm) + Antenna Gain (dB/dBi) Cable loss (dB)

Unless otherwise stated the results shown in this test report refer only to the sample(s) tested and such sample(s) are retained for 90 days only. 除非另有說明,此報告結果僅對測試之樣品負責,同時此樣品僅保留90天。本報告未經本公司書面許可,不可部份複製。

t (886-2) 2299-3279

This document is issued by the Company subject to its General Conditions of Service printed overleaf, available on request or accessible at <u>www.sgs.com/terms\_and\_conditions.htm</u> and, for electronic format documents, subject to Terms and Conditions for Electronic Documents at <u>www.sgs.com/terms\_e-document.htm</u>. Attention is drawn to the limitation of liability, indemnification and jurisdiction issues defined therein. Any holder of this document is advised that information contained hereon reflects the Company's findings at the time of its intervention only and within the limits of Client's instructions, if any. The Company's sole responsibility is to its Client and this document does not exonerate parties to a transaction from exercising all their rights and obligations under the transaction documents. This document cannot be reproduced except in full, without prior written approval of the Company. Any unauthorized alteration, forgery or falsification of the content or appearance of this document is unlawful and offenders may be prosecuted to the fullest extent of the law.

SGS Taiwan Ltd.



### **Radiated Spurious Emission Measurement Result: GSM 850 Mode**

Operation Mode	: TX CH Mid Mode	Test Date:	Sep. 17, 2010
Fundamental Frequency	: 836.60 MHz	Test By:	Bondi
Temperature	: 25°C	Pol:	Ver
Humidity	: 65%		

Freq. (MHz)	SPA. Reading (dBuV)	Ant.Pol. H/V	S.G Out- put (dBm)	Antenna Gain (dB/dBi)	Cable Loss (dB)	ERP/ EIRP (dBm)	Limit (dBm)	Safe Margin (dBm)
99.84	37.98	V	-63.96	-7.76	1.36	-73.08	-13.00	-60.08
146.40	32.63	V	-64.99	-7.80	1.57	-74.36	-13.00	-61.36
451.95	32.67	V	-61.27	-7.70	2.67	-71.63	-13.00	-58.63
726.46	32.86	V	-55.35	-7.87	3.39	-66.60	-13.00	-53.60
1673.20	63.02	V	-41.54	9.36	5.27	-37.44	-13.00	-24.44
2509.80	46.39	V	-54.39	10.09	6.58	-50.89	-13.00	-37.89
3346.40	39.52	V	-59.34	12.28	7.79	-54.86	-13.00	-41.86
4183.00	37.51	V	-58.38	12.62	8.93	-54.69	-13.00	-41.69
5019.60	31.38	V	-60.77	12.67	9.81	-57.91	-13.00	-44.91
5856.20		V		13.68	10.62		-13.00	
6692.80		V		11.95	11.39		-13.00	
7529.40		V		11.45	12.20		-13.00	
8366.00		V		11.59	12.81		-13.00	

	30MHz - 80MHz: 5.04dB
Measurement uncertainty	80MHz -1000MHz: 3.76dB
	1GHz - 13GHz: 4.45dB

Remark:

- 1 The emission behaviors belongs to narrowband spurious emission.
- 2 Remark"----" means that the emission level is too low to be measured
- 3 The result basic equation calculation is as follows:
- 4 ERP/EIRP (dBm) = SG Setting(dBm) + Antenna Gain (dB/dBi) Cable loss (dB)

Unless otherwise stated the results shown in this test report refer only to the sample(s) tested and such sample(s) are retained for 90 days only. 除非另有說明,此報告結果僅對測試之樣品負責,同時此樣品僅保留90天。本報告未經本公司書面許可,不可部份複製。



Report No.: EH/2010/90002 Issue Date: Sep. 23, 2010 Page: 43 of 55

### **Radiated Spurious Emission Measurement Result: GSM 850 Mode**

Operation Mode	: TX CH Mid Mode	Test Date:	Sep. 17, 2010
Fundamental Frequency	: 836.60 MHz	Test By:	Bondi
Temperature	: 25°C	Pol:	Hor
Humidity	: 65%		

Freq. (MHz)	SPA. Reading (dBuV)	Ant.Pol. H/V	S.G Out- put (dBm)	Antenna Gain (dB/dBi)	Cable Loss (dB)	ERP/ EIRP (dBm)	Limit (dBm)	Safe Margin (dBm)
165.80	32.48	Н	-66.52	-7.81	1.63	-75.96	-13.00	-62.96
432.55	32.86	Н	-61.92	-7.69	2.61	-72.21	-13.00	-59.21
710.94	33.42	Н	-56.26	-7.86	3.33	-67.45	-13.00	-54.45
1673.20	63.02	Н	-41.36	9.36	5.27	-37.26	-13.00	-24.26
2509.80	46.39	Н	-54.31	10.09	6.58	-50.81	-13.00	-37.81
3346.40	39.52	Н	-59.54	12.28	7.79	-55.06	-13.00	-42.06
4183.00	37.51	Н	-58.52	12.62	8.93	-54.83	-13.00	-41.83
5019.60	31.38	Н	-60.94	12.67	9.81	-58.07	-13.00	-45.07
5856.20		Н		13.68	10.62		-13.00	
6692.80		Н		11.95	11.39		-13.00	
7529.40		Н		11.45	12.20		-13.00	
8366.00		Н		11.59	12.81		-13.00	

	30MHz - 80MHz: 5.04dB
Measurement uncertainty	80MHz -1000MHz: 3.76dB
	1GHz - 13GHz: 4.45dB

Remark:

- 1 The emission behaviors belong to narrowband spurious emission.
- 2 Remark"---" means that the emission level is too low to be measured
- 3 The result basic equation calculation is as follows:
- 4 ERP/EIRP (dBm) = SG Setting(dBm) + Antenna Gain (dB/dBi) Cable loss (dB)

Unless otherwise stated the results shown in this test report refer only to the sample(s) tested and such sample(s) are retained for 90 days only. 除非另有說明,此報告結果僅對測試之樣品負責,同時此樣品僅保留90天。本報告未經本公司書面許可,不可部份複製。



Report No.: EH/2010/90002 Issue Date: Sep. 23, 2010 Page: 44 of 55

### **Radiated Spurious Emission Measurement Result: GSM 850 Mode**

Operation Mode	: TX CH High Mode	Test Date:	Sep. 17, 2010
Fundamental Frequency	: 848.80 MHz	Test By:	Bondi
Temperature	: 25°C	Pol:	Ver
Humidity	: 65%		

Freq. (MHz)	SPA. Reading (dBuV)	Ant.Pol. H/V	S.G Out- put (dBm)	Antenna Gain (dB/dBi)	Cable Loss (dB)	ERP/ EIRP (dBm)	Limit (dBm)	Safe Margin (dBm)
61.04	35.01	V	-76.34	-0.52	1.08	-77.95	-13.00	-64.95
99.84	36.60	V	-65.34	-7.76	1.36	-74.46	-13.00	-61.46
156.10	31.86	V	-65.98	-7.80	1.60	-75.39	-13.00	-62.39
604.24	33.35	V	-56.16	-7.79	3.04	-67.00	-13.00	-54.00
850.00	78.82	V	-7.29	-7.88	3.68	-18.85	-13.00	-5.85
1697.60	48.99	V	-55.55	9.44	5.31	-51.42	-13.00	-38.42
2546.40	50.52	V	-50.12	10.20	6.63	-46.56	-13.00	-33.56
3395.20	41.53	V	-57.32	12.38	7.87	-52.81	-13.00	-39.81
4244.00	46.77	V	-48.89	12.63	9.00	-45.26	-13.00	-32.26
5092.80	37.34	V	-54.64	12.74	9.88	-51.77	-13.00	-38.77
5941.60	34.39	V	-55.30	13.81	10.70	-52.19	-13.00	-39.19
6790.40	32.09	V	-52.44	11.86	11.48	-52.07	-13.00	-39.07
7639.20		V		11.40	12.27		-13.00	
8488.00		V		11.70	12.91		-13.00	

Measurement uncertainty	30MHz - 80MHz: 5.04dB
	80MHz -1000MHz: 3.76dB
	1GHz - 13GHz: 4.45dB

Remark:

- 1 The emission behaviors belong to narrowband spurious emission.
- 2 Remark"----" means that the emission level is too low to be measured
- 3 The result basic equation calculation is as follows:

4 ERP/EIRP (dBm) = SG Setting(dBm) + Antenna Gain (dB/dBi) - Cable loss (dB)

Unless otherwise stated the results shown in this test report refer only to the sample(s) tested and such sample(s) are retained for 90 days only. 除非另有說明,此報告結果僅對測試之樣品負責,同時此樣品僅保留90天。本報告未經本公司書面許可,不可部份複製。

t (886-2) 2299-3279



Report No.: EH/2010/90002 Issue Date: Sep. 23, 2010 Page: 45 of 55

### **Radiated Spurious Emission Measurement Result: GSM 850 Mode**

Operation Mode	: TX CH High Mode	Test Date:	Sep. 17, 2010
Fundamental Frequency	2 : 848.80 MHz	Test By:	Bondi
Temperature	: 25°C	Pol:	Hor
Humidity	: 65%		

Freq. (MHz)	SPA. Reading (dBuV)	Ant.Pol. H/V	S.G Out- put (dBm)	Antenna Gain (dB/dBi)	Cable Loss (dB)	ERP/ EIRP (dBm)	Limit (dBm)	Safe Margin (dBm)
156.10	31.17	Н	-67.07	-7.80	1.60	-76.48	-13.00	-63.48
621.70	32.89	Н	-57.38	-7.80	3.09	-68.27	-13.00	-55.27
850.00	81.48	Н	-4.71	-7.88	3.68	-16.27	-13.00	-3.27
1697.60	63.57	Н	-40.78	9.44	5.31	-36.65	-13.00	-23.65
2546.40	44.96	Н	-55.64	10.20	6.63	-52.08	-13.00	-39.08
3395.20	41.36	Н	-57.67	12.38	7.87	-53.15	-13.00	-40.15
4244.00	40.99	Н	-54.82	12.63	9.00	-51.20	-13.00	-38.20
5092.80	34.06	Н	-58.09	12.74	9.88	-55.23	-13.00	-42.23
5941.60		Н		13.81	10.70		-13.00	
6790.40		Н		11.86	11.48		-13.00	
7639.20		Н		11.40	12.27		-13.00	
8488.00		Н		11.70	12.91		-13.00	

Measurement uncertainty	30MHz - 80MHz: 5.04dB		
	80MHz -1000MHz: 3.76dB		
	1GHz - 13GHz: 4.45dB		

Remark:

- 1 The emission behaviors belong to narrowband spurious emission.
- 2 Remark"---" means that the emission level is too low to be measured
- 3 The result basic equation calculation is as follows:
- 4 ERP/EIRP (dBm) = SG Setting(dBm) + Antenna Gain (dB/dBi) Cable loss (dB)

Unless otherwise stated the results shown in this test report refer only to the sample(s) tested and such sample(s) are retained for 90 days only. 除非另有說明,此報告結果僅對測試之樣品負責,同時此樣品僅保留90天。本報告未經本公司書面許可,不可部份複製。



### **Radiated Spurious Emission Measurement Result: PCS 1900 Mode**

Operation Mode	: TX CH Low Mode	Test Date:	Sep. 17, 2010
Fundamental Frequency	: 1850.20MHz	Test By:	Bondi
Temperature	: 25°C	Pol:	Ver
Humidity	: 65%		

Freq. (MHz)	SPA. Reading (dBuV)	Ant.Pol. H/V	S.G Out- put (dBm)	Antenna Gain (dB/dBi)	Cable Loss (dB)	ERP/ EIRP (dBm)	Limit (dBm)	Safe Margin (dBm)
99.84	37.81	V	-64.13	-7.76	1.36	-73.25	-13.00	-60.25
144.46	32.63	V	-65.17	-7.80	1.56	-74.53	-13.00	-61.53
381.14	32.90	V	-63.40	-7.65	2.45	-73.51	-13.00	-60.51
629.46	33.45	V	-55.74	-7.80	3.11	-66.65	-13.00	-53.65
752.65	32.51	V	-54.58	-7.87	3.48	-65.92	-13.00	-52.92
1850.00	78.60	V	-25.79	9.90	5.56	-21.45	-13.00	-8.45
3700.40	50.49	V	-47.44	12.61	8.31	-43.14	-13.00	-30.14
5550.60	45.38	V	-45.46	13.23	10.33	-42.56	-13.00	-29.56
7400.80	41.99	V	-39.25	11.50	12.08	-39.83	-13.00	-26.83
9251.00		V		11.92	13.50		-13.00	
11101.20		V		11.66	15.11		-13.00	
12951.40		V		13.63	16.60		-13.00	
14801.60		V		12.76	17.95		-13.00	
16651.80		V		15.92	19.14		-13.00	
18502.00		V		18.75	10.40		-13.00	

	30MHz - 80MHz: 5.04dB
Measurement uncertainty	80MHz -1000MHz: 3.76dB
	1GHz - 13GHz: 4.45dB

Remark:

1 The emission behaviors belong to narrowband spurious emission.

2 Remark"----" means that the emission level is too low to be measured

3 The result basic equation calculation is as follows:

4 ERP/EIRP (dBm) = SG Setting(dBm) + Antenna Gain (dB/dBi) – Cable loss (dB)

Unless otherwise stated the results shown in this test report refer only to the sample(s) tested and such sample(s) are retained for 90 days only. 除非另有說明,此報告結果僅對測試之樣品負責,同時此樣品僅保留90天。本報告未經本公司書面許可,不可部份複製。



### **Radiated Spurious Emission Measurement Result: PCS 1900 Mode**

Operation Mode	: TX CH Low Mode	Test Date:	Sep. 17, 2010
Fundamental Frequency	: 1850.20MHz	Test By:	Bondi
Temperature	: 25°C	Pol:	Hor
Humidity	: 65%		

Freq. (MHz)	SPA. Reading (dBuV)	Ant.Pol. H/V	S.G Out- put (dBm)	Antenna Gain (dB/dBi)	Cable Loss (dB)	ERP/ EIRP (dBm)	Limit (dBm)	Safe Margin (dBm)
41.64	31.35	Н	-72.16	-2.31	0.93	-75.40	-13.00	-62.40
165.80	32.39	Н	-66.61	-7.81	1.63	-76.05	-13.00	-63.05
451.95	32.18	Н	-61.69	-7.70	2.67	-72.06	-13.00	-59.06
752.65	33.23	Н	-63.19	-7.87	3.48	-74.53	-13.00	-61.53
1850.00	79.74	Н	-24.44	9.90	5.56	-20.10	-13.00	-7.10
3700.40	41.64	Н	-56.40	12.61	8.31	-52.10	-13.00	-39.10
5550.60	34.86	Н	-56.19	13.23	10.33	-53.29	-13.00	-40.29
7400.80		Н		11.50	12.08		-13.00	
9251.00		Н		11.92	13.50		-13.00	
11101.20		Н		11.66	15.11		-13.00	
12951.40		Н		13.63	16.60		-13.00	
14801.60		Н		12.76	17.95		-13.00	
16651.80		Н		15.92	19.14		-13.00	
18502.00		Н		18.75	10.40		-13.00	

Measurement uncertainty	30MHz - 80MHz: 5.04dB		
	80MHz -1000MHz: 3.76dB		
	1GHz - 13GHz: 4.45dB		

Remark:

- 1 The emission behaviors belong to narrowband spurious emission.
- 2 Remark"----" means that the emission level is too low to be measured
- 3 The result basic equation calculation is as follows:
- 4 ERP/EIRP (dBm) = SG Setting(dBm) + Antenna Gain (dB/dBi) Cable loss (dB)

Unless otherwise stated the results shown in this test report refer only to the sample(s) tested and such sample(s) are retained for 90 days only. 除非另有說明,此報告結果僅對測試之樣品負責,同時此樣品僅保留90天。本報告未經本公司書面許可,不可部份複製。

t (886-2) 2299-3279



Report No.: EH/2010/90002 Issue Date: Sep. 23, 2010 Page: 48 of 55

### **Radiated Spurious Emission Measurement Result: PCS 1900 Mode**

Operation Mode	: TX CH Mid Mode	Test Date:	Sep. 17, 2010
Fundamental Frequency	: 1880MHz	Test By:	Bondi
Temperature	: 25°C	Pol:	Ver
Humidity	: 65%		

Freq. (MHz)	SPA. Reading (dBuV)	Ant.Pol. H/V	S.G Out- put (dBm)	Antenna Gain (dB/dBi)	Cable Loss (dB)	ERP/ EIRP (dBm)	Limit (dBm)	Safe Margin (dBm)
99.84	38.68	V	-63.26	-7.76	1.36	-72.38	-13.00	-59.38
151.25	31.89	V	-65.51	-7.80	1.59	-74.91	-13.00	-61.91
400.54	32.81	V	-62.67	-7.66	2.51	-72.85	-13.00	-59.85
626.55	33.59	V	-55.63	-7.80	3.10	-66.53	-13.00	-53.53
854.50	32.92	V	-53.07	-7.89	3.69	-64.64	-13.00	-51.64
3760.00	51.81	V	-45.85	12.60	8.39	-41.63	-13.00	-28.63
5640.00	42.06	V	-48.52	13.36	10.41	-45.57	-13.00	-32.57
7520.00		V		11.45	12.19		-13.00	
9400.00		V		11.93	13.61		-13.00	
11280.00		V		11.92	15.27		-13.00	
13160.00		V		13.33	16.71		-13.00	
15040.00		V		13.76	18.15		-13.00	
16920.00		V		15.27	19.32		-13.00	
18800.00		V		18.68	16.58		-13.00	

	30MHz - 80MHz: 5.04dB
Measurement uncertainty	80MHz -1000MHz: 3.76dB
	1GHz - 13GHz: 4.45dB

Remark:

- 1 The emission behaviors belong to narrowband spurious emission.
- 2 Remark"----" means that the emission level is too low to be measured
- 3 The result basic equation calculation is as follows:
- 4 ERP/EIRP (dBm) = SG Setting(dBm) + Antenna Gain (dB/dBi) Cable loss (dB)

Unless otherwise stated the results shown in this test report refer only to the sample(s) tested and such sample(s) are retained for 90 days only. 除非另有說明,此報告結果僅對測試之樣品負責,同時此樣品僅保留90天。本報告未經本公司書面許可,不可部份複製。

t (886-2) 2299-3279



Report No.: EH/2010/90002 Issue Date: Sep. 23, 2010 Page: 49 of 55

### **Radiated Spurious Emission Measurement Result: PCS 1900 Mode**

Operation Mode	: TX CH Mid Mode	Test Date:	Sep. 17, 2010
Fundamental Frequency	/ : 1880MHz	Test By:	Bondi
Temperature	: 25°C	Pol:	Hor
Humidity	: 65%		

Freq. (MHz)	SPA. Reading (dBuV)	Ant.Pol. H/V	S.G Out- put (dBm)	Antenna Gain (dB/dBi)	Cable Loss (dB)	ERP/ EIRP (dBm)	Limit (dBm)	Safe Margin (dBm)
158.04	34.47	Н	-63.92	-7.81	1.61	-73.34	-13.00	-60.34
319.06	32.52	Н	-64.96	-7.81	2.24	-75.02	-13.00	-62.02
425.76	32.58	Н	-62.54	-7.68	2.59	-72.81	-13.00	-59.81
604.24	32.87	Н	-57.75	-7.79	3.04	-68.58	-13.00	-55.58
745.86	33.29	Н	-62.92	-7.87	3.46	-74.24	-13.00	-61.24
3760.00	43.14	Н	-54.63	12.60	8.39	-50.42	-13.00	-37.42
5640.00	33.27	Н	-57.48	13.36	10.41	-54.53	-13.00	-41.53
7520.00		Н		11.45	12.19		-13.00	
9400.00		Н		11.93	13.61		-13.00	
11280.00		Н		11.92	15.27		-13.00	
13160.00		Н		13.33	16.71		-13.00	
15040.00		Н		13.76	18.15		-13.00	
16920.00		Н		15.27	19.32		-13.00	
18800.00		Н		18.68	16.58		-13.00	

	30MHz - 80MHz: 5.04dB	
Measurement uncertainty	80MHz -1000MHz: 3.76dB	
	1GHz - 13GHz: 4.45dB	

Remark:

- 1 The emission behaviors belong to narrowband spurious emission.
- 2 Remark"----" means that the emission level is too low to be measured
- 3 The result basic equation calculation is as follows:
- 4 ERP/EIRP (dBm) = SG Setting(dBm) + Antenna Gain (dB/dBi) Cable loss (dB)

Unless otherwise stated the results shown in this test report refer only to the sample(s) tested and such sample(s) are retained for 90 days only. 除非另有說明,此報告結果僅對測試之樣品負責,同時此樣品僅保留90天。本報告未經本公司書面許可,不可部份複製。

t (886-2) 2299-3279



Report No.: EH/2010/90002 Issue Date: Sep. 23, 2010 Page: 50 of 55

### **Radiated Spurious Emission Measurement Result: PCS 1900 Mode**

Operation Mode	: TX CH High Mode	Test Date:	Sep. 17, 2010
Fundamental Frequency	: 1909.8 MHz	Test By:	Bondi
Temperature	: 25°C	Pol:	Ver
Humidity	: 65%		

Freq. (MHz)	SPA. Reading (dBuV)	Ant.Pol. H/V	S.G Out- put (dBm)	Antenna Gain (dB/dBi)	Cable Loss (dB)	ERP/ EIRP (dBm)	Limit (dBm)	Safe Margin (dBm)
99.84	38.03	V	-63.91	-7.76	1.36	-73.03	-13.00	-60.03
151.25	31.66	V	-65.74	-7.80	1.59	-75.14	-13.00	-62.14
340.40	32.66	V	-65.09	-7.69	2.32	-75.11	-13.00	-62.11
613.94	32.78	V	-56.61	-7.80	3.07	-67.47	-13.00	-54.47
856.44	32.83	V	-53.10	-7.89	3.69	-64.69	-13.00	-51.69
1910.00	78.19	V	-26.14	10.08	5.66	-21.72	-13.00	-8.72
3819.60	47.48	V	-49.91	12.60	8.47	-45.78	-13.00	-32.78
5729.40	38.64	V	-51.68	13.49	10.50	-48.68	-13.00	-35.68
7639.20		V		11.40	12.27		-13.00	
9549.00		V		11.95	13.74		-13.00	
11458.80		V		12.17	15.43		-13.00	
13368.60		V		12.97	16.82		-13.00	
15278.40		V		15.00	18.29		-13.00	
17188.20		V		14.47	19.52		-13.00	
19098.00		V		18.66	20.78		-13.00	

	30MHz - 80MHz: 5.04dB
Measurement uncertainty	80MHz -1000MHz: 3.76dB
	1GHz - 13GHz: 4.45dB

Remark:

1 The emission behaviors belong to narrowband spurious emission.

2 Remark"----" means that the emission level is too low to be measured

3 The result basic equation calculation is as follows:

t (886-2) 2299-3279

4 ERP/EIRP (dBm) = SG Setting(dBm) + Antenna Gain (dB/dBi) - Cable loss (dB)

Unless otherwise stated the results shown in this test report refer only to the sample(s) tested and such sample(s) are retained for 90 days only. 除非另有說明,此報告結果僅對測試之樣品負責,同時此樣品僅保留90天。本報告未經本公司書面許可,不可部份複製。 開始子が日前の学びは取ら者電光電気構成と、株面具員、「同時加に株面理紙 田辺人、今本期 G 本配本公司者面目」「「「「日前加」後報。 This document is issued by the Company subject to its General Conditions of Service printed overleaf, available on request or accessible at <u>www.sqs.com/terms\_and\_conditions.htm</u> and, for electronic format documents, subject to Terms and Conditions for Electronic Documents at <u>www.sqs.com/terms\_edccument.htm</u>. Attention is drawn to the limitation of liability, indemnification and jurisdiction issues defined therein. Any holder of this document is advised that information contained hereon reflects the Company's findings at the time of its intervention only and within the limits of Client's instructions, if any. The Company's sole responsibility is to its Client and this document does not exonerate parties to a transaction from exercising all their rights and bijurity and the presenting of the document is equal to its Client and this document is for which the company document document is contained between the formation from exercising all their rights and bijurity and the company document is presented by the document is for a second formation contained between the formation of the document in the limits of company is presented for the document is formation contained between the formation format obligations under the transaction documents. This document cannot be reproduced except in full, without prior written approval of the Company. Any unauthorized alteration, forgery or falsification of the content or appearance of this document is unlawful and offenders may be prosecuted to the fullest extent of the law. SGS Taiwan Ltd.



Report No.: EH/2010/90002 Issue Date: Sep. 23, 2010 Page: 51 of 55

### **Radiated Spurious Emission Measurement Result: PCS 1900 Mode**

Operation Mode	: TX CH High Mode	Test Date:	Sep. 17, 2010
Fundamental Frequency	: 1909.8 MHz	Test By:	Bondi
Temperature	: 25°C	Pol:	Hor
Humidity	: 65%		

Freq. (MHz)	SPA. Reading (dBuV)	Ant.Pol. H/V	S.G Out- put (dBm)	Antenna Gain (dB/dBi)	Cable Loss (dB)	ERP/ EIRP (dBm)	Limit (dBm)	Safe Margin (dBm)
167.74	33.56	Н	-65.59	-7.81	1.63	-75.03	-13.00	-62.03
321.00	31.98	Н	-65.49	-7.80	2.25	-75.54	-13.00	-62.54
381.14	33.32	Н	-63.40	-7.65	2.45	-73.51	-13.00	-60.51
645.95	32.90	Н	-56.90	-7.81	3.15	-67.86	-13.00	-54.86
862.26	32.80	Н	-53.06	-7.90	3.71	-64.67	-13.00	-51.67
1910.00	77.20	Н	-26.91	10.08	5.66	-22.49	-13.00	-9.49
3819.60	37.39	Н	-60.12	12.60	8.47	-55.98	-13.00	-42.98
5729.40	31.12	Н	-59.33	13.49	10.50	-56.34	-13.00	-43.34
7639.20		Н		11.40	12.27		-13.00	
9549.00		Н		11.95	13.74		-13.00	
11458.80		Н		12.17	15.43		-13.00	
13368.60		Н		12.97	16.82		-13.00	
15278.40		Н		15.00	18.29		-13.00	
17188.20		Н		14.47	19.52		-13.00	
19098.00		Н		18.66	20.78		-13.00	

	30MHz - 80MHz: 5.04dB				
Measurement uncertainty	80MHz -1000MHz: 3.76dB				
	1GHz - 13GHz: 4.45dB				

Remark:

1 The emission behaviors belong to narrowband spurious emission.

2 Remark"---" means that the emission level is too low to be measured

3 The result basic equation calculation is as follows:

t (886-2) 2299-3279

4 ERP/EIRP (dBm) = SG Setting(dBm) + Antenna Gain (dB/dBi) - Cable loss (dB)

Unless otherwise stated the results shown in this test report refer only to the sample(s) tested and such sample(s) are retained for 90 days only. 除非另有說明,此報告結果僅對測試之樣品負責,同時此樣品僅保留90天。本報告未經本公司書面許可,不可部份複製。 開始子が日前の学びは取ら者電光電気構成と、株面具員、「同時加に株面理紙 田辺人、今本期 G 本配本公司者面目」「「「「日前加」後報。 This document is issued by the Company subject to its General Conditions of Service printed overleaf, available on request or accessible at <u>www.sqs.com/terms\_and\_conditions.htm</u> and, for electronic format documents, subject to Terms and Conditions for Electronic Documents at <u>www.sqs.com/terms\_edccument.htm</u>. Attention is drawn to the limitation of liability, indemnification and jurisdiction issues defined therein. Any holder of this document is advised that information contained hereon reflects the Company's findings at the time of its intervention only and within the limits of Client's instructions, if any. The Company's sole responsibility is to its Client and this document does not exonerate parties to a transaction from exercising all their rights and bijurity and the presenting of the document is equal to its Client and this document is for which the company document document is contained between the formation from exercising all their rights and bijurity and the company document is presented by the document is for a second formation contained between the formation of the document in the limits of company is presented for the document is formation contained between the formation format obligations under the transaction documents. This document cannot be reproduced except in full, without prior written approval of the Company. Any unauthorized alteration, forgery or falsification of the content or appearance of this document is unlawful and offenders may be prosecuted to the fullest extent of the law.

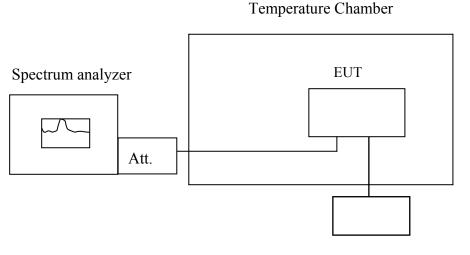


### FREQUENCY STABILITY V.S. TEMPERATURE MEASUREMENT 10

10.1 **Standard Applicable** 

According to FCC (2.1055(a)(1))Frequency Tolerance: +/- 2.5 ppm

#### 10.2 **Test Set-up:**



Variable DC Power Supply

Note : Measurement setup for testing on Antenna connector

#### 10.3 **Measurement Procedure**

The equipment under test was connected to an external AC or DC power supply and input rated voltage. RF output was connected to a frequency counter or spectrum analyzer via feed through attenuators. The EUT was placed inside the temperature chamber. Set the spectrum analyzer RBW low enough to obtain the desired frequency resolution and measure EUT 25°C operating frequency as reference frequency. Turn EUT off and set the chamber temperature to  $-30^{\circ}$ C. After the temperature stabilized for approximately 30 minutes recorded the frequency. Repeat step measure with  $10^{\circ}$ C increased per stage until the highest temperature of  $+50^{\circ}$ C reached.

#### 10.4 **Measurement Equipment Used:**

Refer to section 2.4 in this report

Unless otherwise stated the results shown in this test report refer only to the sample(s) tested and such sample(s) are retained for 90 days only

t (886-2) 2299-3279

除非另有說明,此報告結果僅對測試之樣品負責,同時此樣品僅保留90天。本報告未經本公司書面許可,不可部份複製

This document is issued by the Company subject to its General Conditions of Service printed overleaf, available on request or accessible at <u>www.sqs.com/terms\_and\_conditions.htm</u> and, for electronic format documents, subject to Terms and Conditions for Electronic Documents at <u>www.sqs.com/terms\_edocument.htm</u>. Attention is drawn to the limitation of liability, indemnification and jurisdiction issues defined therein. Any holder of this document is advised that information contained hereon reflects the Company's findings at the time of its intervention only and within the limits of Client's instructions, if any. The Company's sole responsibility is to its Client and this document does not exonerate parties to a transaction from exercising all their rights and obligations under the transaction documents. This document cannot be reproduced except in full, without prior written approval of the Company. Any unauthorized alteration, forgery or falsifi-cation of the content or appearance of this document is unlawful and offenders may be prosecuted to the fullest extent of the law.



#### 10.5 **Measurement Result :**

Reference Frequency: GSM Mid Channel 836.6 MHz					
Limit: +/- 2.5 ppm = 2091 Hz					
Power Supply	Environment	Frequency	Delta (Hz)	Limit (Hz)	
Vdc	Temperature (°C)	(MHz)			
3.7	-30	836.599986	7.00	2091	
3.7	-20	836.599991	2.00	2091	
3.7	-10	836.599988	5.00	2091	
3.7	0	836.599985	8.00	2091	
3.7	10	836.59998	13.00	2091	
3.7	20	836.599993	0.00	2091	
3.7	30	836.599987	6.00	2091	
3.7	40	836.599983	10.00	2091	
3.7	50	836.599981	12.00	2091	

Reference Frequency: PCS Mid Channel 1880 MHz					
Limit: +/- 2.5 ppm = 4700 Hz					
Power Supply	Environment	Frequency	Delta (Hz)	Limit (Hz)	
Vdc	Temperature (℃)	(MHz)			
3.7	-30	1879.999980	-3.00	4700	
3.7	-20	1879.999983	-6.00	4700	
3.7	-10	1879.999985	-8.00	4700	
3.7	0	1879.999982	-5.00	4700	
3.7	10	1879.999980	-3.00	4700	
3.7	20	1879.999977	0.00	4700	
3.7	30	1879.999983	-6.00	4700	
3.7	40	1879.999981	-4.00	4700	
3.7	50	1879.999969	8.00	4700	

## Note: The battery is rated 3.7V dc.

Unless otherwise stated the results shown in this test report refer only to the sample(s) tested and such sample(s) are retained for 90 days only. 除非另有說明,此報告結果僅對測試之樣品負責,同時此樣品僅保留90天。本報告未經本公司書面許可,不可部份複製。

t (886-2) 2299-3279

解決另有說明,近報告結果僅對測試乙烯品質頁,同時近樣品僅保留90人。本報告未經本公司書面計可,不可部份複製。 This document is issued by the Company subject to its General Conditions of Service printed overleaf, available on request or accessible at <u>www.sqs.com/terms\_and\_conditions.htm</u> and, for electronic format documents, subject to Terms and Conditions for Electronic Documents at <u>www.sqs.com/terms\_e-document.htm</u>. Attention is drawn to the limitation of liability, indemnification and jurisdiction issues defined therein. Any holder of this document is advised that information contained hereon reflects the Company's findings at the time of its intervention only and within the limits of Client's instructions, if any. The Company's sole responsibility is to its Client and this document document documents or at an accion from exercising all their rights and obligations under the transaction documents. This document cannot be reproduced except in full, without prior written approval of the Company. Any unauthorized alteration, forgery or falsifi-cation of the content or appearance of this document is unlawful and offenders may be prosecuted to the fullest extent of the law.

台灣檢驗科技股份有限公司

SGS Taiwan Ltd. No.134, Wu Kung Road, Wuku Industrial Zone, Taipei County, Taiwan /台北縣五股工業區五工路 134 號

f (886-2) 2298-0488

www.tw.sgs.com Member of SGS Group



# **11 FREQUENCY STABILITY V.S. VOLTAGE MEASUREMENT**

#### 11.1 **Standard Applicable**

According to FCC §2.1055(d)(2) Frequency Tolerance: +/- 2.5 ppm

### 11.2 **Test Set-up:** Refer to section 10.2 in this report

#### 11.3 **Measurement Procedure**

Set chamber temperature to 25°C. Use a variable AC power supply / DC power source to power the EUT and set the voltage to rated voltage. Set the spectrum analyzer RBW low enough to obtain the desired frequency resolution and recorded the frequency.

Reduce the input voltage to specified extreme voltage variation (+/- 15%) and endpoint, record the maximum frequency change.

### 11.4 **Measurement Equipment Used:**

Refer to section 2.4 in this report

Unless otherwise stated the results shown in this test report refer only to the sample(s) tested and such sample(s) are retained for 90 days only. 除非另有說明,此報告結果僅對測試之樣品負責,同時此樣品僅保留90天。本報告未經本公司書面許可,不可部份複製。

t (886-2) 2299-3279

This document is issued by the Company subject to its General Conditions of Service printed overleaf, available on request or accessible at <u>www.sgs.com/terms\_and\_conditions.htm</u> and, for electronic format documents, subject to Terms and Conditions for Electronic Documents at <u>www.sgs.com/terms\_edocument.htm</u>. Attention is drawn to the limitation of liability, indemnification and jurisdiction issues defined therein. Any holder of this document is advised that information contained hereon reflects the Company's findings at the time of its intervention only and within the limits of Client's instructions, if any. The Company's sole responsibility is to its Client and this document does not exonerate parties to a transaction from exercising all their rights and elimits of client's instructions, if any. The company's sole responsibility is to its Client and this document does not exonerate parties to a transaction from exercising all their rights and elimits in the limit and examples the company document is document in the limit and the company document in the company document is document in the limit of company document is advised that information contained hereon reflects the Company's sole responsibility is to the company document in the company document is document in the limit and the company document is document in the company document in the company document is document in the limit and the company document is document in the limit and the company document is document in the company document in the company document is document in the document in the company document is document in the document in the limit and the company document in the company document is document in the limit and the company document is document in the limit and the company document is document in the limit and the company document is document in the limit and the company document is document is document in the limit and the co obligations under the transaction documents. This document cannot be reproduced except in full, without prior written approval of the Company. Any unauthorized alteration, forgery or falsifi-cation of the content or appearance of this document is unlawful and offenders may be prosecuted to the fullest extent of the law.

SGS Taiwan Ltd. No.134, Wu Kung Road, Wuku Industrial Zone, Taipei County, Taiwan /台北縣五股工業區五工路 134 號 f (886-2) 2298-0488 www.tw.sgs.com



#### 11.5 **Measurement Result :**

Reference Frequency: GSM Mid Channel 836.6 MHz				
Limit: +/- 2.5 ppm = 2091 Hz				
Power Supply	Environment	Frequency	Delta (Hz)	Limit (Hz)
Vdc	Temperature (°C)	(MHz)		
4.20	25.00	836.599997	0.00	2091.00
3.70	25.00	836.599992	5.00	2091.00
3.40	25.00	836.599994	3.00	2091.00
3.2	25.00	836.599997	0.00	2091.00
(End Point)				

Reference Frequency: PCS Mid Channel 1880 MHz				
Limit: +/- 2.5 ppm = 4700 Hz				
Power Supply	Environment	Frequency	Delta (Hz)	Limit (Hz)
Vdc	Temperature (°C)	(MHz)		
4.2	25	1879.999971	0.00	4700
3.7	25	1879.999976	-5.00	4700
3.4	25	1879.999990	-19.00	4700
3.2	25	1970 000095	14.00	4700
(Endpoint)	25	1879.999985	-14.00	4700

Note: The battery is rated 3.7V dc.

Unless otherwise stated the results shown in this test report refer only to the sample(s) tested and such sample(s) are retained for 90 days only. 除非另有說明,此報告結果僅對測試之樣品負責,同時此樣品僅保留90天。本報告未經本公司書面許可,不可部份複製。 This document is issued by the Company subject to its General Conditions of Service printed overleaf, available on request or accessible at <u>www.sgs.com/terms\_and\_conditions.htm</u> and, for electronic format documents, subject to Terms and Conditions for Electronic Documents at <u>www.sgs.com/terms\_edocument.htm</u>. Attention is drawn to the limitation of liability, indemnification and jurisdiction issues defined therein. Any holder of this document is advised that information contained hereon reflects the Company's findings at the time of its intervention only and within the limits of Client's instructions, if any. The Company's sole responsibility is to its Client and this document does not exconerate parties to a transaction for exercising all their rights and obligations under the transaction documents. This document cannot be reproduced except in full, without prior written approval of the Company. Any unauthorized alteration, forgery or falsifi-cation of the content or appearance of this document is unlawful and offenders may be prosecuted to the fullest extent of the law. SCENT and the limit of the law.

SGS Taiwan Ltd. No.134, Wu Kung Road, Wuku Industrial Zone, Taipei County, Taiwan /台北縣五股工業區五工路 134 號 f (886-2) 2298-0488 www.tw.sgs.com