

Report No.: EF/2008/C0002 **Issue Date: Jan. 12, 2009** 

Page: 1 of 67

# ELECTROMAGNETIC EMISSIONS COMPLIANCE REPORT

# INTENTIONAL RADIATOR CERTIFICATION TO FCC PART 15 SUBPART C REQUIREMENT

OF

**Product Name: SUPERTOOTH BTMOTOF4** 

**Brand Name: SUPERTOOTH** 

**Model Name:** BTMOTOF4

**Model Difference:** N/A

FCC ID: **OVNBTMOTOF4** 

EF/2008/C0002 **Report No.:** 

**Issue Date:** Jan. 12, 2009

**FCC Rule Part: §15.247** 

**Prepared for: Euro Communication Equipements SAS** 

Route de Foix 11500 Nebias, Quillan, France

Prepared by: SGS Taiwan Ltd.

**Electronics & Communication Laboratory** 

No. 134, Wu Kung Rd., Wuku Industrial

Zone, Taipei County, Taiwan





*Note:* This report shall not be reproduced except in full, without the written approval of SGS Taiwan Ltd. This document may be altered or revised by SGS Taiwan Ltd. personnel only, and shall be noted in the revision section of the document.

Unless otherwise stated the results shown in this test report refer only to the sample(s) tested and such sample(s) are retained for 90 days only. This test report cannot be reproduced, except in full, without prior written permission of the Company. 除非另有說明,此報告結果僅對測試之樣品負責,同時此樣品僅保留90天。本報告未經本公司書面許可,不可部份複製。
This document is issued by the Company subject to its General Conditions of Service (<a href="https://www.sgs.com/terms">www.sgs.com/terms</a> and conditions.htm) and Terms and Conditions for Electronic Documents (www.sgs.com/terms\_e-document.htm). Attention is drawn to the limitations of liability, indemnification and jurisdictional issues established therein. Even if printed this electronic document is to be treated as an original within the meaning of UCP 600 article 20b. The authenticity of this document may be verified at <a href="www.sgs.onsite.com/authentication">www.sgs.onsite.com/authentication</a>. Any holder of this document is advised that information contained hereon reflects the Company's findings at the time of its intervention only and within the limits of client's instructions, if any. The Company's sole responsibility is to its Client and this document does not exonerate parties to a transaction from exercising all their rights and obligations under the transaction documents.

No.134, Wu Kung Road, Wuku Industrial Zone, Taipei County, Taiwan/台北縣五股工業區五工路 134 號 台灣檢驗科技股份有限公司 t (886-2) 2299-3279 f (886-2) 2298-0488 www.tw.sgs.com



Report No.: EF/2008/C0002 **Issue Date: Jan. 12, 2009** 

Page: 2 of 67

### VERIFICATION OF COMPLIANCE

Euro Communication Equipements SAS **Applicant:** 

Route de Foix 11500 Nebias, Quillan, France

**Equipment Under Test:** SUPERTOOTH BTMOTOF4

**Brand Name: SUPERTOOTH** 

Model No.: BTMOTOF4

**Model Difference:** N/A

FCC ID: **QVNBTMOTOF4** 

File Number: EF/2008/C0002

**Date of test:** Dec. 03, 2008 ~ Jan. 12, 2009

**Date of EUT Received:** Dec. 03, 2008

### We hereby certify that:

The above equipment was tested by SGS Taiwan Ltd. The test data, data evaluation, test procedures, and equipment configurations shown in this report were made in accordance with the procedures given in ANSI C63.4:2003 and the energy emitted by the sample EUT tested as described in this report is in compliance with conducted and radiated emission limits of FCC Rules Part 15.247.

The test results of this report relate only to the tested sample identified in this report.

Test By:	Brian Chang	Date:	Jan. 12, 2009	
	Brian Chang / Engineer			
Prepared By:	Gigi yeh	Date:	Jan. 12, 2009	
	Gigi Yeh / Clerk			
Approved By:	Timent Su	Date:	Jan. 12, 2009	
	Vincent Su / Manager		_	

Unless otherwise stated the results shown in this test report refer only to the sample(s) tested and such sample(s) are retained for 90 days only. This test report cannot be reproduced, except in full, without prior written permission of the Company. 除非另有說明,此報告結果僅對測試之樣品負責,同時此樣品僅保留90天。本報告未經本公司書面許可,不可部份複製。
This document is issued by the Company subject to its General Conditions of Service (<a href="https://www.sgs.com/terms">www.sgs.com/terms</a> and conditions.htm) and Terms and Conditions for Electronic Documents (www.sgs.com/terms\_e-document.htm). Attention is drawn to the limitations of liability, indemnification and jurisdictional issues established therein. Even if printed this electronic document is to be treated as an original within the meaning of UCP 600 article 20b. The authenticity of this document may be verified at <a href="www.sgsonsite.com/authentication">www.sgsonsite.com/authentication</a>. Any holder of this document is advised that information contained hereon reflects the Company's findings at the time of its intervention only and within the limits of client's instructions, if any. The Company's sole responsibility is to its Client and this document does not exonerate parties to a transaction from exercising all their rights and obligations under the transaction documents.

No.134, Wu Kung Road, Wuku Industrial Zone, Taipei County, Taiwan /台北縣五股工業區五工路 134 號 www.tw.sgs.com



Report No.: EF/2008/C0002 Issue Date: Jan. 12, 2009

Page: 3 of 67

### Version

Version No.	Date	Description
00	Jan. 12, 2009	Initial creation of document

Unless otherwise stated the results shown in this test report refer only to the sample(s) tested and such sample(s) are retained for 90 days only. This test report cannot be reproduced, except in full, without prior written permission of the Company. 除非另有說明,此報告結果僅對測試之樣品負責,同時此樣品僅保留90天。本報告未經本公司書面許可,不可部份複製。 This document is issued by the Company subject to its General Conditions of Service (<a href="https://www.sgs.com/terms and conditions.htm">www.sgs.com/terms and conditions.htm</a>) and Terms and Conditions for Electronic Documents (<a href="https://www.sgs.com/terms-e-document.htm">www.sgs.com/terms-e-document.htm</a>). Attention is drawn to the limitations of liability, indemnification and jurisdictional issues established therein. Even if printed this electronic document is to be treated as an original within the meaning of UCP 600 article 20b. The authenticity of this document may be verified at <a href="https://www.sgs.com/terms-e-document.htm">www.sgs.com/terms-e-document.htm</a>). Attention is drawn to the limitations of liability, indemnification and jurisdictional issues established therein. Even if printed this electronic document is to be treated as an original within the meaning of UCP 600 article 20b. The authenticity of this document may be verified at <a href="https://www.sgs.com/terms-e-document.htm">www.sgs.com/terms-e-document.htm</a>). And the document doc

 SGS Taiwan Ltd.
 No.134, Wu Kung Road, Wuku Industrial Zone, Taipei County, Taiwan /台北縣五股工業區五工路 134 號 t (886-2) 2299-3279
 f (886-2) 2298-0488
 www.tw.sgs.com

Member of SGS Group



Report No.: EF/2008/C0002 Issue Date: Jan. 12, 2009

Page: 4 of 67

### **Table of Contents**

1.	GEN	ERAL INFORMATION	7
	1.1.	Related Submittal(s) / Grant (s)	8
	1.2.	Test Methodology	8
	1.3.	Test Facility	8
	1.4.	Special Accessories	8
	1.5.	Equipment Modifications	8
2.	SYST	ΓΕΜ TEST CONFIGURATION	9
	2.1.	EUT Configuration	9
	2.2.	EUT Exercise	9
	2.3.	Test Procedure	9
	2.4.	Configuration of Tested System	10
3.	SUM	IMARY OF TEST RESULTS	11
4.	DES	CRIPTION OF TEST MODES	11
5.	CON	DUCTED EMISSION TEST	12
	5.1.	Standard Applicable	12
	5.2.	EUT Setup	12
	5.3.	Measurement Procedure	12
	5.4.	Measurement Equipment Used:	13
	5.5.	Measurement Result	13
6.	PEA:	K OUTPUT POWER MEASUREMENT	16
	6.1.	Standard Applicable	16
	6.2.	Measurement Procedure	16
	6.3.	Measurement Result	16
	6.4.	Measurement Equipment Used:	17
7.	20dB	BAND WIDTH	20
	7.1.	Standard Applicable	22
	7.2.	Measurement Procedure	22
	7.3.	Measurement Result	22
	7.4.	Measurement Equipment Used:	23

Unless otherwise stated the results shown in this test report refer only to the sample(s) tested and such sample(s) are retained for 90 days only. This test report cannot be reproduced, except in full, without prior written permission of the Company. 除非另有說明,此報告結果僅對測試之樣品負責,同時此樣品僅保留90天。本報告未經本公司書面許可,不可部份複製。 This document is issued by the Company subject to its General Conditions of Service (<a href="https://www.sgs.com/terms and conditions.htm">www.sgs.com/terms and conditions.htm</a>) and Terms and Conditions for Electronic Documents (<a href="https://www.sgs.com/terms-e-document.htm">www.sgs.com/terms-e-document.htm</a>). Attention is drawn to the limitations of liability, indemnification and jurisdictional issues established therein. Even if printed this electronic document is to be treated as an original within the meaning of UCP 600 article 20b. The authenticity of this document may be verified at <a href="https://www.sgs.com/terms-e-document.htm">www.sgs.com/terms-e-document.htm</a>). Attention is drawn to the limitations of liability, indemnification and jurisdictional issues established therein. Even if printed this electronic document is to be treated as an original within the meaning of UCP 600 article 20b. The authenticity of this document may be verified at <a href="https://www.sgs.com/terms-e-document.htm">www.sgs.com/terms-e-document.htm</a>). And the document doc



Report No.: EF/2008/C0002 Issue Date: Jan. 12, 2009

Page: 5 of 67

8.	100K	Hz BANDWIDTH OF BAND EDGES MEASUREMENT	26
	8.1.	Standard Applicable	28
	8.2.	Measurement Procedure	28
	8.3.	Measurement Result	28
	8.4.	Measurement Equipment Used:	28
9.	SPUR	RIOUS RADIATED EMISSION TEST	33
	9.1.	Standard Applicable	37
	9.2.	EUT Setup	37
	9.3.	Measurement Procedure	37
	9.4.	Test SET-UP (Block Diagram of Configuration)	38
	9.5.	Measurement Equipment Used:	39
	9.6.	Field Strength Calculation	39
	9.7.	Measurement Result	39
10.	FRE(	QUENCY SEPARATION	52
	10.1.		
	10.2.	Measurement Procedure	52
	10.3.	Measurement Result	52
	10.4.	Measurement Equipment Used:	52
11.	NUM	BER OF HOPPING FREQUENCY	54
	11.1.		
	11.2.	Measurement Procedure	54
	11.3.	Measurement Result	54
	11.4.	Measurement Equipment Used:	54
12.	TIME	E OF OCCUPANCY (DWELL TIME)	50
		Standard Applicable	
	12.2.	Measurement Procedure	57
	12.3.	Measurement Result	57
	12.4.	Measurement Equipment Used:	58
13.	Peak :	Power Spectral Density	64
- 1	13.1.	•	
	13.2.	Measurement Procedure	64
	13.3.	Measurement Result	64
	13.4.	Measurement Equipment Used:	64

Unless otherwise stated the results shown in this test report refer only to the sample(s) tested and such sample(s) are retained for 90 days only. This test report cannot be reproduced, except in full, without prior written permission of the Company. 除非另有說明,此報告結果僅對測試之樣品負責,同時此樣品僅保留90天。本報告未經本公司書面許可,不可部份複製。 This document is issued by the Company subject to its General Conditions of Service (<a href="https://www.sgs.com/terms and conditions.htm">www.sgs.com/terms and conditions.htm</a>) and Terms and Conditions for Electronic Documents (<a href="https://www.sgs.com/terms-e-document.htm">www.sgs.com/terms-e-document.htm</a>). Attention is drawn to the limitations of liability, indemnification and jurisdictional issues established therein. Even if printed this electronic document is to be treated as an original within the meaning of UCP 600 article 20b. The authenticity of this document may be verified at <a href="https://www.sgs.com/terms-e-document.htm">www.sgs.com/terms-e-document.htm</a>). Attention is drawn to the limitations of liability, indemnification and jurisdictional issues established therein. Even if printed this electronic document is to be treated as an original within the meaning of UCP 600 article 20b. The authenticity of this document may be verified at <a href="https://www.sgs.com/terms-e-document.htm">www.sgs.com/terms-e-document.htm</a>). And the document doc



Report No.: EF/2008/C0002 Issue Date: Jan. 12, 2009

Page: 6 of 67

14.	ANTI	ENNA REQUIREMENT	67
		Standard Applicable	
		Antenna Connected Construction	
AP	PEND:	IX 1 PHOTOGRPHS OF SET UP	68
ΑP	PEND	IX 2 PHOTOGRPHS OF EUT	71



Report No.: EF/2008/C0002 Issue Date: Jan. 12, 2009

Page: 7 of 67

### GENERAL INFORMATION

#### General:

	<del>-</del>
Product Name	SUPERTOOTH BTMOTOF4
Brand Name	SUPERTOOTH
Model Name	BTMOTOF4
Model Difference	N/A
Power Supply	3.7Vdc re-chargeable battery or 5Vdc form AC adapter, model: KSCFB0500070W1US
Hardware Version:	V1
Software Version:	R1

#### Bluetooth:

Bluetooth Version	<ul> <li>□ V1.1 (GFSK)</li> <li>□ V1.2 (GFSK)</li> <li>□ V2.0 (GFSK)</li> <li>□ V2.0 + EDR (GFSK + /4DQPSK + 8DPSK)</li> <li>□ V2.1 + EDR (GFSK + 8DPSK)</li> </ul>		
Frequency Range	2402 – 2480MHz		
Channel number	79 channels max. / AFH mode: 20 channels		
Rated Power	7 dBm (Peak)		
Modulation type	Frequency Hopping Spread Spectrum		
Antenna Designation	PIFA Antenna / 2.5dBi.		

The EUT is compliance with Bluetooth 2.1 Standard.

This report applies for Bluetooth.

Unless otherwise stated the results shown in this test report refer only to the sample(s) tested and such sample(s) are retained for 90 days only. This test report cannot be reproduced, except in full, without prior written permission of the Company. 除非另有說明,此報告結果僅對測試之樣品負責,同時此樣品僅保留90天。本報告未經本公司書面許可,不可部份複製。
This document is issued by the Company subject to its General Conditions of Service (<a href="https://www.sgs.com/terms">www.sgs.com/terms</a> and conditions.htm) and Terms and Conditions for Electronic Documents (www.sgs.com/terms\_e-document.htm). Attention is drawn to the limitations of liability, indemnification and jurisdictional issues established therein. Even if printed this electronic document is to be treated as an original within the meaning of UCP 600 article 20b. The authenticity of this document may be verified at <a href="https://www.sgs.com/terms\_e-document.ecom/authentication.">www.sgs.com/terms\_e-document.htm</a>). Any holder of this document is advised that information contained hereon reflects the Company's findings at the time of its intervention only and within the limits of client's instructions, if any. The Company's sole responsibility is to its Client and this document does not exonerate parties to a transaction from exercising all their rights and obligations under the transaction documents.

No.134, Wu Kung Road, Wuku Industrial Zone, Taipei County, Taiwan /台北縣五股工業區五工路 134 號 t (886-2) 2299-3279 f (886-2) 2298-0488 www.tw.sgs.com



Report No.: EF/2008/C0002 Issue Date: Jan. 12, 2009

Page: 8 of 67

### 1.1. Related Submittal(s) / Grant (s)

This submittal(s) (test report) is intended for FCC ID: **QVNBTMOTOF4** filing to comply with Section 15.247 of the FCC Part 15, Subpart C Rules. The composite system (digital device) is compliance with Subpart B is authorized under a Doc procedure.

### 1.2. Test Methodology

Both conducted and radiated testing were performed according to the procedures in ANSI C63.4:2003. Radiated testing was performed at an antenna to EUT distance 3 meters.

### 1.3. Test Facility

The measurement facilities used to collect the 3m Radiated Emission and AC power line conducted data are located on the address of SGS Taiwan Ltd. Electronics & Communication Laboratory No. 134, Wu Kung Rd., Wuku Industrial Zone, Taipei Country, Taiwan which are constructed and calibrated to meet the FCC requirements in documents ANSI C63.4: 2003. FCC Registration Number is: 236194, Canada Registration Number: 4620A-1

### 1.4. Special Accessories

Not available for this EUT intended for grant.

### 1.5. Equipment Modifications

Not available for this EUT intended for grant.

Unless otherwise stated the results shown in this test report refer only to the sample(s) tested and such sample(s) are retained for 90 days only. This test report cannot be reproduced, except in full, without prior written permission of the Company. 除非另有說明,此報告結果僅對測試之樣品負責,同時此樣品僅保留90天。本報告未經本公司書面許可,不可部份複製。 This document is issued by the Company subject to its General Conditions of Service (<u>www.sgs.com/terms and conditions.htm</u>) and Terms and Conditions for Electronic Documents (www.sgs.com/terms\_e-document.htm). Attention is drawn to the limitations of liability, indemnification and jurisdictional issues established therein. Even if printed this electronic document is to be treated as an original within the meaning of UCP 600 article 20b. The authenticity of this document may be verified at <a href="www.sgs.onsite.com/authentication">www.sgs.onsite.com/authentication</a>. Any holder of this document ment is advised that information contained hereon reflects the Company's findings at the time of its intervention only and within the limits of client's instructions, if any. The Company's sole responsibility is to its Client and this document does not exonerate parties to a transaction from exercising all their rights and obligations under the transaction documents.

No.134, Wu Kung Road, Wuku Industrial Zone, Taipei County, Taiwan /台北縣五股工業區五工路 134 號 f (886-2) 2298-0488

台灣檢驗科技股份有限公司 t (886-2) 2299-3279 www.tw.sgs.com Member of SGS Group



Report No.: EF/2008/C0002 Issue Date: Jan. 12, 2009

Page: 9 of 67

### 2. SYSTEM TEST CONFIGURATION

### 2.1. EUT Configuration

The EUT configuration for testing is installed on RF field strength measurement to meet the Commissions requirement and operating in a manner which intends to maximize its emission characteristics in a continuous normal application.

#### 2.2. EUT Exercise

The EUT (Transmitter) was operated in the engineering mode to fix the Tx frequency that was for the purpose of the measurements.

#### 2.3. Test Procedure

#### 2.3.1 Conducted Emissions

The EUT is a placed on as turn table which is 0.8 m above ground plane. According to the requirements in Section 7 and 13 of ANSI C63.4: 2003. Conducted emissions from the EUT measured in the frequency range between 0.15 MHz and 30MHz using CISPR Quasi-Peak and Average detector mode.

#### 2.3.2 Radiated Emissions

The EUT is a placed on as turn table which is 0.8 m above ground plane. The turn table shall rotate 360 degrees to determine the position of maximum emission level. EUT is set 3m away from the receiving antenna which varied from 1m to 4m to find out the highest emission. And also, each emission was to be maximized by changing the polarization of receiving antenna both horizontal and vertical. In order to find out the max, emission, the relative positions of this hand-held transmitter (EUT) was rotated through three orthogonal axes and measurement procedures for electric field radiated emissions above 1 GHz the EUT measurement is to be made "while keeping the antenna in the 'cone of radiation' from that area and pointed at the area both in azimuth and elevation, with polarization oriented for maximum response." is still within the 3dB illumination BW of the measurement antenna. according to the requirements in Section 8 and 13 and Subclause 8.3.1.2 of ANSI C63.4: 2003.

Unless otherwise stated the results shown in this test report refer only to the sample(s) tested and such sample(s) are retained for 90 days only. This test report cannot be reproduced, except in full, without prior written permission of the Company. 除非另有說明,此報告結果僅對測試之樣品負責,同時此樣品僅保留90天。本報告未經本公司書面許可,不可部份複製。 This document is issued by the Company subject to its General Conditions of Service (<u>www.sgs.com/terms and conditions.htm</u>) and Terms and Conditions for Electronic Documents (www.sgs.com/terms\_e-document.htm). Attention is drawn to the limitations of liability, indemnification and jurisdictional issues established therein. Even if printed this electronic document is to be treated as an original within the meaning of UCP 600 article 20b. The authenticity of this document may be verified at <a href="www.sgsonsite.com/authentication">www.sgsonsite.com/authentication</a>. Any holder of this document is advised that information contained hereon reflects the Company's findings at the time of its intervention only and within the limits of client's instructions, if any. The Company's sole responsibility is to its Client and this document does not exonerate parties to a transaction from exercising all their rights and obligations under the transaction documents.

No.134, Wu Kung Road, Wuku Industrial Zone, Taipei County, Taiwan /台北縣五股工業區五工路 134 號 f (886-2) 2298-0488

台灣檢驗科技股份有限公司 t (886-2) 2299-3279

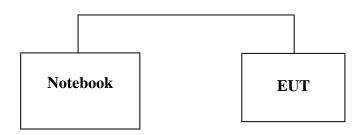


Report No.: EF/2008/C0002 Issue Date: Jan. 12, 2009

Page: 10 of 67

## 2.4. Configuration of Tested System

Fig. 2-1 AC Power line and Radiated Emission Configuration



**Table 2-1 Equipment Used in Tested System** 

Item	Equipment	Mfr/Brand	Model/ Type No.	Series No.	Data Cable	Power Cord
1	Notebook	IBM	T43	L3LHHN6	Shielded	Un-shielded
2	BT Software	N/A	BT Test	N/A	N/A	N/A

Unless otherwise stated the results shown in this test report refer only to the sample(s) tested and such sample(s) are retained for 90 days only. This test report cannot be reproduced, except in full, without prior written permission of the Company. 除非另有說明,此報告結果僅對測試之樣品負責,同時此樣品僅保留90天。本報告未經本公司書面許可,不可部份複製。 This document is issued by the Company subject to its General Conditions of Service (<a href="www.sgs.com/terms">www.sgs.com/terms</a> and conditions.htm) and Terms and Conditions for Electronic Documents (<a href="www.sgs.com/terms\_e-document.htm">www.sgs.com/terms\_e-document.htm</a>). Attention is drawn to the limitations of liability, indemnification and jurisdictional issues established therein. Even if printed this electronic document is to be treated as an original within the meaning of UCP 600 article 20b. The authenticity of this document may be verified at <a href="www.sgs.sonsite.com/authentication">www.sgs.sonsite.com/authentication</a>. Any holder of this document is advised that information contained hereon reflects the Company's findings at the time of its intervention only and within the limits of client's instructions, if any. The Company's sole responsibility is to its Client and this document does not excensible parties to a transaction from exercising all their rights and obligations under the transaction documents.

SGS Taiwan Ltd. No.134, Wu Kung Road, Wuku Industrial Zone, Taipei County, Taiwan / 台北縣五股工業區五工路 134 號

台灣檢驗科技股份有限公司

t (886-2) 2299-3279

f (886-2) 2298-0488



Report No.: EF/2008/C0002 Issue Date: Jan. 12, 2009

Page: 11 of 67

### 3. SUMMARY OF TEST RESULTS

FCC Rules	Description Of Test	Result
§15.207(a)	Conducted Emission	Compliant
§15.247(b)(1)	Peak Output Power	Compliant
§15.247(a)	20dB Bandwidth	No Limit
§15.247I	100 KHz Bandwidth Of Fre-	Compliant
	quency Band Edges	
§15.209(a) (f)	Spurious Emission	Compliant
§15.247(a)(1)	Frequency Separation	Compliant
§15.247(a)(1)(iii)	Number of hopping frequency	Compliant
§15.247(a)(1)(iii)	Time of Occupancy	Compliant
§15.247	Peak Power Density	Compliant
§15.203,	Antenna Requirement	Compliant
§15.247(b)(4)(i)		

### 4. DESCRIPTION OF TEST MODES

The EUT has been tested under operating condition.

Test program used to control the EUT for staying in continuous transmitting and receiving mode is programmed.

Channel low (2402MHz) · mid (2441MHz) and high (2480MHz) with highest data rate are chosen for full testing.

The Radiated Spurious Emission was performed at X. Y. and Z. axle. The worst case Y axle was reported.



Report No.: EF/2008/C0002 **Issue Date: Jan. 12, 2009** 

Page: 12 of 67

#### 5. CONDUCTED EMISSION TEST

### 5.1. Standard Applicable

According to §15.207. frequency within 150KHz to 30MHz shall not exceed the limit table as below.

Frequency range	Limits dB(uV)	
MHz	Quasi-peak	Average
0.15 to 0.50	66 to 56	56 to 46
0.50 to 5	56	46
5 to 30	60	50

#### Note

### 5.2. EUT Setup

- 1. The conducted emission tests were performed in the test site, using the setup in accordance with the ANSI C63.4: 2003.
- 2. The EUT was plug-in the AC/DC Power adapter. The host system was placed on the center of the back edge on the test table. The peripherals was placed on the side of the host PC system. The rear of the EUT and peripherals were placed flushed with the rear of the tabletop.
- 3. The spacing between the peripherals was 10 centimeters.
- 4. External I/O cables were draped along the edge of the test table and bundle when necessary.
- 5. The host system was connected with 110Vac/60Hz power source.

#### **5.3.** Measurement Procedure

- 1. The EUT was placed on a table which is 0.8m above ground plane.
- 2. Maximum procedure was performed on the six highest emissions to ensure EUT compliance.
- 3. Repeat above procedures until all frequency measured were complete.

Unless otherwise stated the results shown in this test report refer only to the sample(s) tested and such sample(s) are retained for 90 days only. This test report cannot be reproduced, except in full, without prior written permission of the Company. 除非另有說明,此報告結果僅對測試之樣品負責,同時此樣品僅保留90天。本報告未經本公司書面許可,不可部份複製。 This document is issued by the Company subject to its General Conditions of Service (<u>www.sgs.com/terms and conditions.htm</u>) and Terms and Conditions for Electronic Documents (www.sgs.com/terms\_e-document.htm). Attention is drawn to the limitations of liability, indemnification and jurisdictional issues established therein. Even if printed this electronic document is to be treated as an original within the meaning of UCP 600 article 20b. The authenticity of this document may be verified at <a href="www.sgsonsite.com/authentication">www.sgsonsite.com/authentication</a>. Any holder of this document is advised that information contained hereon reflects the Company's findings at the time of its intervention only and within the limits of client's instructions, if any. The Company's sole responsibility is to its Client and this document does not exonerate parties to a transaction from exercising all their rights and obligations under the transaction documents.

<sup>1.</sup> The lower limit shall apply at the transition frequencies

<sup>2.</sup> The limit decreases linearly with the logarithm of the frequency in the range 0.15 MHz to 0.50 MHz.



Report No.: EF/2008/C0002 Issue Date: Jan. 12, 2009

Page: 13 of 67

### 5.4. Measurement Equipment Used:

Conducted Emission Test Site						
EQUIPMENT MFR MODEL SERIAL LAS				LAST	CAL DUE.	
TYPE		NUMBER	NUMBER	CAL.		
EMI Test Receiver	R&S	ESCS30	828985/004	09/15/2007	09/14/2008	
LISN	Rolf-Heine	NNB-2/16Z	99012	02/18/2008	02/17/2009	
LISN	FCC	FCC-LISN-50/250-25-2-01	04034	02/18/2008	02/17/2009	
Coaxial Cables	N/A	WK CE Cable	N/A	10/30/2007	10/29/2008	

#### 5.5. Measurement Result

The initial step in collecting conducted data is a spectrum analyzer peak scan of the measurement range. Significant peaks are then marked as shown on the following data page, and these signals are then quasi-peaked.

SGS Taiwan Ltd. No.134, Wu Kung Road, Wuku Industrial Zone, Taipei County, Taiwan /台北縣五股工業區五工路 134 號

台灣檢驗科技股份有限公司

t (886-2) 2299-3279 f (886-2) 2298-0488



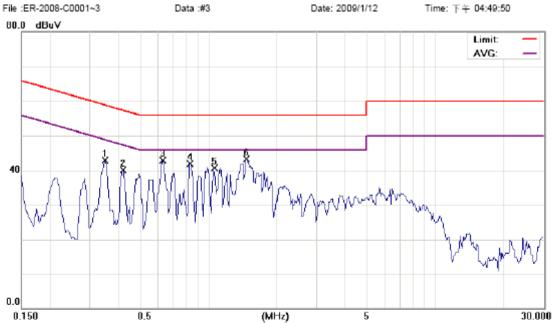
Report No.: EF/2008/C0002 Issue Date: Jan. 12, 2009

Page: 14 of 67

### AC POWER LINE CONDUCTED EMISSION TEST DATA

Operation Mode:	Bluetooth Operating			Test Date:	Jan. 12, 2009
Temperature:	23	Humidity:	69%	Test By:	Brian





Site SGS CONDUCTED #1

Limit: CISPR22/11 Class B Conduction(QP)

EUT: SUPERTOOTH BTMOTOF4

M/N: BTMOTOF4 Note: Charger Mode

Phase:	L1	Temperature: 23 °C
Power:	AC 120V/60Hz	Humidity: 59 %
Distance	-	Air Pressure: hpa

No. Mk.	Freq.	Reading Level	Factor	Measure- ment	Limit	Over		
	MHz	dBuV	dB	dBuV	dBuV	dB	Detector	Comment
1	0.3500	42.80	0.11	42.91	58.96	-16.05	peak	
2	0.4200	40.00	0.08	40.08	57.45	-17.37	peak	
3	0.6300	42.79	0.05	42.84	56.00	-13.16	peak	
4	0.8300	41.94	0.05	41.99	56.00	-14.01	peak	
5	1.0600	40.76	0.04	40.80	56.00	-15.20	peak	
6 *	1.4700	43.21	0.04	43.25	56.00	-12.75	peak	

Unless otherwise stated the results shown in this test report refer only to the sample(s) tested and such sample(s) are retained for 90 days only. This test report cannot be reproduced, except in full, without prior written permission of the Company. 除非另有說明,此報告結果僅對測試之樣品負責,同時此樣品僅保留90天。本報告未經本公司書面計可,不可部份複製。 This document is issued by the Company subject to its General Conditions of Service (<a href="www.sgs.com/terms">www.sgs.com/terms</a> and conditions, htm) and Terms and Conditions for Electronic Documents (<a href="www.sgs.com/terms\_e-document.htm">www.sgs.com/terms\_e-document.htm</a>). Attention is drawn to the limitations of liability, indemnification and jurisdictional issues established therein. Even if printed this electronic document is to be treated as an original within the meaning of UCP 600 article 20b. The authenticity of this document may be verified at <a href="www.sgs.com/authentication">www.sgs.com/authentication</a>, Any holder of this document is advised that information contained hereon reflects the Company's findings at the time of its intervention only and within the limits of client's instructions, if any. The Company's sole responsibility is to its Client and this document does not excensely apriled that the first and obligations under the transaction documents.

 SGS Taiwan Ltd.
 No.134, Wu Kung Road, Wuku Industrial Zone, Taipei County, Taiwan /台北縣五股工業區五工路 134 號 t (886-2) 2299-3279
 f (886-2) 2298-0488
 www.tw.sgs.com



Report No.: EF/2008/C0002 Issue Date: Jan. 12, 2009

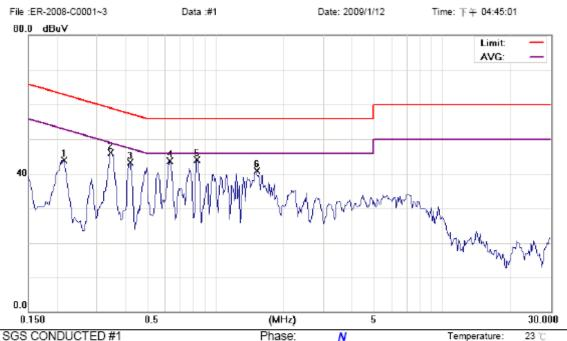
Page: 15 of 67

Humidity:

Air Pressure:

59 %

#### Conducted Emission Measurement



Site SGS CONDUCTED #1

0.8300

1.5200

44.01

40.79

0.04

0.03

44.05

40.82

Limit: CISPR22/11 Class B Conduction(QP)

EUT: SUPERTOOTH BTMOTOF4

M/N: BTMOTOF4 Note: Charger Mode

5

6

No. Mk.	Freq.	Reading Level	Factor	Measure- ment	Limit	Over		
	MHz	dBuV	dB	dBuV	dBuV	dB	Detector	Comment
1	0.2150	43.74	0.14	43.88	63.01	-19.13	peak	
2	0.3450	46.06	0.10	46.16	59.08	-12.92	peak	
3	0.4200	43.22	0.07	43.29	57.45	-14.16	peak	
4	0.6300	43.59	0.04	43.63	56.00	-12.37	peak	

56.00

56.00

-11.95

-15.18

peak

peak

Power:

Distance:

AC 120V/60Hz

Unless otherwise stated the results shown in this test report refer only to the sample(s) tested and such sample(s) are retained for 90 days only. This test report cannot be reproduced, except in full, without prior written permission of the Company. 除非另有說明,此報告結果僅對測試之樣品負責,同時此樣品僅保留90天。本報告未經本公司書面許可,不可部份複製。
This document is issued by the Company subject to its General Conditions of Service (<a href="https://www.sgs.com/terms">www.sgs.com/terms</a> and conditions.htm) and Terms and Conditions for Electronic Documents (www.sgs.com/terms\_e-document.htm). Attention is drawn to the limitations of liability, indemnification and jurisdictional issues established therein. Even if printed this electronic document is to be treated as an original within the meaning of UCP 600 article 20b. The authenticity of this document may be verified at <a href="www.sgsonsite.com/authentication">www.sgsonsite.com/authentication</a>. Any holder of this document is advised that information contained hereon reflects the Company's findings at the time of its intervention only and within the limits of client's instructions, if any. The Company's sole responsibility is to its Client and this document does not exonerate parties to a transaction from exercising all their rights and obligations under the transaction documents.

No.134, Wu Kung Road, Wuku Industrial Zone, Taipei County, Taiwan /台北縣五股工業區五工路 134 號 t (886-2) 2299-3279

台灣檢驗科技股份有限公司

f (886-2) 2298-0488



Report No.: EF/2008/C0002 **Issue Date: Jan. 12, 2009** 

Page: 16 of 67

#### PEAK OUTPUT POWER MEASUREMENT **6.**

### 6.1. Standard Applicable

For frequency hopping systems operating in the 2400-2483.5 MHz band employing at least 75 hopping channels, and all frequency hopping systems in the 5725-5850MHz band: 1Watt. For all other frequency hopping systems in the 2400 – 2483.5MHz band: 0.125 Watts.

### **6.2.** Measurement Procedure

- 1. Place the EUT on the table and set it in transmitting mode.
- 2. Remove the antenna from the EUT and then connect a low loss RF cable from the antenna port to the power meter or spectrum. (Channel power function, RBW, VBW = 1MHz)
- 3. Record the max. reading.
- 4. Repeat above procedures until all frequency measured were complete.

### 6.3. Measurement Result

#### BDR mode:

Frequency (MHz)	Reading Power (dBm)	Cable Loss	Output Power (dBm)	Output Power (W)	Limit (W)
2402.00	6.97	0.00	6.97	0.00498	1
2441.00	6.51	0.00	6.51	0.00448	1
2480.00	7.00	0.00	7.00	0.00501	1

#### EDR mode:

Frequency (MHz)	Reading Power (dBm)	Cable Loss	Output Power (dBm)	Output Power (W)	Limit (W)
2402.00	6.38	0.00	6.38	0.00435	0.125
2441.00	5.79	0.00	5.79	0.00379	0.125
2480.00	5.72	0.00	5.72	0.00373	0.125

NOTE: offset: 0.5dB

Unless otherwise stated the results shown in this test report refer only to the sample(s) tested and such sample(s) are retained for 90 days only. This test report cannot be reproduced, except in full, without prior written permission of the Company. 除非另有說明,此報告結果僅對測試之樣品負責,同時此樣品僅保留90天。本報告未經本公司書面許可,不可部份複製。 This document is issued by the Company subject to its General Conditions of Service (<u>www.sgs.com/terms and conditions.htm</u>) and Terms and Conditions for Electronic Documents (www.sgs.com/terms\_e-document.htm). Attention is drawn to the limitations of liability, indemnification and jurisdictional issues established therein. Even if printed this electronic document is to be treated as an original within the meaning of UCP 600 article 20b. The authenticity of this document may be verified at <a href="www.sgsonsite.com/authentication">www.sgsonsite.com/authentication</a>. Any holder of this document is advised that information contained hereon reflects the Company's findings at the time of its intervention only and within the limits of client's instructions, if any. The Company's sole responsibility is to its Client and this document does not exonerate parties to a transaction from exercising all their rights and obligations under the transaction documents.

No.134, Wu Kung Road, Wuku Industrial Zone, Taipei County, Taiwan /台北縣五股工業區五工路 134 號 t (886-2) 2299-3279 f (886-2) 2298-0488 www.tw.sgs.com



Report No.: EF/2008/C0002 Issue Date: Jan. 12, 2009

Page: 17 of 67

### **6.4.** Measurement Equipment Used:

With Medical Education Court										
Conducted Emission Test Site										
EQUIPMENT TYPE	MFR	MODEL NUMBER	SERIAL NUMBER	LAST CAL.	CAL DUE.					
Spectrum Analyzer	Agilent	E4446A	MY43360126	04/19/2008	04/18/2010					
Spectrum Analyzer	Agilent	E7405A	US41160416	07/04/2008	07/03/2009					
Spectrum Analyzer	R&S	FSP 40	100034	02/22/2008	02/21/2009					
Low Loss Cable	HUBER+SUHNER	SUCOFLEX 104PEA	N/A	01/05/2008	01/04/2009					
Attenuator	Mini-Circuit	BW-S6W5	N/A	07/05/2008	07/04/2009					

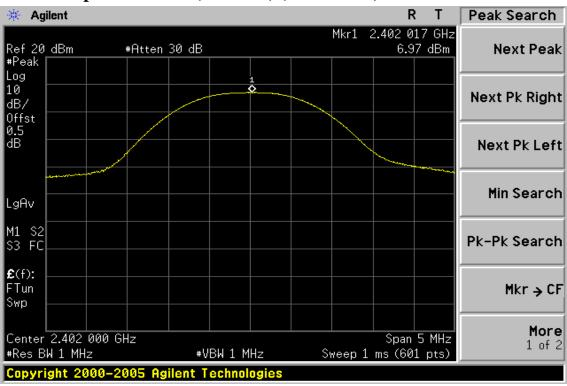
No.134, Wu Kung Road, Wuku Industrial Zone, Taipei County, Taiwan/台北縣五股工業區五工路 134 號 f (886-2) 2298-0488 www.tw.sgs.com



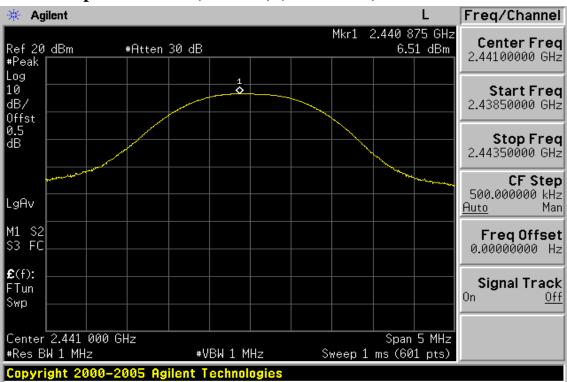
Report No.: EF/2008/C0002 **Issue Date: Jan. 12, 2009** 

Page: 18 of 67

### Peak Power Output Data Plot (CH Low) (BDR mode)



# Peak Power Output Data Plot (CH Mid) (BDR mode)



Unless otherwise stated the results shown in this test report refer only to the sample(s) tested and such sample(s) are retained for 90 days only. This test report cannot be reproduced, except in full, without prior written permission of the Company. 除非另有說明,此報告結果僅對測試之樣品負責,同時此樣品僅保留90天。本報告未經本公司書面許可,不可部份複製。 This document is issued by the Company subject to its General Conditions of Service (<u>www.sgs.com/terms and conditions.htm</u>) and Terms and Conditions for Electronic Documents (www.sgs.com/terms\_e-document.htm). Attention is drawn to the limitations of liability, indemnification and jurisdictional issues established therein. Even if printed this electronic document is to be treated as an original within the meaning of UCP 600 article 20b. The authenticity of this document may be verified at <a href="www.sgsonsite.com/authentication">www.sgsonsite.com/authentication</a>. Any holder of this document is advised that information contained hereon reflects the Company's findings at the time of its intervention only and within the limits of client's instructions, if any. The Company's sole responsibility is to its Client and this document does not exonerate parties to a transaction from exercising all their rights and obligations under the transaction documents.

No.134, Wu Kung Road, Wuku Industrial Zone, Taipei County, Taiwan /台北縣五股工業區五工路 134 號 www.tw.sgs.com

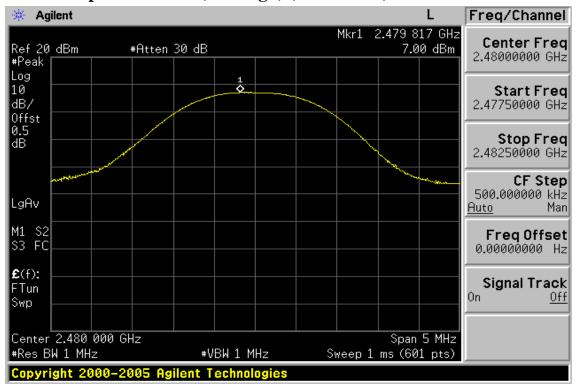
台灣檢驗科技股份有限公司 t (886-2) 2299-3279 f (886-2) 2298-0488



Report No.: EF/2008/C0002 Issue Date: Jan. 12, 2009

Page: 19 of 67

### Peak Power Output Data Plot (CH High) (BDR mode)



Unless otherwise stated the results shown in this test report refer only to the sample(s) tested and such sample(s) are retained for 90 days only. This test report cannot be reproduced, except in full, without prior written permission of the Company. 除非另有說明,此報告結果僅對測試之樣品負責,同時此樣品僅保留90天。本報告未經本公司書面許可,不可部份複製。
This document is issued by the Company subject to its General Conditions of Service (<a href="https://www.sgs.com/terms">www.sgs.com/terms</a> and conditions.htm) and Terms and Conditions for Electronic Documents (www.sgs.com/terms\_e-document.htm). Attention is drawn to the limitations of liability, indemnification and jurisdictional issues established therein. Even if printed this electronic document is to be treated as an original within the meaning of UCP 600 article 20b. The authenticity of this document may be verified at <a href="www.sgsonsite.com/authentication">www.sgsonsite.com/authentication</a>. Any holder of this document is advised that information contained hereon reflects the Company's findings at the time of its intervention only and within the limits of client's instructions, if any. The Company's sole responsibility is to its Client and this document does not exonerate parties to a transaction from exercising all their rights and obligations under the transaction documents.

No.134, Wu Kung Road, Wuku Industrial Zone, Taipei County, Taiwan /台北縣五股工業區五工路 134 號 www.tw.sgs.com

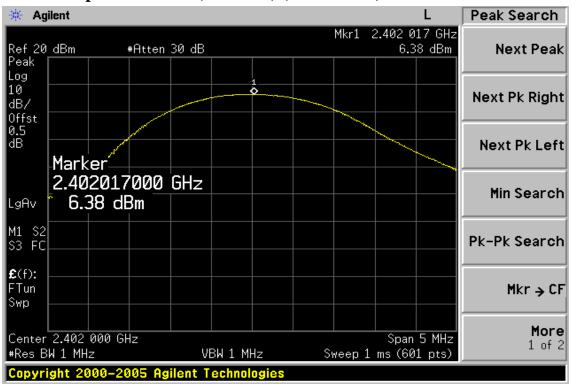
台灣檢驗科技股份有限公司 t (886-2) 2299-3279 f (886-2) 2298-0488



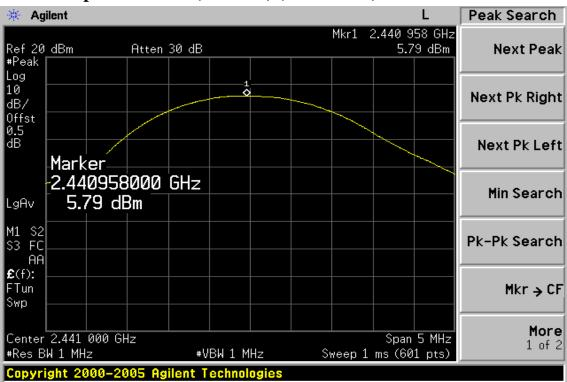
Report No.: EF/2008/C0002 Issue Date: Jan. 12, 2009

Page: 20 of 67

### Peak Power Output Data Plot (CH Low) (EDR mode)



# Peak Power Output Data Plot (CH Mid) (EDR mode)



Unless otherwise stated the results shown in this test report refer only to the sample(s) tested and such sample(s) are retained for 90 days only. This test report cannot be reproduced, except in full, without prior written permission of the Company. 除非另有說明,此報告結果僅對測試之樣品負責,同時此樣品僅保留90天。本報告未經本公司書面許可,不可部份複製。 This document is issued by the Company subject to its General Conditions of Service (<a href="www.sqs.com/terms">www.sqs.com/terms</a> and conditions,htm) and Terms and Conditions for Electronic Documents (<a href="www.sqs.com/terms\_e-document.htm">www.sqs.com/terms\_e-document.htm</a>). Attention is drawn to the limitations of liability, indemnification and jurisdictional issues established therein. Even if printed this electronic document is to be treated as an original within the meaning of UCP 600 article 20b. The authenticity of this document may be verified at <a href="www.sqs.com/authentication">www.sqs.com/authentication</a>. Any holder of this document is advised that information contained hereon reflects the Company's findings at the time of its intervention only and within the limits of client's instructions, if any. The Company's sole responsibility is to its Client and this document does not excensive parties to a transaction from exercising all their rights and obligations under the transaction documents.

aiwan Ltd. No.134, Wu Kung Road, Wuku Industrial Zone, Taipei County, Taiwan /台北縣五股工業區五工路 134 號

台灣檢驗科技股份有限公司

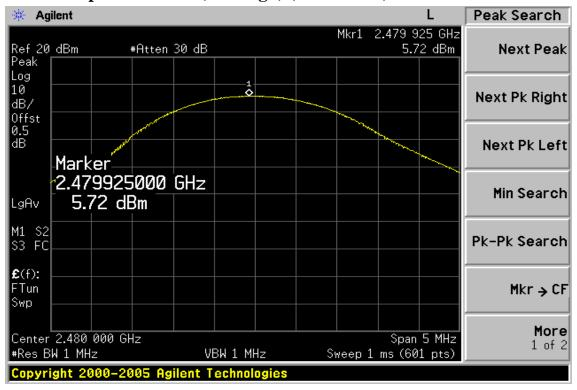
t (886-2) 2299-3279 f (886-2) 2298-0488



Report No.: EF/2008/C0002 Issue Date: Jan. 12, 2009

Page: 21 of 67

### Peak Power Output Data Plot (CH High) (EDR mode)



Unless otherwise stated the results shown in this test report refer only to the sample(s) tested and such sample(s) are retained for 90 days only. This test report cannot be reproduced, except in full, without prior written permission of the Company. 除非另有說明,此報告結果僅對測試之樣品負責,同時此樣品僅保留90天。本報告未經本公司書面許可,不可部份複製。 This document is issued by the Company subject to its General Conditions of Service (<a href="www.sgs.com/terms">www.sgs.com/terms</a> and conditions.htm) and Terms and Conditions for Electronic Documents (<a href="www.sgs.com/terms\_e-document.htm">www.sgs.com/terms\_e-document.htm</a>). Attention is drawn to the limitations of liability, indemnification and jurisdictional issues established therein. Even if printed this electronic document is to be treated as an original within the meaning of UCP 600 article 20b. The authenticity of this document may be verified at <a href="www.sgs.sonsite.com/authentication">www.sgs.sonsite.com/authentication</a>. Any holder of this document is advised that information contained hereon reflects the Company's findings at the time of its intervention only and within the limits of client's instructions, if any. The Company's sole responsibility is to its Client and this document does not excensible parties to a transaction from exercising all their rights and obligations under the transaction documents.

SGS Taiwan Ltd. No.134, Wu Kung Road, Wuku Industrial Zone, Taipei County, Taiwan /台北縣五股工業區五工路 134 號

台灣檢驗科技股份有限公司 t (886-2) 2299-3279 f (886-2) 2298-0488 www.tw.sgs.com Member of SGS Group



Report No.: EF/2008/C0002 **Issue Date: Jan. 12, 2009** 

Page: 22 of 67

### 7. 20dB BAND WIDTH

### 7.1. Standard Applicable

For frequency hopping systems operating in the 2400MHz-2483.5 MHz no limit for 20dB bandwidth.

### 7.2. Measurement Procedure

- 1. Place the EUT on the table and set it in transmitting mode.
- 2. Remove the antenna from the EUT and then connect a low loss RF cable from the antenna port to the spectrum analyzer.
- 3. Set the spectrum analyzer as RBW=10KHz (1 % of Bandwidth.), Span= 3MHz, Sweep=auto
- 4. Mark the peak frequency and –20dB (upper and lower) frequency.
- 5. Repeat above procedures until all frequency measured were complete.

#### 7.3. Measurement Result

#### BDR mode:

СН	20dB Bandwidth
	(MHz)
Lower	0.925
Mid	0.931
Higher	0.933

#### EDR mode:

СН	20dB Bandwidth	2/3 *20dB Bandwidth
	(MHz)	(MHz)
Lower	1.313	0.875
Mid	1.336	0.891
Higher	1.313	0.875

Unless otherwise stated the results shown in this test report refer only to the sample(s) tested and such sample(s) are retained for 90 days only. This test report cannot be reproduced, except in full, without prior written permission of the Company. 除非另有說明,此報告結果僅對測試之樣品負責,同時此樣品僅保留90天。本報告未經本公司書面許可,不可部份複製。 This document is issued by the Company subject to its General Conditions of Service (<u>www.sgs.com/terms and conditions.htm</u>) and Terms and Conditions for Electronic Documents (www.sgs.com/terms\_e-document.htm). Attention is drawn to the limitations of liability, indemnification and jurisdictional issues established therein. Even if printed this electronic document is to be treated as an original within the meaning of UCP 600 article 20b. The authenticity of this document may be verified at <a href="www.sgsonsite.com/authentication">www.sgsonsite.com/authentication</a>. Any holder of this document is advised that information contained hereon reflects the Company's findings at the time of its intervention only and within the limits of client's instructions, if any. The Company's sole responsibility is to its Client and this document does not exonerate parties to a transaction from exercising all their rights and obligations under the transaction documents.

No.134, Wu Kung Road, Wuku Industrial Zone, Taipei County, Taiwan /台北縣五股工業區五工路 134 號 f (886-2) 2298-0488



Report No.: EF/2008/C0002 Issue Date: Jan. 12, 2009

Page: 23 of 67

### 7.4. Measurement Equipment Used:

Conducted Emission Test Site											
EQUIPMENT TYPE	MFR	MODEL NUMBER	SERIAL NUMBER	LAST CAL.	CAL DUE.						
Spectrum Analyzer	Agilent	E4446A	MY43360126	04/19/2008	04/18/2010						
Spectrum Analyzer	Agilent	E7405A	US41160416	07/04/2008	07/03/2009						
Spectrum Analyzer	R&S	FSP 40	100034	02/22/2008	02/21/2009						
Low Loss Cable	HUBER+SUHNER	SUCOFLEX 104PEA	N/A	01/05/2009	01/04/2010						
Attenuator	Mini-Circuit	BW-S6W5	N/A	07/05/2008	07/04/2009						

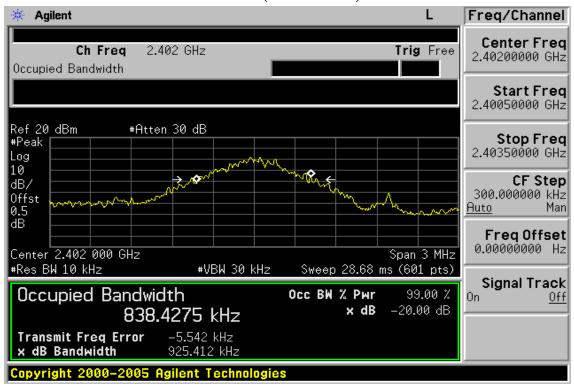
Member of SGS Group



Report No.: EF/2008/C0002 **Issue Date: Jan. 12, 2009** 

Page: 24 of 67

### 20dB Band Width Test Data CH-Low (BDR mode)



### **20dB Band Width Test Data CH-Mid (BDR mode)**



Unless otherwise stated the results shown in this test report refer only to the sample(s) tested and such sample(s) are retained for 90 days only. This test report cannot be reproduced, except in full, without prior written permission of the Company. 除非另有說明,此報告結果僅對測試之樣品負責,同時此樣品僅保留90天。本報告未經本公司書面許可,不可部份複製。 This document is issued by the Company subject to its General Conditions of Service (<u>www.sgs.com/terms and conditions.htm</u>) and Terms and Conditions for Electronic Documents (www.sgs.com/terms\_e-document.htm). Attention is drawn to the limitations of liability, indemnification and jurisdictional issues established therein. Even if printed this electronic document is to be treated as an original within the meaning of UCP 600 article 20b. The authenticity of this document may be verified at <a href="www.sgsonsite.com/authentication">www.sgsonsite.com/authentication</a>. Any holder of this document is advised that information contained hereon reflects the Company's findings at the time of its intervention only and within the limits of client's instructions, if any. The Company's sole responsibility is to its Client and this document does not exonerate parties to a transaction from exercising all their rights and obligations under the transaction documents.

No.134, Wu Kung Road, Wuku Industrial Zone, Taipei County, Taiwan /台北縣五股工業區五工路 134 號 f (886-2) 2298-0488

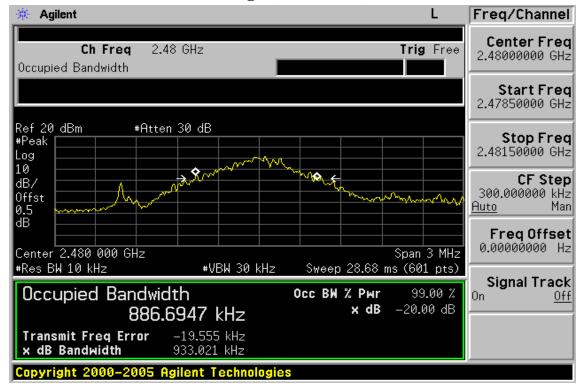
台灣檢驗科技股份有限公司 t (886-2) 2299-3279 www.tw.sgs.com



Report No.: EF/2008/C0002 Issue Date: Jan. 12, 2009

Page: 25 of 67

# 20dB Band Width Test Data CH-High (BDR mode)



Unless otherwise stated the results shown in this test report refer only to the sample(s) tested and such sample(s) are retained for 90 days only. This test report cannot be reproduced, except in full, without prior written permission of the Company. 除非另有說明,此報告結果僅對測試之樣品負責,同時此樣品僅保留90天。本報告未經本公司書面計可,不可部份複製。 This document is issued by the Company subject to its General Conditions of Service (<a href="www.sgs.com/terms">www.sgs.com/terms</a> and conditions, htm) and Terms and Conditions for Electronic Documents (<a href="www.sgs.com/terms\_e-document.htm">www.sgs.com/terms\_e-document.htm</a>). Attention is drawn to the limitations of liability, indemnification and jurisdictional issues established therein. Even if printed this electronic document is to be treated as an original within the meaning of UCP 600 article 20b. The authenticity of this document may be verified at <a href="www.sgs.com/authentication">www.sgs.com/authentication</a>, Any holder of this document is advised that information contained hereon reflects the Company's findings at the time of its intervention only and within the limits of client's instructions, if any. The Company's sole responsibility is to its Client and this document does not excensely apriled that the first and obligations under the transaction documents.

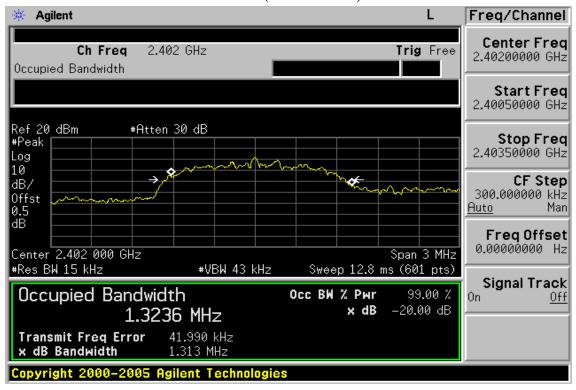
Member of SGS Group



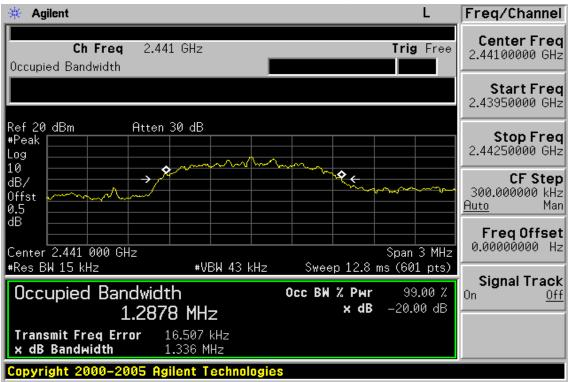
Report No.: EF/2008/C0002 **Issue Date: Jan. 12, 2009** 

Page: 26 of 67

### **20dB Band Width Test Data CH-Low (EDR mode)**



### **20dB Band Width Test Data CH-Mid (EDR mode)**



Unless otherwise stated the results shown in this test report refer only to the sample(s) tested and such sample(s) are retained for 90 days only. This test report cannot be reproduced, except in full, without prior written permission of the Company. 除非另有說明,此報告結果僅對測試之樣品負責,同時此樣品僅保留90天。本報告未經本公司書面許可,不可部份複製。 This document is issued by the Company subject to its General Conditions of Service (<u>www.sgs.com/terms and conditions.htm</u>) and Terms and Conditions for Electronic Documents (www.sgs.com/terms\_e-document.htm). Attention is drawn to the limitations of liability, indemnification and jurisdictional issues established therein. Even if printed this electronic document is to be treated as an original within the meaning of UCP 600 article 20b. The authenticity of this document may be verified at <a href="www.sgsonsite.com/authentication">www.sgsonsite.com/authentication</a>. Any holder of this document is advised that information contained hereon reflects the Company's findings at the time of its intervention only and within the limits of client's instructions, if any. The Company's sole responsibility is to its Client and this document does not exonerate parties to a transaction from exercising all their rights and obligations under the transaction documents.

No.134, Wu Kung Road, Wuku Industrial Zone, Taipei County, Taiwan /台北縣五股工業區五工路 134 號 www.tw.sgs.com

台灣檢驗科技股份有限公司 t (886-2) 2299-3279 f (886-2) 2298-0488



Report No.: EF/2008/C0002 Issue Date: Jan. 12, 2009

Page: 27 of 67

# 20dB Band Width Test Data CH-High (EDR mode)



Unless otherwise stated the results shown in this test report refer only to the sample(s) tested and such sample(s) are retained for 90 days only. This test report cannot be reproduced, except in full, without prior written permission of the Company. 除非另有說明,此報告結果僅對測試之樣品負責,同時此樣品僅保留90天。本報告未經本公司書面計可,不可部份複製。 This document is issued by the Company subject to its General Conditions of Service (<a href="www.sgs.com/terms">www.sgs.com/terms</a> and conditions, htm) and Terms and Conditions for Electronic Documents (<a href="www.sgs.com/terms\_e-document.htm">www.sgs.com/terms\_e-document.htm</a>). Attention is drawn to the limitations of liability, indemnification and jurisdictional issues established therein. Even if printed this electronic document is to be treated as an original within the meaning of UCP 600 article 20b. The authenticity of this document may be verified at <a href="www.sgs.com/authentication">www.sgs.com/authentication</a>, Any holder of this document is advised that information contained hereon reflects the Company's findings at the time of its intervention only and within the limits of client's instructions, if any. The Company's sole responsibility is to its Client and this document does not excensely apriled that the first and obligations under the transaction documents.

Member of SGS Group



Report No.: EF/2008/C0002 Issue Date: Jan. 12, 2009

Page: 28 of 67

#### 8. 100KHz BANDWIDTH OF BAND EDGES MEASUREMENT

### 8.1. Standard Applicable

According to §15.247(c), in any 100 KHz bandwidth outside the frequency bands in which the spread spectrum intentional radiator in operating, the radio frequency power that is produced by the intentional radiator shall be at least 20dB below that in the 100KHz bandwidth within the band that contains the highest level of the desired power, In addition, radiated emissions which fall in the restricted bands, as defined in §15.205(a), must also comply with the radiated emission limits specified in 15.209(a).

### 8.2. Measurement Procedure

- 1. Place the EUT on the table and set it in transmitting mode.
- 2. Remove the antenna from the EUT and then connect a low loss RF cable from the antenna port to the spectrum analyzer.
- 3. Set center frequency of spectrum analyzer = operating frequency.
- 4. Set the spectrum analyzer as RBW, VBW=100KHz, Span=25MHz, Sweep = auto
- 5. Mark Peak, 2.390GHz and 2.4835GHz and record the max. level.
- 6. Repeat above procedures until all frequency measured were complete.
- 7. Radiated Emission refer to section 9.

#### 8.3. Measurement Result

Refer to attach spectrum analyzer data chart.

#### **8.4.** Measurement Equipment Used:

A A											
Conducted Emission Test Site											
EQUIPMENT	MFR	MODEL	SERIAL	LAST	CAL DUE.						
ТҮРЕ		NUMBER	NUMBER	CAL.							
Spectrum Analyzer	Agilent	E4446A	MY43360126	04/19/2008	04/18/2010						
Spectrum Analyzer	Agilent	E7405A	US41160416	07/04/2008	07/03/2009						
Spectrum Analyzer	R&S	FSP 40	100034	02/22/2008	02/21/2009						
Low Loss Cable	HUBER+SUHNER	SUCOFLEX 104PEA	N/A	01/05/2009	01/04/2010						
Attenuator	Mini-Circuit	BW-S6W5	N/A	07/05/2008	07/04/2009						

Note: Measurement Equipment for radiated emission refers to section 9.

Unless otherwise stated the results shown in this test report refer only to the sample(s) tested and such sample(s) are retained for 90 days only. This test report cannot be reproduced, except in full, without prior written permission of the Company. 除非另有說明,此報告結果僅對測試之樣品負責,同時此樣品僅保留90天。本報告未經本公司書面計可,不可部份複製。 This document is issued by the Company subject to its General Conditions of Service (<a href="https://www.sgs.com/terms">www.sgs.com/terms</a> and conditions.htm) and Terms and Conditions for Electronic Documents (<a href="https://www.sgs.com/terms\_e-document.htm">www.sgs.com/terms\_e-document.htm</a>). Attention is drawn to the limitations of liability, demantication and jurisdictional issues established therein. Even if printed this electronic document is to be treated as an original within the meaning of UCP 600 article 20b. The authenticity of this document may be verified at <a href="https://www.sgs.com/authentication">www.sgs.com/authentication</a>. Any holder of this document is advised that information contained hereon reflects the Company's findings at the time of its intervention only and within the limits of client's instructions, if any. The Company's sole responsibility is to its Client and this document does not except parties to a transaction from exercising all their rights and obligations under the transaction documents.

SGS Taiwan Ltd. No.134, Wu Kung Road, Wuku Industrial Zone, Taipei County, Taiwan /台北縣五股工業區五工路 134 號 技股份有限公司 t (886-2) 2299-3279 f (886-2) 2298-0488 www.tw.sgs.com

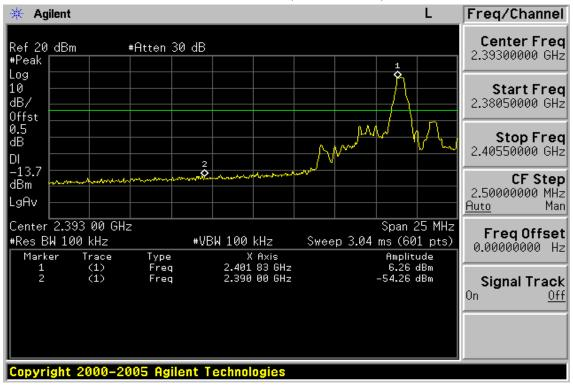
台灣檢驗科技股份有限公司 t (886-2) 2299-327

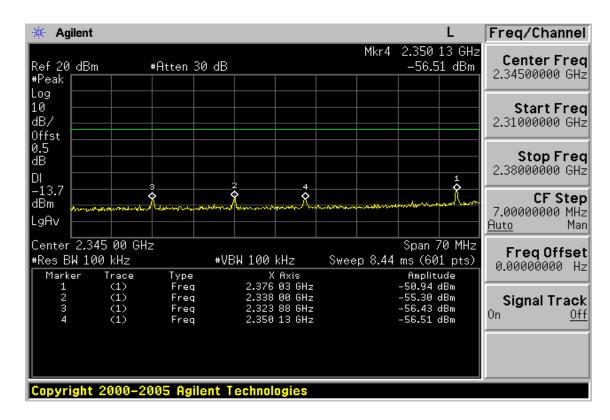


Report No.: EF/2008/C0002 Issue Date: Jan. 12, 2009

Page: 29 of 67

### **Conducted Emission: Test Data CH-Low (BDR mode)**





Unless otherwise stated the results shown in this test report refer only to the sample(s) tested and such sample(s) are retained for 90 days only. This test report cannot be reproduced, except in full, without prior written permission of the Company. 除非另有說明,此報告結果僅對測試之樣品負責,同時此樣品僅保留90天。本報告未經本公司書面計可,不可部份複製。 This document is issued by the Company subject to its General Conditions of Service (<a href="https://www.sgs.com/terms">www.sgs.com/terms</a> and conditions.htm) and Terms and Conditions for Electronic Documents (<a href="https://www.sgs.com/terms\_e-document.htm">www.sgs.com/terms\_e-document.htm</a>). Attention is drawn to the limitations of liability, demantication and jurisdictional issues established therein. Even if printed this electronic document is to be treated as an original within the meaning of UCP 600 article 20b. The authenticity of this document may be verified at <a href="https://www.sgs.com/authentication">www.sgs.com/authentication</a>. Any holder of this document is advised that information contained hereon reflects the Company's findings at the time of its intervention only and within the limits of client's instructions, if any. The Company's sole responsibility is to its Client and this document does not except parties to a transaction from exercising all their rights and obligations under the transaction documents.

SGS Taiwan Ltd. No.134, Wu Kung Road, Wuku Industrial Zone, Taipei County, Taiwan/台北縣五股工業區五工路 134 號

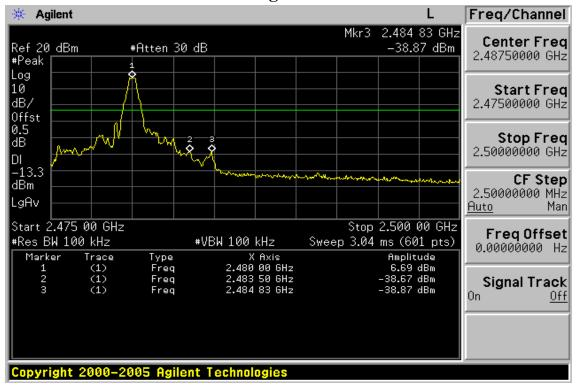
台灣檢驗科技股份有限公司 t (886-2) 2299-3279 f (886-2) 2298-0488 www.tw.sgs.com Member of SGS Group



Report No.: EF/2008/C0002 Issue Date: Jan. 12, 2009

Page: 30 of 67

### **Conducted Emission: Test Data CH-High**



Unless otherwise stated the results shown in this test report refer only to the sample(s) tested and such sample(s) are retained for 90 days only. This test report cannot be reproduced, except in full, without prior written permission of the Company. 除非另有說明,此報告結果僅對測試之樣品負責,同時此樣品僅保留90天。本報告未經本公司書面許可,不可部份複製。
This document is issued by the Company subject to its General Conditions of Service (<a href="https://www.sgs.com/terms">www.sgs.com/terms</a> and conditions.htm) and Terms and Conditions for Electronic Documents (www.sgs.com/terms\_e-document.htm). Attention is drawn to the limitations of liability, indemnification and jurisdictional issues established therein. Even if printed this electronic document is to be treated as an original within the meaning of UCP 600 article 20b. The authenticity of this document may be verified at <a href="www.sgsonsite.com/authentication">www.sgsonsite.com/authentication</a>. Any holder of this document is advised that information contained hereon reflects the Company's findings at the time of its intervention only and within the limits of client's instructions, if any. The Company's sole responsibility is to its Client and this document does not exonerate parties to a transaction from exercising all their rights and obligations under the transaction documents.

No.134, Wu Kung Road, Wuku Industrial Zone, Taipei County, Taiwan /台北縣五股工業區五工路 134 號 t (886-2) 2299-3279 f (886-2) 2298-0488

台灣檢驗科技股份有限公司



Report No.: EF/2008/C0002 Issue Date: Jan. 12, 2009

Page: 31 of 67

**Radiated Emission:** (BDR mode)

Operation Mode TX CH Low Test Date Jan. 10, 2009

Fundamental Frequency 2402 MHz Test By Brian Temperature 25  $^{\circ}\text{C}$  Pol Ver.

-10.76

Humidity 65 %

51.96

	Peak	$\mathbf{AV}$		A ctu	al FS	Peak	$\mathbf{AV}$		
Freq.	Reading	Reading	Ant./CL	Peak	$\mathbf{AV}$	Limit	Limit	Margin	Remark
(MHz)	(dBuV)	(dBuV)	CF(dB)	(dBuV/m)	(dBuV/m)	(dBuV/m)	dBuV/n	<b>n</b> ) ( <b>dB</b> )	
2390.00	49.04		-10.76	38.28		74.00	54.00	-15.72	Peak
Operation	Mode	TX C	CH Low			Test	Date	Jan. 10, 20	009
Fundamen	ital Freque	ncy 2402	MHz			Test	By	Brian	
Temperatu	ıre	25				Pol		Hor.	
Humidity		65 %							
	Peak	$\mathbf{AV}$		A ctu	al FS	Peak	$\mathbf{AV}$		
Freq.	U	Reading		Peak	$\mathbf{AV}$	Limit	Limit	U	Remark
(MHz)	(dBuV)	(dBuV)	CF(dB)	(dBuV/m)	(dBuV/m)	(dBuV/m)	(dBuV/n	(dB)	

41.20

#### Remark:

2390.00

(1) Data of measurement within this frequency range shown "-" in the table above means the reading of emissions are attenuated more than 20dB below the permissible limits or the field strength is too small to be measured.

74.00

54.00

-12.80

Peak

- (2) Radiated emissions measured in frequency above 1000MHz were made with an instrument using Peak detector mode and average detector mode of the emission shown in Actual FS column<sub>o</sub>
- (3) Spectrum Peak Setting: 1GHz-26GHz, RBW=1MHz, VBW=3MHz, Sweep time=200 ms.
- (4) Spectrum AV Setting: 1GHz-26GHz, RBW=1MHz, VBW=10Hz, Sweep time=200 ms.

Unless otherwise stated the results shown in this test report refer only to the sample(s) tested and such sample(s) are retained for 90 days only. This test report cannot be reproduced, except in full, without prior written permission of the Company. 除非另有說明,此報告結果僅對測試之樣品負責,同時此樣品僅保留90天。本報告未經本公司書面許可,不可部份複製。 This document is issued by the Company subject to its General Conditions of Nervice (www.sgs.com/terms and conditions for Electronic Documents (www.sgs.com/terms\_e-document.htm). Attention is drawn to the limitations of liability, indemnification and jurisdictional issues established therein. Even if printed this electronic document is to be treated as an original within the meaning of UCP 600 article 20b. The authenticity of this document may be verified at <a href="https://www.sgs.onsite.com/authentication">www.sgs.onsite.com/authentication</a>. Any holder of this document is advised that information contained hereon reflects the Company's findings at the time of its intervention only and within the limits of client's instructions, if any. The Company's sole responsibility is to its Client and this document does not exonerate parties to a transaction from exercising all their rights and obligations under the transaction documents.

 SGS Taiwan Ltd.
 No.134, Wu Kung Road, Wuku Industrial Zone, Taipei County, Taiwan /台北縣五股工業區五工路 134 號 t (886-2) 2299-3279
 f (886-2) 2298-0488
 www.tw.sgs.com



Report No.: EF/2008/C0002 Issue Date: Jan. 12, 2009

Page: 32 of 67

**Radiated Emission:** (BDR mode)

Operation Mode TX CH High Test Date Jan. 10, 2009

Fundamental Frequency 2480 MHz Test By Brian Temperature 25 Pol Ver.

Humidity 65 %

	Peak	$\mathbf{AV}$		Actu	al FS	Peak	$\mathbf{AV}$		
Freq.	Reading	Reading	Ant./CL	Peak	$\mathbf{AV}$	Limit	Limit	Margin	Remark
(MHz)	(dBuV)	(dBuV)	CF(dB)	(dBuV/m)	(dBuV/m)	(dBuV/m)	dBuV/m	( <b>dB</b> )	
2483.50	58.01		-10.46	47.55		74.00	54.00	-6.45	Peak
Operation	Mode	TX C	CH High			Test	Date	Jan. 10, 20	009
Fundamen	tal Freque	ncy 2480	MHz			Test	By	Brian	
Temperatu	ire	25				Pol		Hor.	
Humidity		65 %							

	Peak	$\mathbf{AV}$		A ctu	al FS	Peak	$\mathbf{AV}$		
Freq.	Reading	Reading	Ant./CL	Peak	$\mathbf{AV}$	Limit	Limit	Margin	Remark
(MHz)	(dBuV)	(dBuV)	CF(dB)	(dBuV/m)	(dBuV/m)	(dBuV/m)	(dBuV/m)	(dB)	
2483.50	61.32		-10.46	50.86		74.00	54.00	-3.14	Peak

#### Remark:

- (1) Data of measurement within this frequency range shown "-" in the table above means the reading of emissions are attenuated more than 20dB below the permissible limits or the field strength is too small to be measured.
- (2) Radiated emissions measured in frequency above 1000MHz were made with an instrument using Peak detector mode and average detector mode of the emission shown in Actual FS column<sub>o</sub>
- (3) Spectrum Peak Setting: 1GHz-26GHz, RBW=1MHz, VBW=3MHz, Sweep time=200 ms.
- (4) Spectrum AV Setting: 1GHz-26GHz, RBW=1MHz, VBW=10Hz, Sweep time=200 ms.

Unless otherwise stated the results shown in this test report refer only to the sample(s) tested and such sample(s) are retained for 90 days only. This test report cannot be reproduced, except in full, without prior written permission of the Company. 除非另有說明,此報告結果僅對測試之樣品負責,同時此樣品僅保留90天。本報告未經本公司書面許可,不可部份複製。 This document is issued by the Company subject to its General Conditions of Service (<a href="www.sgs.com/terms">www.sgs.com/terms</a> and conditions.htm) and Terms and Conditions for Electronic Documents (<a href="www.sgs.com/terms\_e-document.htm">www.sgs.com/terms\_e-document.htm</a>). Attention is drawn to the limitations of liability, indemnification and jurisdictional issues established therein. Even if printed this electronic document is to be treated as an original within the meaning of UCP 600 article 20b. The authenticity of this document may be verified at <a href="www.sgs.sonsite.com/authentication">www.sgs.sonsite.com/authentication</a>. Any holder of this document is advised that information contained hereon reflects the Company's findings at the time of its intervention only and within the limits of client's instructions, if any. The Company's sole responsibility is to its Client and this document does not excensible parties to a transaction from exercising all their rights and obligations under the transaction documents.

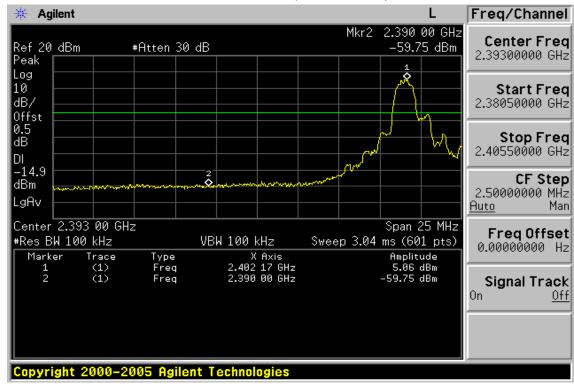
 SGS Taiwan Ltd.
 No.134, Wu Kung Road, Wuku Industrial Zone, Taipei County, Taiwan /台北縣五股工業區五工路 134 號 t (886-2) 2299-3279
 f (886-2) 2298-0488
 www.tw.sgs.com

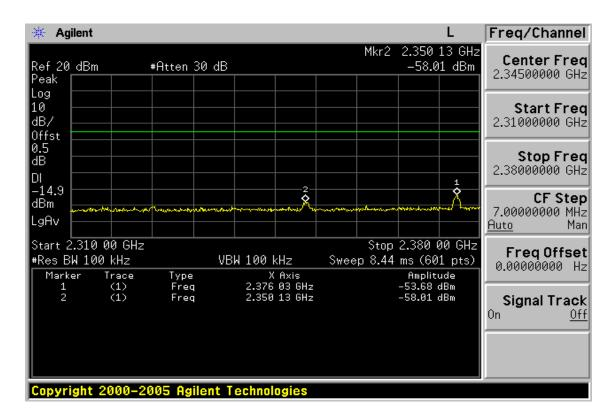


Report No.: EF/2008/C0002 Issue Date: Jan. 12, 2009

Page: 33 of 67

### **Conducted Emission: Test Data CH-Low (EDR mode)**





Unless otherwise stated the results shown in this test report refer only to the sample(s) tested and such sample(s) are retained for 90 days only. This test report cannot be reproduced, except in full, without prior written permission of the Company. 除非另有說明,此報告結果僅對測試之樣品負責,同時此樣品僅保留90天。本報告未經本公司書面許可,不可部份複製。 This document is issued by the Company subject to its General Conditions of Service (<u>www.sgs.com/terms and conditions.htm</u>) and Terms and Conditions for Electronic Documents (www.sgs.com/terms\_e-document.htm). Attention is drawn to the limitations of liability, indemnification and jurisdictional issues established therein. Even if printed this electronic document is to be treated as an original within the meaning of UCP 600 article 20b. The authenticity of this document may be verified at <a href="www.sgsonsite.com/authentication">www.sgsonsite.com/authentication</a>. Any holder of this document is advised that information contained hereon reflects the Company's findings at the time of its intervention only and within the limits of client's instructions, if any. The Company's sole responsibility is to its Client and this document does not exonerate parties to a transaction from exercising all their rights and obligations under the transaction documents.

No.134, Wu Kung Road, Wuku Industrial Zone, Taipei County, Taiwan /台北縣五股工業區五工路 134 號 www.tw.sgs.com

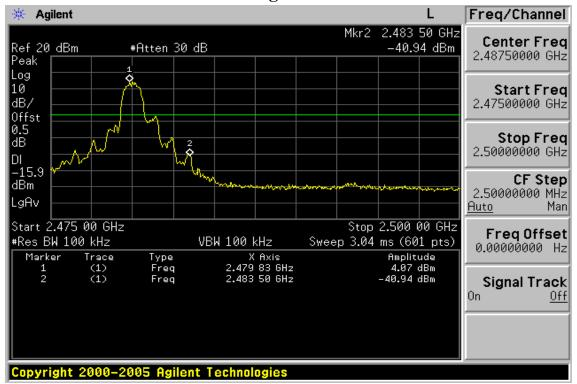
台灣檢驗科技股份有限公司 t (886-2) 2299-3279 f (886-2) 2298-0488



Report No.: EF/2008/C0002 Issue Date: Jan. 12, 2009

Page: 34 of 67

### **Conducted Emission: Test Data CH-High**



Unless otherwise stated the results shown in this test report refer only to the sample(s) tested and such sample(s) are retained for 90 days only. This test report cannot be reproduced, except in full, without prior written permission of the Company. 除非另有說明,此報告結果僅對測試之樣品負責,同時此樣品僅保留90天。本報告未經本公司書面許可,不可部份複製。 This document is issued by the Company subject to its General Conditions of Service (<a href="www.sgs.com/terms">www.sgs.com/terms</a> and conditions.htm) and Terms and Conditions for Electronic Documents (<a href="www.sgs.com/terms\_e-document.htm">www.sgs.com/terms\_e-document.htm</a>). Attention is drawn to the limitations of liability, indemnification and jurisdictional issues established therein. Even if printed this electronic document is to be treated as an original within the meaning of UCP 600 article 20b. The authenticity of this document may be verified at <a href="www.sgs.sonsite.com/authentication">www.sgs.sonsite.com/authentication</a>. Any holder of this document is advised that information contained hereon reflects the Company's findings at the time of its intervention only and within the limits of client's instructions, if any. The Company's sole responsibility is to its Client and this document does not excensible parties to a transaction from exercising all their rights and obligations under the transaction documents.

 SGS Taiwan Ltd.
 No.134, Wu Kung Road, Wuku Industrial Zone, Taipei County, Taiwan /台北縣五股工業區五工路 134 號 t (886-2) 2299-3279
 f (886-2) 2298-0488
 www.tw.sgs.com

Member of SGS Group



Report No.: EF/2008/C0002 Issue Date: Jan. 12, 2009

Page: 35 of 67

**Radiated Emission: (EDR mode)** 

Operation Mode TX CH Low Test Date Jan. 10, 2009

Fundamental Frequency 2402 MHz Test By Brian Temperature 25  $^{\circ}\text{C}$  Pol Ver.

Humidity 65 %

	Peak	$\mathbf{AV}$		A ctu	al FS	Peak	$\mathbf{AV}$		
Freq.	Reading	Reading	Ant./CL	Peak	$\mathbf{AV}$	Limit	Limit	Margin	Remark
(MHz)	(dBuV)	(dBuV)	CF(dB)	(dBuV/m)	(dBuV/m)	(dBuV/m)	(dBuV/n	(dB)	
2390.00	48.37		-10.76	37.61		74.00	54.00	-16.39	Peak
Operation Mode TX CH Low						Test	Date	Jan. 10, 20	009
Fundamental Frequency 2402 MHz				Test			Brian		
Temperatu	ire	25				Pol		Hor.	
Humidity		65 %							
	Peak	$\mathbf{AV}$		A ctu	al FS	Peak	AV		
Freq. (MHz)	Reading (dBuV)	Reading (dBuV)		Peak (dBuV/m)	AV (dBuV/m)	Limit ) (dBuV/m)	Limit (dBuV/n	O	Remark

39.87

Remark	:	

50.63

-10.76

2390.00

(1) Data of measurement within this frequency range shown "-" in the table above means the reading of emissions are attenuated more than 20dB below the permissible limits or the field strength is too small to be measured.

74.00

54.00

Member of SGS Group

-14.13

Peak

- (2) Radiated emissions measured in frequency above 1000MHz were made with an instrument using Peak detector mode and average detector mode of the emission shown in Actual FS column<sub>o</sub>
- (3) Spectrum Peak Setting: 1GHz-26GHz, RBW=1MHz, VBW=3MHz, Sweep time=200 ms.
- (4) Spectrum AV Setting: 1GHz-26GHz, RBW=1MHz, VBW=10Hz, Sweep time=200 ms.

Unless otherwise stated the results shown in this test report refer only to the sample(s) tested and such sample(s) are retained for 90 days only. This test report cannot be reproduced, except in full, without prior written permission of the Company. 除非另有說明,此報告結果僅對測試之樣品負責,同時此樣品僅保留90天。本報告未經本公司書面計可,不可部份複製。 This document is issued by the Company subject to its General Conditions of Service (<a href="https://www.sgs.com/terms">www.sgs.com/terms</a> and conditions.htm) and Terms and Conditions for Electronic Documents (<a href="https://www.sgs.com/terms\_e-document.htm">www.sgs.com/terms\_e-document.htm</a>). Attention is drawn to the limitations of liability, demantication and jurisdictional issues established therein. Even if printed this electronic document is to be treated as an original within the meaning of UCP 600 article 20b. The authenticity of this document may be verified at <a href="https://www.sgs.com/authentication">www.sgs.com/authentication</a>. Any holder of this document is advised that information contained hereon reflects the Company's findings at the time of its intervention only and within the limits of client's instructions, if any. The Company's sole responsibility is to its Client and this document does not except parties to a transaction from exercising all their rights and obligations under the transaction documents.

 SGS Taiwan Ltd.
 No.134, Wu Kung Road, Wuku Industrial Zone, Taipei County, Taiwan /台北縣五股工業區五工路 134 號 t (886-2) 2299-3279
 f (886-2) 2298-0488
 www.tw.sgs.com



Report No.: EF/2008/C0002 Issue Date: Jan. 12, 2009

Page: 36 of 67

**Radiated Emission:** (EDR mode)

Operation Mode TX CH High Test Date Jan. 10, 2009

Fundamental Frequency 2480 MHz Test By Brian Temperature 25 Pol Ver.

Humidity 65 %

	Peak	$\mathbf{AV}$		Actu	al FS	Peak	$\mathbf{AV}$		
Freq.	Reading	Reading	Ant./CL	Peak	$\mathbf{AV}$	Limit	Limit	Margin	Remark
(MHz)	(dBuV)	(dBuV)	CF(dB)	(dBuV/m)	(dBuV/m)	(dBuV/m)	(dBuV/m	( <b>dB</b> )	
2483.50	58.58		-10.46	48.12		74.00	54.00	-5.88	Peak
Operation	Mode	TX C	CH High			Test	Date	Jan. 10, 20	009
Fundamen	tal Freque	ncy 2480	MHz			Test	By	Brian	
Temperature		25				Pol		Hor.	
Humidity		65 %							

	Peak	$\mathbf{AV}$		A ctu	al FS	Peak	$\mathbf{AV}$		
Freq.	Reading	Reading	Ant./CL	Peak	$\mathbf{AV}$	Limit	Limit	Margin	Remark
(MHz)	(dBuV)	(dBuV)	CF(dB)	(dBuV/m)	(dBuV/m	)(dBuV/m)	(dBuV/m)	( <b>dB</b> )	
2483.50	62.23		-10.46	51.77		74.00	54.00	-2.23	Peak

#### Remark:

- (1) Data of measurement within this frequency range shown "-" in the table above means the reading of emissions are attenuated more than 20dB below the permissible limits or the field strength is too small to be measured.
- (2) Radiated emissions measured in frequency above 1000MHz were made with an instrument using Peak detector mode and average detector mode of the emission shown in Actual FS column<sub>o</sub>
- (3) Spectrum Peak Setting: 1GHz-26GHz, RBW=1MHz, VBW=3MHz, Sweep time=200 ms.
- (4) Spectrum AV Setting: 1GHz-26GHz, RBW=1MHz, VBW=10Hz, Sweep time=200 ms.

Unless otherwise stated the results shown in this test report refer only to the sample(s) tested and such sample(s) are retained for 90 days only. This test report cannot be reproduced, except in full, without prior written permission of the Company. 除非另有說明,此報告結果僅對測試之樣品負責,同時此樣品僅保留90天。本報告未經本公司書面許可,不可部份複製。 This document is issued by the Company subject to its General Conditions of Service (<a href="www.sgs.com/terms">www.sgs.com/terms</a> and conditions.htm) and Terms and Conditions for Electronic Documents (<a href="www.sgs.com/terms\_e-document.htm">www.sgs.com/terms\_e-document.htm</a>). Attention is drawn to the limitations of liability, indemnification and jurisdictional issues established therein. Even if printed this electronic document is to be treated as an original within the meaning of UCP 600 article 20b. The authenticity of this document may be verified at <a href="www.sgs.sonsite.com/authentication">www.sgs.sonsite.com/authentication</a>. Any holder of this document is advised that information contained hereon reflects the Company's findings at the time of its intervention only and within the limits of client's instructions, if any. The Company's sole responsibility is to its Client and this document does not excensible parties to a transaction from exercising all their rights and obligations under the transaction documents.

 SGS Taiwan Ltd.
 No.134, Wu Kung Road, Wuku Industrial Zone, Taipei County, Taiwan /台北縣五股工業區五工路 134 號 t (886-2) 2299-3279
 f (886-2) 2298-0488
 www.tw.sgs.com



Report No.: EF/2008/C0002 **Issue Date: Jan. 12, 2009** 

Page: 37 of 67

## 9. SPURIOUS RADIATED EMISSION TEST

# 9.1. Standard Applicable

According to §15.247(c), all other emissions outside these bands shall not exceed the general radiated emission limits specified in §15.209(a). And according to §15.33(a)(1), for an intentional radiator operates below 10GHz, the frequency range of measurements: to the tenth harmonic of the highest fundamental frequency or to 40GHz, whichever is lower.

# 9.2. EUT Setup

- 1. The radiated emission tests were performed in the 3 meter open-test site, using the setup in accordance with the ANSI C63.4: 2003.
- 2. The EUT was put in the front of the test table. The peripherals was placed on the side of the host system. The rear of the EUT and peripherals were placed flushed with the rear of the tabletop.
- 3. The spacing between the peripherals was 10 centimeters.
- 4. External I/O cables were draped along the edge of the test table and bundle when necessary.
- 5. The host PC system was connected with 110Vac/60Hz power source.

### 9.3. Measurement Procedure

- 1. The EUT was placed on a turn table which is 0.8m above ground plane.
- 2. The turn table shall rotate 360 degrees to determine the position of maximum emission level.
- 3. EUT is set 3m away from the receiving antenna which varied from 1m to 4m to find out the highest emissions.
- 4. When measurement procedures for electric field radiated emissions above 1 GHz the EUT measurement is to be made "while keeping the antenna in the 'cone of radiation' from that area and pointed at the area both in azimuth and elevation, with polarization oriented for maximum response." is still within the 3dB illumination BW of the measurement antenna
- 5. Maximum procedure was performed on the six highest emissions to ensure EUT compliance.
- 6. And also, each emission was to be maximized by changing the polarization of receiving antenna both horizontal and vertical.
- 7. Repeat above procedures until all frequency measured were complete.

Unless otherwise stated the results shown in this test report refer only to the sample(s) tested and such sample(s) are retained for 90 days only. This test report cannot be reproduced, except in full, without prior written permission of the Company. 除非另有說明,此報告結果僅對測試之樣品負責,同時此樣品僅保留90天。本報告未經本公司書面許可,不可部份複製。 This document is issued by the Company subject to its General Conditions of Service (<a href="https://www.sgs.com/terms">www.sgs.com/terms</a> and conditions.htm) and Terms and Conditions for Electronic Documents (www.sgs.com/terms\_e-document.htm). Attention is drawn to the limitations of liability, indemnification and jurisdictional issues established therein. Even if printed this electronic document is to be treated as an original within the meaning of UCP 600 article 20b. The authenticity of this document may be verified at <a href="www.sgsonsite.com/authentication">www.sgsonsite.com/authentication</a>. Any holder of this document is advised that information contained hereon reflects the Company's findings at the time of its intervention only and within the limits of client's instructions, if any. The Company's sole responsibility is to its Client and this document does not exonerate parties to a transaction from exercising all their rights and obligations under the transaction documents.

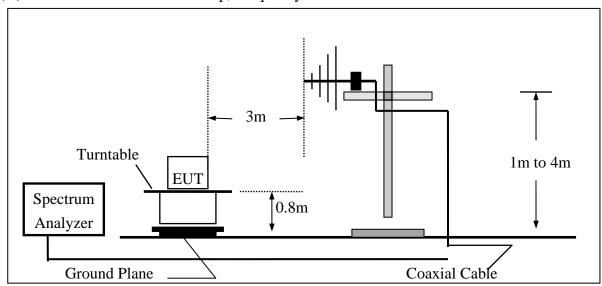


Report No.: EF/2008/C0002 Issue Date: Jan. 12, 2009

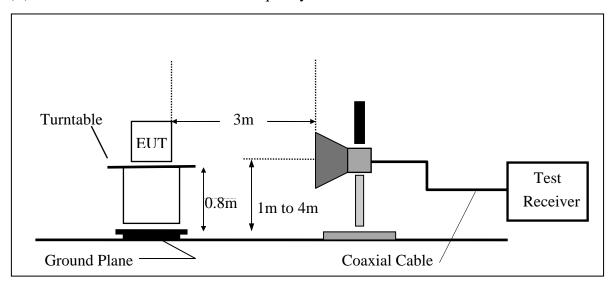
Page: 38 of 67

# 9.4. Test SET-UP (Block Diagram of Configuration)

(A) Radiated Emission Test Set-Up, Frequency Below 1GHz



# (B) Radiated Emission Test Set-UP Frequency Over 1 GHz



Unless otherwise stated the results shown in this test report refer only to the sample(s) tested and such sample(s) are retained for 90 days only. This test report cannot be reproduced, except in full, without prior written permission of the Company. 除非另有說明,此報告結果僅對測試之樣品負責,同時此樣品僅保留90天。本報告未經本公司書面許可,不可部份複製。 This document is issued by the Company subject to its General Conditions of Service (<a href="www.sgs.com/terms">www.sgs.com/terms</a> and conditions.htm) and Terms and Conditions for Electronic Documents (<a href="www.sgs.com/terms\_e-document.htm">www.sgs.com/terms\_e-document.htm</a>). Attention is drawn to the limitations of liability, indemnification and jurisdictional issues established therein. Even if printed this electronic document is to be treated as an original within the meaning of UCP 600 article 20b. The authenticity of this document may be verified at <a href="www.sgs.sonsite.com/authentication">www.sgs.sonsite.com/authentication</a>. Any holder of this document is advised that information contained hereon reflects the Company's findings at the time of its intervention only and within the limits of client's instructions, if any. The Company's sole responsibility is to its Client and this document does not excensible parties to a transaction from exercising all their rights and obligations under the transaction documents.

SGS Taiwan Ltd. No.134, Wu Kung Road, Wuku Industrial Zone, Taipei County, Taiwan /台北縣五股工業區五工路 134 號

台灣檢驗科技股份有限公司

t (886-2) 2299-3279

f (886-2) 2298-0488

www.tw.sgs.com



Report No.: EF/2008/C0002 Issue Date: Jan. 12, 2009

Page: 39 of 67

# **Measurement Equipment Used:**

	966 Chamber								
<b>EQUIPMENT</b>	MFR	MODEL	SERIAL	LAST	CAL DUE.				
TYPE		NUMBER	NUMBER	CAL.					
Spectrum Analyzer	R&S	FSP 40	100034	02/22/2008	02/21/2009				
Spectrum Analyzer	Agilent	E7405A	US41160416	07/04/2007	07/03/2009				
Spectrum Analyzer	Agilent	E4446A	MY43360126	04/19/2008	04/18/2010				
Bilog Antenna	SCHWAZBECK	VULB9160	9160-3158	11/29/2007	11/28/2008				
Horn antenna	Schwarzbeck	BBHA 9120D	9120D-673	05/09/2008	05/10/2010				
Horn antenna	Schwarzbeck	BBHA 9170	184/185	12/31/2007	12/30/2008				
Pre-Amplifier	HP	8447F	3113A06892	01/05/2009	01/04/2010				
Pre-Amplifier	HP	8449B	3008A01973	01/05/2009	01/04/2010				
Turn Table	HD	DT420	N/A	N.C.R	N.C.R				
Antenna Tower	HD	MA240-N	240/657	N.C.R	N.C.R				
Controller	HD	HD100	N/A	N.C.R	N.C.R				
Low Loss Cable HUBER+SUHNE		SUCOFLEX 104PEA-10M	10m	01/05/2009	01/04/2010				
Low Loss Cable	HUBER+SUHNER	SUCOFLEX 104PEA-3M	3m	01/05/2009	01/04/2010				

# 9.6. Field Strength Calculation

The field strength is calculated by adding the Antenna Factor and Cable Factor and subtracting the Amplifier Gain and Duty Cycle Correction Factor(if any) from the measured reading. The basic equation with a sample calculation is as follows:

$$FS = RA + AF + CL - AG$$

Where	FS = Field Strength	CL = Cable Attenuation Factor (Cable Loss)
	RA = Reading Amplitude	AG = Amplifier Gain
	AF = Antenna Factor	

## 9.7. Measurement Result

Refer to attach tabular data sheets.

Unless otherwise stated the results shown in this test report refer only to the sample(s) tested and such sample(s) are retained for 90 days only. This test report cannot be reproduced, except in full, without prior written permission of the Company. 除非另有說明,此報告結果僅對測試之樣品負責,同時此樣品僅保留90天。本報告未經本公司書面許可,不可部份複製。 This document is issued by the Company subject to its General Conditions of Service (<u>www.sgs.com/terms and conditions.htm</u>) and Terms and Conditions for Electronic Documents (www.sgs.com/terms\_e-document.htm). Attention is drawn to the limitations of liability, indemnification and jurisdictional issues established therein. Even if printed this electronic document is to be treated as an original within the meaning of UCP 600 article 20b. The authenticity of this document may be verified at <a href="www.sgsonsite.com/authentication">www.sgsonsite.com/authentication</a>. Any holder of this document is advised that information contained hereon reflects the Company's findings at the time of its intervention only and within the limits of client's instructions, if any. The Company's sole responsibility is to its Client and this document does not exonerate parties to a transaction from exercising all their rights and obligations under the transaction documents.

No.134, Wu Kung Road, Wuku Industrial Zone, Taipei County, Taiwan /台北縣五股工業區五工路 134 號 t (886-2) 2299-3279 www.tw.sgs.com

台灣檢驗科技股份有限公司

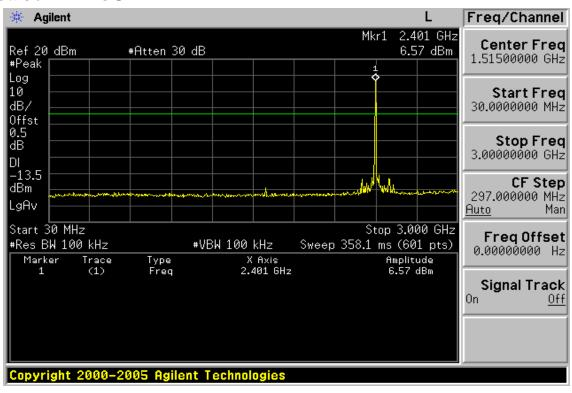
f (886-2) 2298-0488



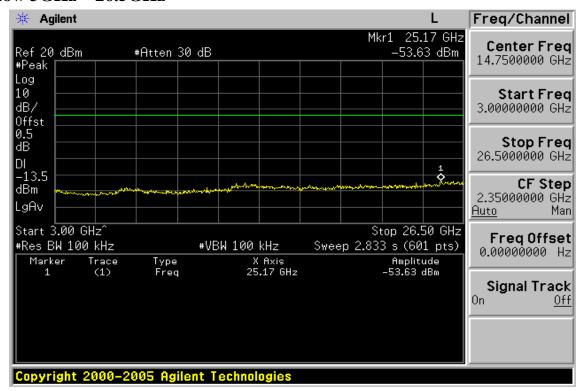
Report No.: EF/2008/C0002 Issue Date: Jan. 12, 2009

Page: 40 of 67

# Conducted Spurious Emission Measurement Result (BDR mode) Ch Low 30MHz – 3GHz



### Ch Low 3GHz – 26.5GHz



Unless otherwise stated the results shown in this test report refer only to the sample(s) tested and such sample(s) are retained for 90 days only. This test report cannot be reproduced, except in full, without prior written permission of the Company. 除非另有說明,此報告結果僅對測試之樣品負責,同時此樣品僅保留90天。本報告未經本公司書面許可,不可部份複製。 This document is issued by the Company subject to its General Conditions of Service (<a href="www.sqs.com/terms">www.sqs.com/terms</a> and conditions,htm) and Terms and Conditions for Electronic Documents (<a href="www.sqs.com/terms\_e-document.htm">www.sqs.com/terms\_e-document.htm</a>). Attention is drawn to the limitations of liability, indemnification and jurisdictional issues established therein. Even if printed this electronic document is to be treated as an original within the meaning of UCP 600 article 20b. The authenticity of this document may be verified at <a href="www.sqs.com/authentication">www.sqs.com/authentication</a>, Any holder of this document is advised that information contained hereon reflects the Company's findings at the time of its intervention only and within the limits of client's instructions, if any. The Company's sole responsibility is to its Client and this document does not excensive parties to a transaction from exercising all their rights and obligations under the transaction documents.

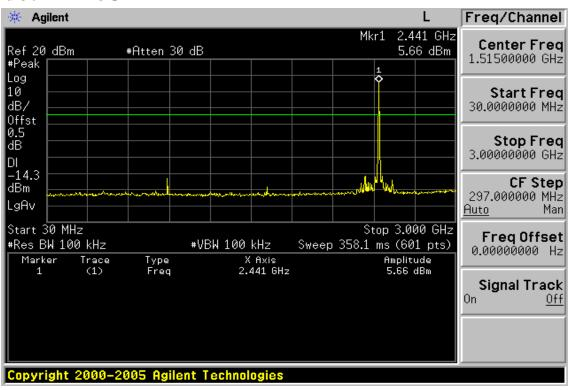
台灣檢驗科技股份有限公司 t (886-2) 2299-3279 f (886-2) 2298-0488 www.tw.sgs.com Member of SGS Group



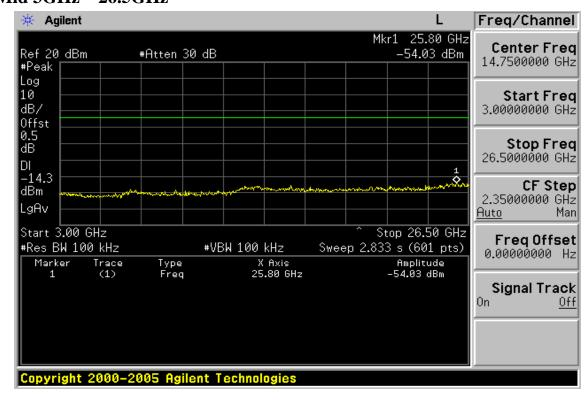
Report No.: EF/2008/C0002 Issue Date: Jan. 12, 2009

Page: 41 of 67

## Ch Mid 30MHz - 3GHz



### Ch Mid 3GHz – 26.5GHz



Unless otherwise stated the results shown in this test report refer only to the sample(s) tested and such sample(s) are retained for 90 days only. This test report cannot be reproduced, except in full, without prior written permission of the Company. 除非另有說明,此報告結果僅對測試之樣品負責,同時此樣品僅保留90天。本報告未經本公司書面計可,不可部份複製。 This document is issued by the Company subject to its General Conditions of Service (<a href="www.sgs.com/terms">www.sgs.com/terms</a> and conditions, htm) and Terms and Conditions for Electronic Documents (<a href="www.sgs.com/terms\_e-document.htm">www.sgs.com/terms\_e-document.htm</a>). Attention is drawn to the limitations of liability, indemnification and jurisdictional issues established therein. Even if printed this electronic document is to be treated as an original within the meaning of UCP 600 article 20b. The authenticity of this document may be verified at <a href="www.sgs.com/authentication">www.sgs.com/authentication</a>, Any holder of this document is advised that information contained hereon reflects the Company's findings at the time of its intervention only and within the limits of client's instructions, if any. The Company's sole responsibility is to its Client and this document does not excensely apriled that the first and obligations under the transaction documents.

SGS Taiwan Ltd. No.134, Wu Kung Road, Wuku Industrial Zone, Taipei County, Taiwan /台北縣五股工業區五工路 134 號

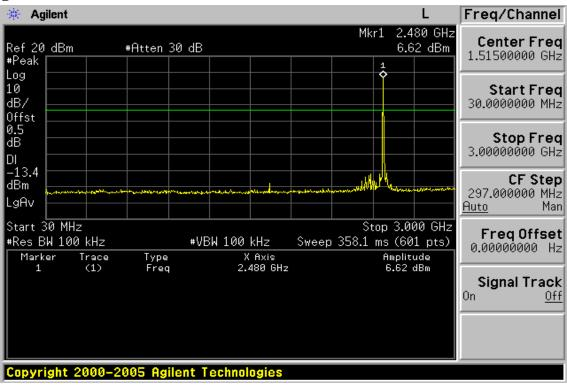
台灣檢驗科技股份有限公司 t (886-2) 2299-3279 f (886-2) 2298-0488 www.tw.sgs.com Member of SGS Group



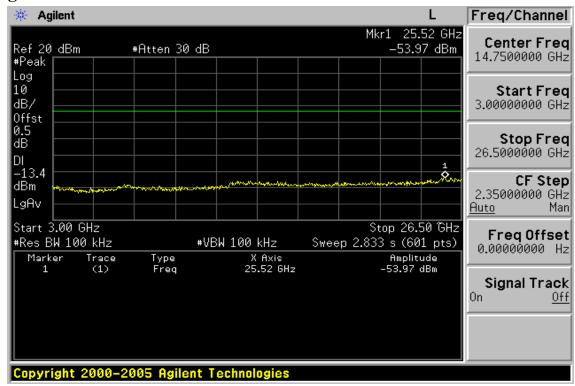
Report No.: EF/2008/C0002 **Issue Date: Jan. 12, 2009** 

Page: 42 of 67

# Ch High 30MHz – 3GHz



# Ch High 3GHz – 26.5GHz



Unless otherwise stated the results shown in this test report refer only to the sample(s) tested and such sample(s) are retained for 90 days only. This test report cannot be reproduced, except in full, without prior written permission of the Company. 除非另有說明,此報告結果僅對測試之樣品負責,同時此樣品僅保留90天。本報告未經本公司書面許可,不可部份複製。
This document is issued by the Company subject to its General Conditions of Service (<a href="https://www.sgs.com/terms">www.sgs.com/terms</a> and conditions.htm) and Terms and Conditions for Electronic Documents (www.sgs.com/terms\_e-document.htm). Attention is drawn to the limitations of liability, indemnification and jurisdictional issues established therein. Even if printed this electronic document is to be treated as an original within the meaning of UCP 600 article 20b. The authenticity of this document may be verified at <a href="www.sgsonsite.com/authentication">www.sgsonsite.com/authentication</a>. Any holder of this document is advised that information contained hereon reflects the Company's findings at the time of its intervention only and within the limits of client's instructions, if any. The Company's sole responsibility is to its Client and this document does not exonerate parties to a transaction from exercising all their rights and obligations under the transaction documents.

No.134, Wu Kung Road, Wuku Industrial Zone, Taipei County, Taiwan /台北縣五股工業區五工路 134 號 www.tw.sgs.com

台灣檢驗科技股份有限公司

t (886-2) 2299-3279 f (886-2) 2298-0488



Report No.: EF/2008/C0002 Issue Date: Jan. 12, 2009

Page: 43 of 67

# Radiated Spurious Emission Measurement Result (below 1GHz) (BDR mode)

Operation Mode TX CH Low Test Date Dec. 25, 2008

Fundamental Frequency 2402MHz Test By Brian
Temperature 25 Pol Ver./Hor.

Humidity 65 %

Freq.	Ant.Pol.	Detector Mode	Reading	Factor	Actual FS	Limit3m	Safe Margin
(MHz)	H/V	(PK/QP)	(dBuV)	(dB)	(dBuV/m)	(dBuV/m)	(dB)
58.13	V	Peak	58.20	-26.67	31.53	40.00	-8.47
85.29	V	Peak	58.35	-30.75	27.60	40.00	-12.40
128.94	V	Peak	52.77	-28.27	24.50	43.50	-19.00
85.29	Н	Peak	51.29	-30.75	20.54	40.00	-19.46
128.94	Н	Peak	55.26	-28.27	26.99	43.50	-16.51
159.98	Н	Peak	50.23	-26.66	23.57	43.50	-19.93

### Remark:

- 1 Measuring frequencies from 30 MHz to the 1GHz<sub>o</sub>
- 2 Radiated emissions measured in frequency range from 30 MHz to 1000MHz were made with an instrument using Peak/QP detector mode.
- 3 Data of measurement within this frequency range shown "-" in the table above means the reading of emissions are attenuated more than 20dB below the permissible limits or the field strength is too small to be measured.
- 4 The IF bandwidth of SPA between 30MHz to 1GHz was 100KHz.

Unless otherwise stated the results shown in this test report refer only to the sample(s) tested and such sample(s) are retained for 90 days only. This test report cannot be reproduced, except in full, without prior written permission of the Company. 除非另有說明,此報告結果僅對測試之樣品負責,同時此樣品僅保留90天。本報告未經本公司書面許可,不可部份複製。 This document is issued by the Company subject to its General Conditions of Service (<a href="www.sgs.com/terms">www.sgs.com/terms</a> and conditions.htm) and Terms and Conditions for Electronic Documents (<a href="www.sgs.com/terms\_e-document.htm">www.sgs.com/terms\_e-document.htm</a>). Attention is drawn to the limitations of liability, indemnification and jurisdictional issues established therein. Even if printed this electronic document is to be treated as an original within the meaning of UCP 600 article 20b. The authenticity of this document may be verified at <a href="www.sgs.sonsite.com/authentication">www.sgs.sonsite.com/authentication</a>. Any holder of this document is advised that information contained hereon reflects the Company's findings at the time of its intervention only and within the limits of client's instructions, if any. The Company's sole responsibility is to its Client and this document does not excensible parties to a transaction from exercising all their rights and obligations under the transaction documents.

SGS Taiwan Ltd. No.134, Wu Kung Road, Wuku Industrial Zone, Taipei County, Taiwan /台北縣五股工業區五工路 134 號 台灣檢驗科技股份有限公司 t (886-2) 2299-3279 f (886-2) 2298-0488 www.tw.sgs.com

Member of SGS Group



Report No.: EF/2008/C0002 Issue Date: Jan. 12, 2009

Page: 44 of 67

# Radiated Spurious Emission Measurement Result (below 1GHz)

Operation Mode TX CH Mid Test Date Dec. 25, 2008

Fundamental Frequency 2441MHz Test By Brian
Temperature 25 Pol Ver./Hor.

Humidity 65 %

Freq.	Ant.Pol.	Detector Mode	Reading	Factor	Actual FS	Limit3m	Safe Margin
(MHz)	H/V	(PK/QP)	(dBuV)	(dB)	(dBuV/m)	(dBuV/m)	(dB)
58.13	V	Peak	57.21	-26.67	30.54	40.00	-9.46
85.29	V	Peak	58.35	-30.75	27.60	40.00	-12.40
128.94	V	Peak	53.58	-28.27	25.31	43.50	-18.19
85.29	Н	Peak	51.37	-30.75	20.62	40.00	-19.38
159.98	Н	Peak	51.85	-26.99	24.86	43.50	-18.64
449.04	Н	Peak	51.38	-25.00	26.38	46.00	-19.62

#### Remark:

- 1 Measuring frequencies from 30 MHz to the 1GHz<sub>o</sub>
- 2 Radiated emissions measured in frequency range from 30 MHz to 1000MHz were made with an instrument using Peak/QP detector mode.
- 3 Data of measurement within this frequency range shown "-" in the table above means the reading of emissions are attenuated more than 20dB below the permissible limits or the field strength is too small to be measured.
- 4 The IF bandwidth of SPA between 30MHz to 1GHz was 100KHz.

Unless otherwise stated the results shown in this test report refer only to the sample(s) tested and such sample(s) are retained for 90 days only. This test report cannot be reproduced, except in full, without prior written permission of the Company. 除非另有說明,此報告結果僅對測試之樣品負責,同時此樣品僅保留90天。本報告未經本公司書面許可,不可部份複製。 This document is issued by the Company subject to its General Conditions of Service (<a href="www.sgs.com/terms">www.sgs.com/terms</a> and conditions.htm) and Terms and Conditions for Electronic Documents (<a href="www.sgs.com/terms\_e-document.htm">www.sgs.com/terms\_e-document.htm</a>). Attention is drawn to the limitations of liability, indemnification and jurisdictional issues established therein. Even if printed this electronic document is to be treated as an original within the meaning of UCP 600 article 20b. The authenticity of this document may be verified at <a href="www.sgs.sonsite.com/authentication">www.sgs.sonsite.com/authentication</a>. Any holder of this document is advised that information contained hereon reflects the Company's findings at the time of its intervention only and within the limits of client's instructions, if any. The Company's sole responsibility is to its Client and this document does not excensible parties to a transaction from exercising all their rights and obligations under the transaction documents.

 SGS Taiwan Ltd.
 No.134, Wu Kung Road, Wuku Industrial Zone, Taipei County, Taiwan /台 北縣五股工業區五工路 134 號 t (886-2) 2299-3279
 f (886-2) 2298-0488
 www.tw.sgs.com

Member of SGS Group



Report No.: EF/2008/C0002 Issue Date: Jan. 12, 2009

Page: 45 of 67

## **Radiated Spurious Emission Measurement Result (below 1GHz)**

Operation Mode TX CH High Test Date Dec. 25, 2008

Fundamental Frequency 2480MHz Test By Brian
Temperature 25 Pol Ver./Hor.

Humidity 65 %

Freq.	Ant.Pol.	Detector Mode	Reading	Factor	<b>Actual FS</b>	Limit3m	Safe Margin
(MHz)	H/V	(PK/QP)	(dBuV)	(dB)	(dBuV/m)	(dBuV/m)	(dB)
58.13	V	Peak	57.52	-26.67	30.85	40.00	-9.15
85.29	V	Peak	59.02	-30.75	28.27	40.00	-11.73
128.94	V	Peak	50.27	-28.27	22.00	43.50	-21.50
85.29	Н	Peak	51.51	-30.75	20.76	40.00	-19.24
159.98	Н	Peak	52.85	-26.99	25.86	43.50	-17.64
184.23	Н	Peak	53.39	-30.00	23.39	43.50	-20.11

### Remark:

- 1 Measuring frequencies from 30 MHz to the 1GHz<sub>o</sub>
- 2 Radiated emissions measured in frequency range from 30 MHz to 1000MHz were made with an instrument using Peak/QP detector mode.
- 3 Data of measurement within this frequency range shown "-" in the table above means the reading of emissions are attenuated more than 20dB below the permissible limits or the field strength is too small to be measured.
- 4 The IF bandwidth of SPA between 30MHz to 1GHz was 100KHz.

Unless otherwise stated the results shown in this test report refer only to the sample(s) tested and such sample(s) are retained for 90 days only. This test report cannot be reproduced, except in full, without prior written permission of the Company. 除非另有說明,此報告結果僅對測試之樣品負責,同時此樣品僅保留90天。本報告未經本公司書面許可,不可部份複製。 This document is issued by the Company subject to its General Conditions of Service (<a href="www.sgs.com/terms">www.sgs.com/terms</a> and conditions.htm) and Terms and Conditions for Electronic Documents (<a href="www.sgs.com/terms\_e-document.htm">www.sgs.com/terms\_e-document.htm</a>). Attention is drawn to the limitations of liability, indemnification and jurisdictional issues established therein. Even if printed this electronic document is to be treated as an original within the meaning of UCP 600 article 20b. The authenticity of this document may be verified at <a href="www.sgs.sonsite.com/authentication">www.sgs.sonsite.com/authentication</a>. Any holder of this document is advised that information contained hereon reflects the Company's findings at the time of its intervention only and within the limits of client's instructions, if any. The Company's sole responsibility is to its Client and this document does not excensible parties to a transaction from exercising all their rights and obligations under the transaction documents.

 SGS Taiwan Ltd.
 No.134, Wu Kung Road, Wuku Industrial Zone, Taipei County, Taiwan /台北縣五股工業區五工路 134 號 t (886-2) 2299-3279
 f (886-2) 2298-0488
 www.tw.sgs.com



Report No.: EF/2008/C0002 **Issue Date: Jan. 12, 2009** 

Page: 46 of 67

## Radiated Spurious Emission Measurement Result (above 1GHz)

Operation Mode TX CH Low Test Date Dec. 25, 2008

Fundamental Frequency 2402 MHz Test By Brian Temperature Pol Ver. 25

Humidity 65 %

		Peak	$\mathbf{AV}$		Actu	al FS	Peak	$\mathbf{AV}$	
	Freq.	Reading	Reading	Ant./CL	Peak	$\mathbf{AV}$	Limit	Limit	Margin
_	(MHz)	(dBuV)	(dBuV)	CF(dB)	(dBuV/m)	(dBuV/m)	(dBuV/m)	(dBuV/m)	(dB)
_	1598.0	48.65		-13.95	34.70		74.00	54.00	-19.30
	4804.0	47.87		-6.01	41.86		74.00	54.00	-12.14
	7206.0	44.32		1.57	45.89		74.00	54.00	-8.11
	9608.0						74.00	54.00	
	12010.0						74.00	54.00	
	14412.0						74.00	54.00	
	16814.0						74.00	54.00	
	19216.0						74.00	54.00	
	21618.0						74.00	54.00	
	24020.0						74.00	54.00	

### Remark:

- (1) Measuring frequencies from 1GHz to the 10th harmonic of highest fundamental frequency<sub>o</sub>
- (2) Data of measurement within this frequency range shown "-" in the table above means the reading of emissions are attenuated more than 20dB below the permissible limits or the field strength is too small to be measured.
- (3) Radiated emissions measured in frequency above 1000MHz were made with an instrument using Peak detector mode and average detector mode of the emission shown in Actual FS column<sub>o</sub>
- (4) Spectrum Peak Setting: 1GHz-26GHz, RBW=1MHz, VBW=3MHz, Sweep time=200
- (5) Spectrum AV Setting: 1GHz-26GHz, RBW= 1MHz, VBW= 10Hz, Sweep time= 200 ms.

Unless otherwise stated the results shown in this test report refer only to the sample(s) tested and such sample(s) are retained for 90 days only. This test report cannot be reproduced, except in full, without prior written permission of the Company. 除非另有說明,此報告結果僅對測試之樣品負責,同時此樣品僅保留90天。本報告未經本公司書面許可,不可部份複製。 This document is issued by the Company subject to its General Conditions of Service (<u>www.sgs.com/terms and conditions.htm</u>) and Terms and Conditions for Electronic Documents (www.sgs.com/terms\_e-document.htm). Attention is drawn to the limitations of liability, indemnification and jurisdictional issues established therein. Even if printed this electronic document is to be treated as an original within the meaning of UCP 600 article 20b. The authenticity of this document may be verified at <a href="www.sgsonsite.com/authentication">www.sgsonsite.com/authentication</a>. Any holder of this document is advised that information contained hereon reflects the Company's findings at the time of its intervention only and within the limits of client's instructions, if any. The Company's sole responsibility is to its Client and this document does not exonerate parties to a transaction from exercising all their rights and obligations under the transaction documents.

No.134, Wu Kung Road, Wuku Industrial Zone, Taipei County, Taiwan /台北縣五股工業區五工路 134 號 t (886-2) 2299-3279 f (886-2) 2298-0488 www.tw.sgs.com

台灣檢驗科技股份有限公司



Report No.: EF/2008/C0002 **Issue Date: Jan. 12, 2009** 

Page: 47 of 67

# Radiated Spurious Emission Measurement Result (above 1GHz)

Operation Mode TX CH Low Dec. 25, 2008 Test Date

Fundamental Frequency 2402 MHz Test By Brian Temperature Pol Hor. 25

Humidity 65 %

	Peak	$\mathbf{AV}$		Actu	al FS	Peak	$\mathbf{AV}$	
Freq.	Reading	Reading	Ant./CL	Peak	$\mathbf{AV}$	Limit	Limit	Margin
(MHz)	(dBuV)	(dBuV)	CF(dB)	(dBuV/m)	(dBuV/m)	(dBuV/m)	(dBuV/m)	(dB)
1598.0	54.65		-13.95	40.70		74.00	54.00	-13.30
4804.0	51.65		-6.01	45.64		74.00	54.00	-8.36
7206.0	48.32		1.57	49.89		74.00	54.00	-4.11
9608.0						74.00	54.00	
12010.0						74.00	54.00	
14412.0						74.00	54.00	
16814.0						74.00	54.00	
19216.0						74.00	54.00	
21618.0						74.00	54.00	
24020.0						74.00	54.00	

#### Remark:

- (1) Measuring frequencies from 1GHz to the 10th harmonic of highest fundamental frequency<sub>o</sub>
- (2) Data of measurement within this frequency range shown "-" in the table above means the reading of emissions are attenuated more than 20dB below the permissible limits or the field strength is too small to be measured.
- (3) Radiated emissions measured in frequency above 1000MHz were made with an instrument using Peak detector mode and average detector mode of the emission shown in Actual FS column<sub>o</sub>
- (4) Spectrum Peak Setting: 1GHz-26GHz, RBW= 1MHz, VBW= 3MHz, Sweep time= 200
- (5) Spectrum AV Setting: 1GHz-26GHz, RBW=1MHz, VBW=10Hz, Sweep time=200 ms.

Unless otherwise stated the results shown in this test report refer only to the sample(s) tested and such sample(s) are retained for 90 days only. This test report cannot be reproduced, except in full, without prior written permission of the Company. 除非另有說明,此報告結果僅對測試之樣品負責,同時此樣品僅保留90天。本報告未經本公司書面許可,不可部份複製。 This document is issued by the Company subject to its General Conditions of Service (<u>www.sgs.com/terms and conditions.htm</u>) and Terms and Conditions for Electronic Documents (www.sgs.com/terms\_e-document.htm). Attention is drawn to the limitations of liability, indemnification and jurisdictional issues established therein. Even if printed this electronic document is to be treated as an original within the meaning of UCP 600 article 20b. The authenticity of this document may be verified at <a href="www.sgsonsite.com/authentication">www.sgsonsite.com/authentication</a>. Any holder of this document is advised that information contained hereon reflects the Company's findings at the time of its intervention only and within the limits of client's instructions, if any. The Company's sole responsibility is to its Client and this document does not exonerate parties to a transaction from exercising all their rights and obligations under the transaction documents.

No.134, Wu Kung Road, Wuku Industrial Zone, Taipei County, Taiwan /台北縣五股工業區五工路 134 號 t (886-2) 2299-3279 f (886-2) 2298-0488 www.tw.sgs.com

台灣檢驗科技股份有限公司



Report No.: EF/2008/C0002 **Issue Date: Jan. 12, 2009** 

Page: 48 of 67

# Radiated Spurious Emission Measurement Result (above 1GHz)

Operation Mode TX CH Mid Dec. 25, 2008 Test Date

Fundamental Frequency 2441 MHz Test By Brian Temperature Pol Ver. 25

Humidity 65 %

	Peak	$\mathbf{AV}$		Actu	al FS	Peak	$\mathbf{AV}$	
Freq.	Reading	Reading	Ant./CL	Peak	$\mathbf{AV}$	Limit	Limit	Margin
(MHz)	(dBuV)	(dBuV)	CF(dB)	(dBuV/m)	(dBuV/m)	(dBuV/m)	(dBuV/m)	(dB)
1630.5	49.50		-13.80	35.70		74.00	54.00	-18.30
4882.0	45.70		-5.93	39.77		74.00	54.00	-14.23
7323.0	44.20		1.76	45.96		74.00	54.00	-8.04
9764.0						74.00	54.00	
12205.0						74.00	54.00	
14646.0						74.00	54.00	
17087.0						74.00	54.00	
19528.0						74.00	54.00	
21969.0						74.00	54.00	
24410.0						74.00	54.00	

#### Remark:

- (1) Measuring frequencies from 1GHz to the 10th harmonic of highest fundamental frequency.
- (2) Data of measurement within this frequency range shown "-" in the table above means the reading of emissions are attenuated more than 20dB below the permissible limits or the field strength is too small to be measured.
- (3) Radiated emissions measured in frequency above 1000MHz were made with an instrument using Peak detector mode and average detector mode of the emission shown in Actual FS column<sub>o</sub>
- (4) Spectrum Peak Setting: 1GHz-26GHz, RBW=1MHz, VBW=3MHz, Sweep time=200
- (5) Spectrum AV Setting: 1GHz-26GHz, RBW=1MHz, VBW=10Hz, Sweep time=200 ms.

Unless otherwise stated the results shown in this test report refer only to the sample(s) tested and such sample(s) are retained for 90 days only. This test report cannot be reproduced, except in full, without prior written permission of the Company. 除非另有說明,此報告結果僅對測試之樣品負責,同時此樣品僅保留90天。本報告未經本公司書面許可,不可部份複製。 This document is issued by the Company subject to its General Conditions of Service (<u>www.sgs.com/terms and conditions.htm</u>) and Terms and Conditions for Electronic Documents (www.sgs.com/terms\_e-document.htm). Attention is drawn to the limitations of liability, indemnification and jurisdictional issues established therein. Even if printed this electronic document is to be treated as an original within the meaning of UCP 600 article 20b. The authenticity of this document may be verified at <a href="www.sgsonsite.com/authentication">www.sgsonsite.com/authentication</a>. Any holder of this document is advised that information contained hereon reflects the Company's findings at the time of its intervention only and within the limits of client's instructions, if any. The Company's sole responsibility is to its Client and this document does not exonerate parties to a transaction from exercising all their rights and obligations under the transaction documents.

No.134, Wu Kung Road, Wuku Industrial Zone, Taipei County, Taiwan /台北縣五股工業區五工路 134 號 t (886-2) 2299-3279 f (886-2) 2298-0488



Report No.: EF/2008/C0002 Issue Date: Jan. 12, 2009

Page: 49 of 67

# Radiated Spurious Emission Measurement Result (above 1GHz)

Operation Mode TX CH Mid Test Date Dec. 25, 2008

Fundamental Frequency 2441 MHz Test By Brian Temperature 25 Pol Hor.

Humidity 65 %

	Peak	$\mathbf{AV}$		Actu	al FS	Peak	$\mathbf{AV}$	
Freq.	Reading	Reading	Ant./CL	Peak	$\mathbf{AV}$	Limit	Limit	Margin
(MHz)	(dBuV)	(dBuV)	CF(dB)	(dBuV/m)	(dBuV/m)	(dBuV/m)	(dBuV/m)	(dB)
1630.5	53.91		-13.80	40.11		74.00	54.00	-13.89
4882.0	46.28		-5.93	40.35		74.00	54.00	-13.65
7323.0	45.69		1.76	47.45		74.00	54.00	-6.55
9764.0						74.00	54.00	
12205.0						74.00	54.00	
14646.0						74.00	54.00	
17087.0						74.00	54.00	
19528.0						74.00	54.00	
21969.0						74.00	54.00	
24410.0						74.00	54.00	

#### Remark:

- (1) Measuring frequencies from 1GHz to the 10th harmonic of highest fundamental frequency<sub>o</sub>
- (2) Data of measurement within this frequency range shown "-" in the table above means the reading of emissions are attenuated more than 20dB below the permissible limits or the field strength is too small to be measured.
- (3) Radiated emissions measured in frequency above 1000MHz were made with an instrument using Peak detector mode and average detector mode of the emission shown in Actual FS column<sub>o</sub>
- (4) Spectrum Peak Setting: 1GHz- 26GHz, RBW= 1MHz, VBW= 3MHz, Sweep time= 200 ms.
- (5) Spectrum AV Setting: 1GHz- 26GHz, RBW= 1MHz, VBW= 10Hz, Sweep time= 200 ms.

Unless otherwise stated the results shown in this test report refer only to the sample(s) tested and such sample(s) are retained for 90 days only. This test report cannot be reproduced, except in full, without prior written permission of the Company. 除非另有說明,此報告結果僅對測試之樣品負責,同時此樣品僅保留90天。本報告未經本公司書面計可,不可部份複製。 This document is issued by the Company subject to its General Conditions of Service (<a href="https://www.sgs.com/terms">www.sgs.com/terms</a> and conditions.htm) and Terms and Conditions for Electronic Documents (<a href="https://www.sgs.com/terms\_e-document.htm">www.sgs.com/terms\_e-document.htm</a>). Attention is drawn to the limitations of liability, demantification and jurisdictional issues established therein. Even if printed this electronic document is to be treated as an original within the meaning of UCP 600 article 20b. The authenticity of this document may be verified at <a href="https://www.sgs.com/authentication">www.sgs.com/authentication</a>. Any holder of this document is advised that information contained hereon reflects the Company's findings at the time of its intervention only and within the limits of client's instructions, if any. The Company's sole responsibility is to its Client and this document does not exonerate parties to a transaction from exercising all their rights and obligations under the transaction documents.

 SGS Taiwan Ltd.
 No.134, Wu Kung Road, Wuku Industrial Zone, Taipei County, Taiwan /台北縣五股工業區五工路 134 號 t (886-2) 2299-3279
 f (886-2) 2298-0488
 www.tw.sgs.com

Member of SGS Group



Report No.: EF/2008/C0002 **Issue Date: Jan. 12, 2009** 

Page: 50 of 67

# Radiated Spurious Emission Measurement Result (above 1GHz)

Operation Mode TX CH High Dec. 25, 2008 Test Date

Fundamental Frequency 2480 MHz Test By Brian Temperature Pol Ver. 25

Humidity 65 %

	Peak	$\mathbf{AV}$		Actu	al FS	Peak	$\mathbf{AV}$	
Freq.	Reading	Reading	Ant./CL	Peak	$\mathbf{AV}$	Limit	Limit	Margin
(MHz)	(dBuV)	(dBuV)	CF(dB)	(dBuV/m)	(dBuV/m)	(dBuV/m)	(dBuV/m)	(dB)
1643.5	47.88		-13.76	34.12		74.00	54.00	-19.88
4960.0	44.63		-5.87	38.76		74.00	54.00	-15.24
7440.0	41.87		2.05	43.92		74.00	54.00	-10.08
9764.0						74.00	54.00	
12205.0						74.00	54.00	
14646.0						74.00	54.00	
17087.0						74.00	54.00	
19528.0						74.00	54.00	
21969.0						74.00	54.00	
24410.0						74.00	54.00	

#### Remark:

- (1) Measuring frequencies from 1GHz to the 10th harmonic of highest fundamental frequency<sub>o</sub>
- (2) Data of measurement within this frequency range shown "-" in the table above means the reading of emissions are attenuated more than 20dB below the permissible limits or the field strength is too small to be measured.
- (3) Radiated emissions measured in frequency above 1000MHz were made with an instrument using Peak detector mode and average detector mode of the emission shown in Actual FS column<sub>o</sub>
- (4) Spectrum Peak Setting: 1GHz-26GHz, RBW=1MHz, VBW=3MHz, Sweep time=200
- (5) Spectrum AV Setting: 1GHz-26GHz, RBW=1MHz, VBW=10Hz, Sweep time=200 ms.

Unless otherwise stated the results shown in this test report refer only to the sample(s) tested and such sample(s) are retained for 90 days only. This test report cannot be reproduced, except in full, without prior written permission of the Company. 除非另有說明,此報告結果僅對測試之樣品負責,同時此樣品僅保留90天。本報告未經本公司書面許可,不可部份複製。 This document is issued by the Company subject to its General Conditions of Service (<u>www.sgs.com/terms and conditions.htm</u>) and Terms and Conditions for Electronic Documents (www.sgs.com/terms\_e-document.htm). Attention is drawn to the limitations of liability, indemnification and jurisdictional issues established therein. Even if printed this electronic document is to be treated as an original within the meaning of UCP 600 article 20b. The authenticity of this document may be verified at <a href="www.sgsonsite.com/authentication">www.sgsonsite.com/authentication</a>. Any holder of this document is advised that information contained hereon reflects the Company's findings at the time of its intervention only and within the limits of client's instructions, if any. The Company's sole responsibility is to its Client and this document does not exonerate parties to a transaction from exercising all their rights and obligations under the transaction documents.

No.134, Wu Kung Road, Wuku Industrial Zone, Taipei County, Taiwan /台北縣五股工業區五工路 134 號 t (886-2) 2299-3279 f (886-2) 2298-0488 www.tw.sgs.com

台灣檢驗科技股份有限公司



Report No.: EF/2008/C0002 **Issue Date: Jan. 12, 2009** 

Page: 51 of 67

### Radiated Spurious Emission Measurement Result (above 1GHz)

Operation Mode TX CH High Dec. 25, 2008 Test Date

Fundamental Frequency 2480 MHz Test By Brian Temperature Pol Hor. 25

Humidity 65 %

	Peak	$\mathbf{AV}$		Actu	al FS	Peak	$\mathbf{AV}$	
Freq.	Reading	Reading	Ant./CL	Peak	$\mathbf{AV}$	Limit	Limit	Margin
(MHz)	(dBuV)	(dBuV)	CF(dB)	(dBuV/m)	(dBuV/m)	(dBuV/m)	(dBuV/m)	(dB)
1643.5	55.18		-13.76	41.42		74.00	54.00	-12.58
4960.0	44.95		-5.87	39.08		74.00	54.00	-14.92
7440.0	42.17		2.02	44.19		74.00	54.00	-9.81
9764.0						74.00	54.00	
12205.0						74.00	54.00	
14646.0						74.00	54.00	
17087.0						74.00	54.00	
19528.0						74.00	54.00	
21969.0						74.00	54.00	
24410.0						74.00	54.00	

#### Remark:

- (1) Measuring frequencies from 1GHz to the 10th harmonic of highest fundamental frequency.
- (2) Data of measurement within this frequency range shown "-" in the table above means the reading of emissions are attenuated more than 20dB below the permissible limits or the field strength is too small to be measured.
- (3) Radiated emissions measured in frequency above 1000MHz were made with an instrument using Peak detector mode and average detector mode of the emission shown in Actual FS column<sub>o</sub>
- (4) Spectrum Peak Setting: 1GHz-26GHz, RBW=1MHz, VBW=3MHz, Sweep time=200
- (5) Spectrum AV Setting: 1GHz-26GHz, RBW=1MHz, VBW=10Hz, Sweep time=200 ms.

Unless otherwise stated the results shown in this test report refer only to the sample(s) tested and such sample(s) are retained for 90 days only. This test report cannot be reproduced, except in full, without prior written permission of the Company. 除非另有說明,此報告結果僅對測試之樣品負責,同時此樣品僅保留90天。本報告未經本公司書面許可,不可部份複製。 This document is issued by the Company subject to its General Conditions of Service (<u>www.sgs.com/terms and conditions.htm</u>) and Terms and Conditions for Electronic Documents (www.sgs.com/terms\_e-document.htm). Attention is drawn to the limitations of liability, indemnification and jurisdictional issues established therein. Even if printed this electronic document is to be treated as an original within the meaning of UCP 600 article 20b. The authenticity of this document may be verified at <a href="www.sgsonsite.com/authentication">www.sgsonsite.com/authentication</a>. Any holder of this document is advised that information contained hereon reflects the Company's findings at the time of its intervention only and within the limits of client's instructions, if any. The Company's sole responsibility is to its Client and this document does not exonerate parties to a transaction from exercising all their rights and obligations under the transaction documents.

No.134, Wu Kung Road, Wuku Industrial Zone, Taipei County, Taiwan /台北縣五股工業區五工路 134 號 t (886-2) 2299-3279 f (886-2) 2298-0488 www.tw.sgs.com

台灣檢驗科技股份有限公司



Report No.: EF/2008/C0002 Issue Date: Jan. 12, 2009

Page: 52 of 67

# 10. FREQUENCY SEPARATION

## 10.1. Standard Applicable

According to §15.247(a)(1), Frequency hopping systems shall have hopping channel carrier frequencies separated by minimum of 25KHz or the 2/3\*20dB bandwidth of the hopping channel, whichever is greater.

### 10.2. Measurement Procedure

- 1. Place the EUT on the table and set it in transmitting mode.
- 2. Remove the antenna from the EUT and then connect a low loss RF cable from the antenna port to the spectrum analyzer.
- 3. Set center frequency of spectrum analyzer = middle of hopping channel.
- 4. Set the spectrum analyzer as RBW, VBW=100KHz, Adjust Span to 5 MHz, Sweep = auto.
- 5. Max hold. Mark 3 Peaks of hopping channel and record the 3 peaks frequency.

### 10.3. Measurement Result

Channel separation	Limit	Result
MHz	kHz	
1	>=25KHz or 2/3* 20 dB bandwidth(0.891MHz)	PASS

10.4. Measurement Equipment Used:

10.4. Measurement Equipment oscu.						
Conducted Emission Test Site						
EQUIPMENT	MFR	MODEL	SERIAL	LAST	CAL DUE.	
ТҮРЕ		NUMBER	NUMBER	CAL.		
Spectrum Analyzer	Agilent	E4446A	MY43360126	04/19/2008	04/18/2010	
Spectrum Analyzer	Agilent	E7405A	US41160416	07/04/2008	07/03/2009	
Spectrum Analyzer	R&S	FSP 40	100034	02/22/2008	02/21/2009	
Low Loss Cable	HUBER+SUHNER	SUCOFLEX 104PEA	N/A	02/13/2008	02/12/2009	
Attenuator	Mini-Circuit	BW-S6W5	N/A	07/05/2008	07/04/2009	

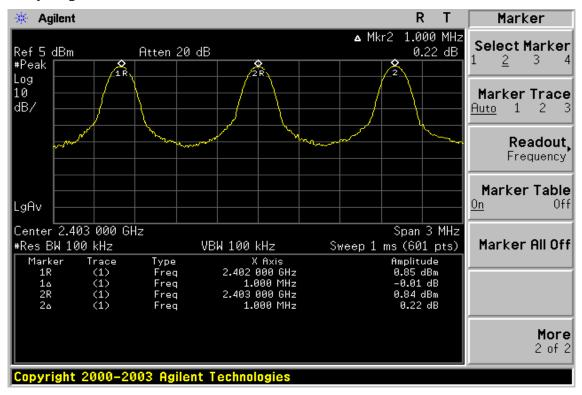
SGS Taiwan Ltd. No.134, Wu Kung Road, Wuku Industrial Zone, Taipei County, Taiwan / 台北縣五股工業區五工路 134 號



Report No.: EF/2008/C0002 Issue Date: Jan. 12, 2009

Page: 53 of 67

# **Frequency Separation Test Data**



Unless otherwise stated the results shown in this test report refer only to the sample(s) tested and such sample(s) are retained for 90 days only. This test report cannot be reproduced, except in full, without prior written permission of the Company. 除非另有說明,此報告結果僅對測試之樣品負責,同時此樣品僅保留90天。本報告未經本公司書面許可,不可部份複製。
This document is issued by the Company subject to its General Conditions of Service (<a href="https://www.sgs.com/terms">www.sgs.com/terms</a> and conditions.htm) and Terms and Conditions for Electronic Documents (www.sgs.com/terms\_e-document.htm). Attention is drawn to the limitations of liability, indemnification and jurisdictional issues established therein. Even if printed this electronic document is to be treated as an original within the meaning of UCP 600 article 20b. The authenticity of this document may be verified at <a href="www.sgsonsite.com/authentication">www.sgsonsite.com/authentication</a>. Any holder of this document is advised that information contained hereon reflects the Company's findings at the time of its intervention only and within the limits of client's instructions, if any. The Company's sole responsibility is to its Client and this document does not exonerate parties to a transaction from exercising all their rights and obligations under the transaction documents.

No.134, Wu Kung Road, Wuku Industrial Zone, Taipei County, Taiwan /台北縣五股工業區五工路 134 號 t (886-2) 2299-3279 www.tw.sgs.com

台灣檢驗科技股份有限公司

f (886-2) 2298-0488



Report No.: EF/2008/C0002 **Issue Date: Jan. 12, 2009** 

Page: 54 of 67

# 11. NUMBER OF HOPPING FREQUENCY

# 11.1. Standard Applicable

According to §15.247(a)(1)(iii), Frequency hopping systems operating in the 2400MHz-2483.5 MHz bands shall use at least 15 hopping frequencies.

# 11.2. Measurement Procedure

- 1. Place the EUT on the table and set it in transmitting mode.
- 2. Remove the antenna from the EUT and then connect a low loss RF cable from the antenna port to the spectrum analyzer.
- 3. Set spectrum analyzer Start=2400MHz, Stop = 2483.5MHz, Sweep = auto.
- 4. Set the spectrum analyzer as RBW, VBW=100KHz,
- 5. Max hold, view and count how many channel in the band.

## 11.3. Measurement Result

Total No of hopping channel	Limit (CH)	Measurement result (CH)	Result
	15	79	Pass
AFH hopping channel	15	20	Pass

# 11.4. Measurement Equipment Used:

11 William and Equipment Oben.						
Conducted Emission Test Site						
EQUIPMENT	MFR	MODEL	SERIAL	LAST	CAL DUE.	
TYPE		NUMBER	NUMBER	CAL.		
Spectrum Analyzer	Agilent	E4446A	MY43360126	04/19/2008	04/18/2010	
Spectrum Analyzer	Agilent	E7405A	US41160416	07/04/2008	07/03/2009	
Spectrum Analyzer	R&S	FSP 40	100034	02/22/2008	02/21/2009	
Low Loss Cable	HUBER+SUHNER	SUCOFLEX 104PEA	N/A	02/13/2008	02/12/2009	
Attenuator	Mini-Circuit	BW-S6W5	N/A	07/05/2008	07/04/2009	
Radio Communication Analyzer	ANRITSU	MT8852B	6K8852B	03/21/2008	03/20/2009	

Unless otherwise stated the results shown in this test report refer only to the sample(s) tested and such sample(s) are retained for 90 days only. This test report cannot be reproduced, except in full, without prior written permission of the Company. 除非另有說明,此報告結果僅對測試之樣品負責,同時此樣品僅保留90天。本報告未經本公司書面許可,不可部份複製。
This document is issued by the Company subject to its General Conditions of Service (<a href="https://www.sgs.com/terms">www.sgs.com/terms</a> and conditions.htm) and Terms and Conditions for Electronic Documents (www.sgs.com/terms\_e-document.htm). Attention is drawn to the limitations of liability, indemnification and jurisdictional issues established therein. Even if printed this electronic document is to be treated as an original within the meaning of UCP 600 article 20b. The authenticity of this document may be verified at <a href="www.sgsonsite.com/authentication">www.sgsonsite.com/authentication</a>. Any holder of this document is advised that information contained hereon reflects the Company's findings at the time of its intervention only and within the limits of client's instructions, if any. The Company's sole responsibility is to its Client and this document does not exonerate parties to a transaction from exercising all their rights and obligations under the transaction documents.

No.134, Wu Kung Road, Wuku Industrial Zone, Taipei County, Taiwan /台北縣五股工業區五工路 134 號 t (886-2) 2299-3279 www.tw.sgs.com

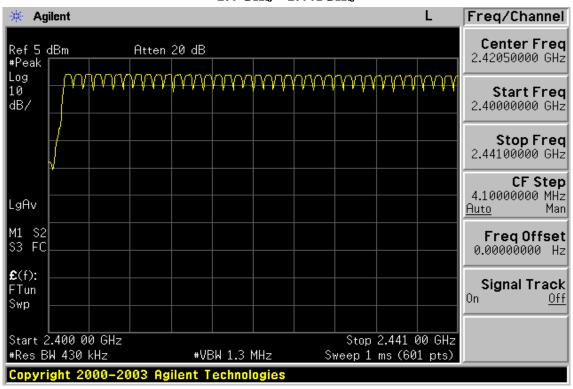


Report No.: EF/2008/C0002 Issue Date: Jan. 12, 2009

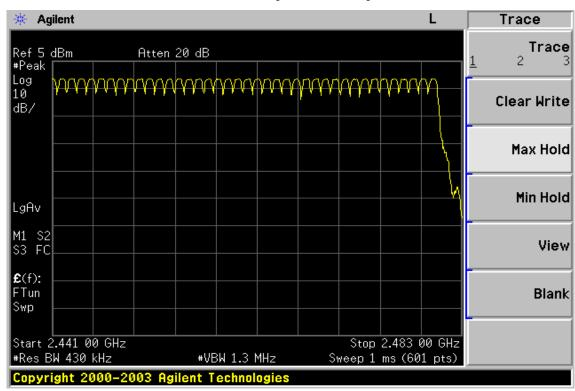
Page: 55 of 67

### **Channel Number**

2.4 GHz - 2.441GHz



2.441 GHz - 2.4835GHz



Unless otherwise stated the results shown in this test report refer only to the sample(s) tested and such sample(s) are retained for 90 days only. This test report cannot be reproduced, except in full, without prior written permission of the Company. 除非另有說明,此報告結果僅對測試之樣品負責,同時此樣品僅保留90天。本報告未經本公司書面計可,不可部份複製。 This document is issued by the Company subject to its General Conditions of Service (<a href="www.sgs.com/terms">www.sgs.com/terms</a> and conditions, htm) and Terms and Conditions for Electronic Documents (<a href="www.sgs.com/terms\_e-document.htm">www.sgs.com/terms\_e-document.htm</a>). Attention is drawn to the limitations of liability, indemnification and jurisdictional issues established therein. Even if printed this electronic document is to be treated as an original within the meaning of UCP 600 article 20b. The authenticity of this document may be verified at <a href="www.sgs.com/authentication">www.sgs.com/authentication</a>, Any holder of this document is advised that information contained hereon reflects the Company's findings at the time of its intervention only and within the limits of client's instructions, if any. The Company's sole responsibility is to its Client and this document does not excensely apriled that the first and obligations under the transaction documents.

SGS Taiwan Ltd. No.134, Wu Kung Road, Wuku Industrial Zone, Taipei County, Taiwan / 台北縣五股工業區五工路 134 號

台灣檢驗科技股份有限公司

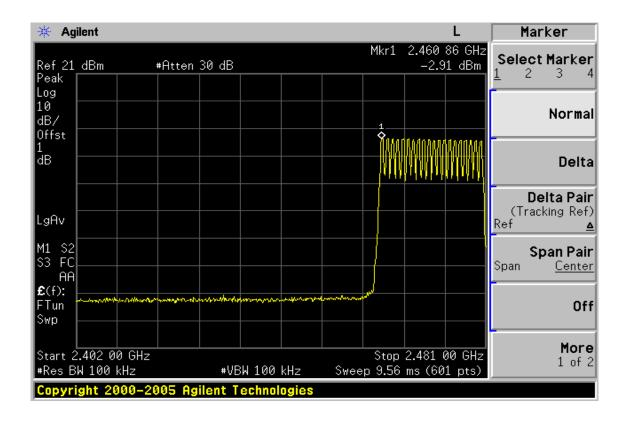
t (886-2) 2299-3279 f (886-2) 2298-0488



Report No.: EF/2008/C0002 Issue Date: Jan. 12, 2009

Page: 56 of 67

## **AFH Channel Number**



Unless otherwise stated the results shown in this test report refer only to the sample(s) tested and such sample(s) are retained for 90 days only. This test report cannot be reproduced, except in full, without prior written permission of the Company. 除非另有說明,此報告結果僅對測試之樣品負責,同時此樣品僅保留90天。本報告未經本公司書面許可,不可部份複製。
This document is issued by the Company subject to its General Conditions of Service (<a href="https://www.sgs.com/terms">www.sgs.com/terms</a> and conditions.htm) and Terms and Conditions for Electronic Documents (www.sgs.com/terms\_e-document.htm). Attention is drawn to the limitations of liability, indemnification and jurisdictional issues established therein. Even if printed this electronic document is to be treated as an original within the meaning of UCP 600 article 20b. The authenticity of this document may be verified at <a href="www.sgsonsite.com/authentication">www.sgsonsite.com/authentication</a>. Any holder of this document is advised that information contained hereon reflects the Company's findings at the time of its intervention only and within the limits of client's instructions, if any. The Company's sole responsibility is to its Client and this document does not exonerate parties to a transaction from exercising all their rights and obligations under the transaction documents.

No.134, Wu Kung Road, Wuku Industrial Zone, Taipei County, Taiwan /台北縣五股工業區五工路 134 號 台灣檢驗科技股份有限公司

t (886-2) 2299-3279 f (886-2) 2298-0488 www.tw.sgs.com Member of SGS Group



Report No.: EF/2008/C0002 Issue Date: Jan. 12, 2009

Page: 57 of 67

# 12. TIME OF OCCUPANCY (DWELL TIME)

# 12.1. Standard Applicable

According to §15.247(a)(1)(iii), Frequency hopping systems operating in the 2400MHz-2483.5 MHz. The average time of occupancy on any frequency shall not greater than 0.4 s within period of 0.4 seconds multiplied by the number of hopping channel employed.

### 12.2. Measurement Procedure

- 1. Place the EUT on the table and set it in transmitting mode.
- 2. Remove the antenna from the EUT and then connect a low loss RF cable from the antenna port to the spectrum analyzer.
- 3. Set center frequency of spectrum analyzer = operating frequency.
- 4. Set the spectrum analyzer as RBW, VBW=100KHz, Span=0Hz, Adjust Sweep=30s.
- 5. Repeat above procedures until all frequency measured were complete.

## 12.3. Measurement Result

A period time = 0.4 (ms) \* 79 = 31.6 (s)

 $31.6 \times [duty-cycle/79] = duty-cycle \times 0.4 \text{ s}$ 

### LOW:

DH1 Dwell time = 31.6 \* [(405/1250)/79] = 0.1296(s)

DH3 Dwell time = 31.6 \* [(1675/2500)/79] = 0.268(s)

DH5 Dwell time = 31.6 \* [(2925/3750)/79] = 0.312 (s)

### MID:

DH1 Dwell time = 31.6 \* [(405/1250)/79] = 0.1296(s)

DH3 Dwell time = 31.6 \* [(1675/2500)/79] = 0.268(s)

DH5 Dwell time = 31.6 \* [(2906/3750)/79] = 0.3099 (s)

### HIGH:

DH1 Dwell time = 31.6 \* [(416/1250)/79] = 0.1331(s)

DH3 Dwell time = 31.6 \* [(1662/2500)/79] = 0.2659(s)

DH5 Dwell time = 31.6 \* [(2906/3750)/79] = 0.3099(s)

Unless otherwise stated the results shown in this test report refer only to the sample(s) tested and such sample(s) are retained for 90 days only. This test report cannot be reproduced, except in full, without prior written permission of the Company. 除非另有說明,此報告結果僅對測試之樣品負責,同時此樣品僅保留90天。本報告未經本公司書面計可,不可部份複製。 This document is issued by the Company subject to its General Conditions of Service (<a href="https://www.sgs.com/terms">www.sgs.com/terms</a> and conditions.htm) and Terms and Conditions for Electronic Documents (<a href="https://www.sgs.com/terms\_e-document.htm">www.sgs.com/terms\_e-document.htm</a>). Attention is drawn to the limitations of liability, demantification and jurisdictional issues established therein. Even if printed this electronic document is to be treated as an original within the meaning of UCP 600 article 20b. The authenticity of this document may be verified at <a href="https://www.sgs.com/authentication">www.sgs.com/authentication</a>. Any holder of this document is advised that information contained hereon reflects the Company's findings at the time of its intervention only and within the limits of client's instructions, if any. The Company's sole responsibility is to its Client and this document does not exonerate parties to a transaction from exercising all their rights and obligations under the transaction documents.

SGS Taiwan Ltd. No.134, Wu Kung Road, Wuku Industrial Zone, Taipei County, Taiwan /台北縣五股工業區五工路 134 號



Report No.: EF/2008/C0002 Issue Date: Jan. 12, 2009

Page: 58 of 67

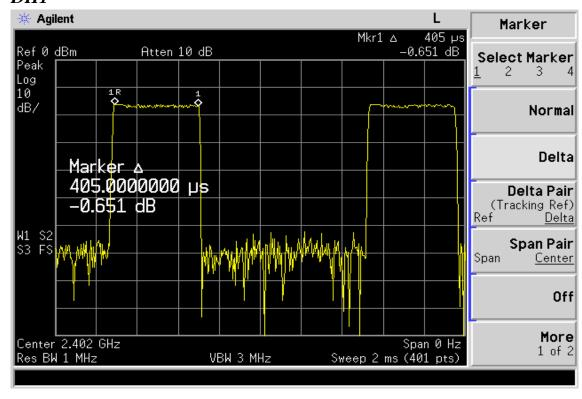
# 12.4. Measurement Equipment Used:

Conducted Emission Test Site						
EQUIPMENT	MFR	MODEL	SERIAL	LAST	CAL DUE.	
TYPE		NUMBER	NUMBER	CAL.		
Spectrum Analyzer	Agilent	E4446A	MY43360126	04/19/2008	04/18/2010	
Spectrum Analyzer	Agilent	E7405A	US41160416	07/04/2008	07/03/2009	
Spectrum Analyzer	R&S	FSP 40	100034	02/22/2008	02/21/2009	
Low Loss Cable	HUBER+SUHNER	SUCOFLEX 104PEA	N/A	01/05/2009	01/04/2010	
Attenuator	Mini-Circuit	BW-S6W5	N/A	07/05/2008	07/04/2009	

## **Dwell Time Test Data**

### CH-Low

## DH1



Unless otherwise stated the results shown in this test report refer only to the sample(s) tested and such sample(s) are retained for 90 days only. This test report cannot be reproduced, except in full, without prior written permission of the Company. 除非另有說明,此報告結果僅對測試之樣品負責,同時此樣品僅保留90天。本報告未經本公司書面許可,不可部份複製。 This document is issued by the Company subject to its General Conditions of Service (<a href="www.sgs.com/terms">www.sgs.com/terms</a> and conditions.htm) and Terms and Conditions for Electronic Documents (<a href="www.sgs.com/terms\_e-document.htm">www.sgs.com/terms\_e-document.htm</a>). Attention is drawn to the limitations of liability, indemnification and jurisdictional issues established therein. Even if printed this electronic document is to be treated as an original within the meaning of UCP 600 article 20b. The authenticity of this document may be verified at <a href="www.sgs.sonsite.com/authentication">www.sgs.sonsite.com/authentication</a>. Any holder of this document is advised that information contained hereon reflects the Company's findings at the time of its intervention only and within the limits of client's instructions, if any. The Company's sole responsibility is to its Client and this document does not excensible parties to a transaction from exercising all their rights and obligations under the transaction documents.

SGS Taiwan Ltd. No.134, Wu Kung Road, Wuku Industrial Zone, Taipei County, Taiwan /台北縣五股工業區五工路 134 號

台灣檢驗科技股份有限公司

t (886-2) 2299-3279

f (886-2) 2298-0488

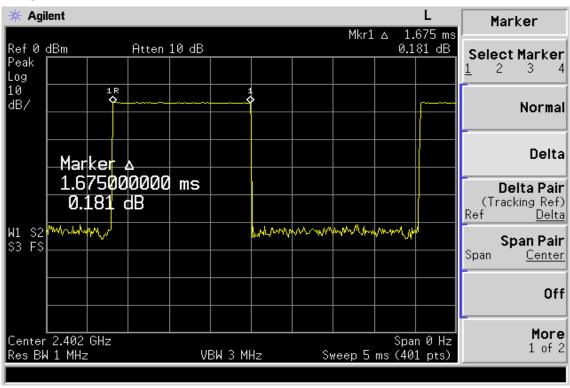
www.tw.sgs.com



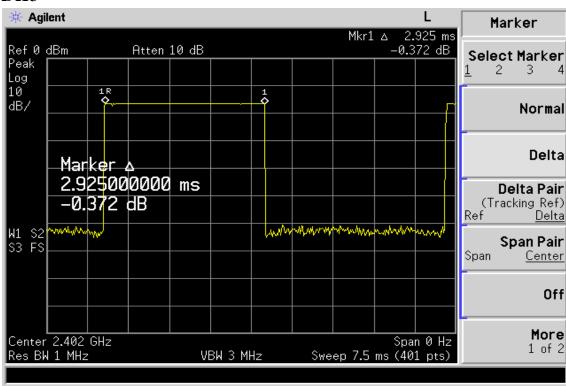
Report No.: EF/2008/C0002 **Issue Date: Jan. 12, 2009** 

Page: 59 of 67

### DH3



## DH5



Unless otherwise stated the results shown in this test report refer only to the sample(s) tested and such sample(s) are retained for 90 days only. This test report cannot be reproduced, except in full, without prior written permission of the Company. 除非另有說明,此報告結果僅對測試之樣品負責,同時此樣品僅保留90天。本報告未經本公司書面許可,不可部份複製。
This document is issued by the Company subject to its General Conditions of Service (<a href="https://www.sgs.com/terms">www.sgs.com/terms</a> and conditions.htm) and Terms and Conditions for Electronic Documents (www.sgs.com/terms\_e-document.htm). Attention is drawn to the limitations of liability, indemnification and jurisdictional issues established therein. Even if printed this electronic document is to be treated as an original within the meaning of UCP 600 article 20b. The authenticity of this document may be verified at <a href="www.sgsonsite.com/authentication">www.sgsonsite.com/authentication</a>. Any holder of this document is advised that information contained hereon reflects the Company's findings at the time of its intervention only and within the limits of client's instructions, if any. The Company's sole responsibility is to its Client and this document does not exonerate parties to a transaction from exercising all their rights and obligations under the transaction documents.

No.134, Wu Kung Road, Wuku Industrial Zone, Taipei County, Taiwan /台北縣五股工業區五工路 134 號 www.tw.sgs.com

台灣檢驗科技股份有限公司

t (886-2) 2299-3279 f (886-2) 2298-0488

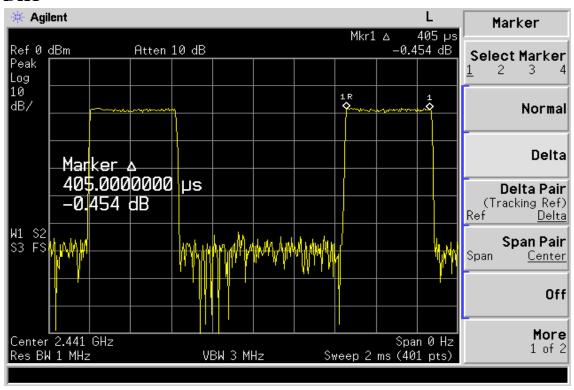


Report No.: EF/2008/C0002 Issue Date: Jan. 12, 2009

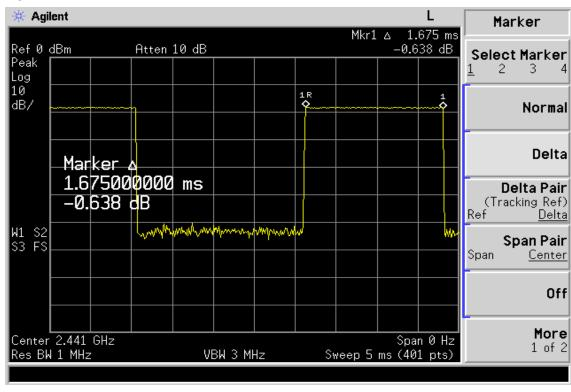
Page: 60 of 67

### CH-Mid

### DH1



## DH3



Unless otherwise stated the results shown in this test report refer only to the sample(s) tested and such sample(s) are retained for 90 days only. This test report cannot be reproduced, except in full, without prior written permission of the Company. 除非另有說明,此報告結果僅對測試之樣品負責,同時此樣品僅保留90天。本報告未經本公司書面計可,不可部份複製。 This document is issued by the Company subject to its General Conditions of Service (<a href="www.sgs.com/terms">www.sgs.com/terms</a> and conditions, htm) and Terms and Conditions for Electronic Documents (<a href="www.sgs.com/terms\_e-document.htm">www.sgs.com/terms\_e-document.htm</a>). Attention is drawn to the limitations of liability, indemnification and jurisdictional issues established therein. Even if printed this electronic document is to be treated as an original within the meaning of UCP 600 article 20b. The authenticity of this document may be verified at <a href="www.sgs.com/authentication">www.sgs.com/authentication</a>, Any holder of this document is advised that information contained hereon reflects the Company's findings at the time of its intervention only and within the limits of client's instructions, if any. The Company's sole responsibility is to its Client and this document does not excensely apriled that the first and obligations under the transaction documents.

SGS Taiwan Ltd. No.134, Wu Kung Road, Wuku Industrial Zone, Taipei County, Taiwan /台北縣五股工業區五工路 134 號

台灣檢驗科技股份有限公司

t (886-2) 2299-3279

f (886-2) 2298-0488

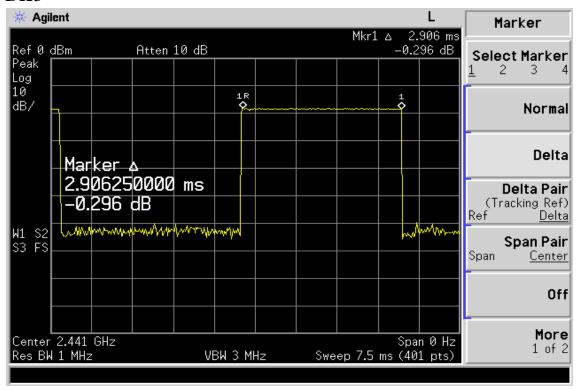
www.tw.sgs.com



Report No.: EF/2008/C0002 Issue Date: Jan. 12, 2009

Page: 61 of 67

## DH5



Unless otherwise stated the results shown in this test report refer only to the sample(s) tested and such sample(s) are retained for 90 days only. This test report cannot be reproduced, except in full, without prior written permission of the Company. 除非另有說明,此報告結果僅對測試之樣品負責,同時此樣品僅保留90天。本報告未經本公司書面許可,不可部份複製。 This document is issued by the Company subject to its General Conditions of Service (<a href="www.sgs.com/terms">www.sgs.com/terms</a> and conditions.htm) and Terms and Conditions for Electronic Documents (<a href="www.sgs.com/terms\_e-document.htm">www.sgs.com/terms\_e-document.htm</a>). Attention is drawn to the limitations of liability, demandication and jurisdictional issues established therein. Even if printed this electronic document is to be treated as an original within the meaning of UCP 600 article 20b. The authenticity of this document may be verified at <a href="www.sgs.com/authentication">www.sgs.com/authentication</a>, Any holder of this document is advised that information contained hereon reflects the Company's findings at the time of its intervention only and within the limits of client's instructions, if any. The Company's sole responsibility is to its Client and this document does not excensive parties to a transaction from exercising all their rights and obligations under the transaction documents.

SGS Taiwan Ltd. No.134, Wu Kung Road, Wuku Industrial Zone, Taipei County, Taiwan /台北縣五股工業區五工路 134 號

台灣檢驗科技股份有限公司 t (886-2) 2299-3279 f (886-2) 2298-0488 www.tw.sgs.com Member of SGS Group

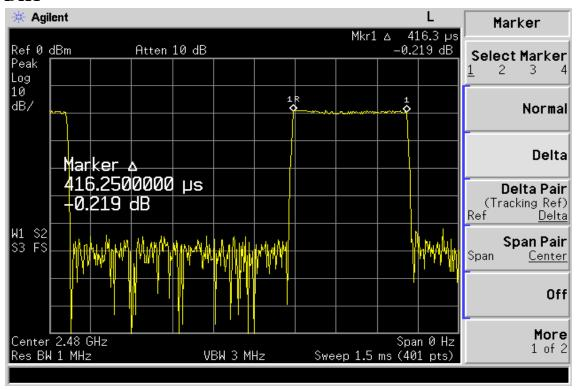


Report No.: EF/2008/C0002 Issue Date: Jan. 12, 2009

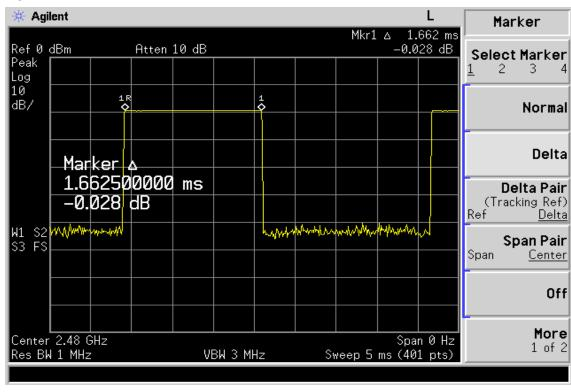
Page: 62 of 67

# CH-High

### DH1



## DH3



Unless otherwise stated the results shown in this test report refer only to the sample(s) tested and such sample(s) are retained for 90 days only. This test report cannot be reproduced, except in full, without prior written permission of the Company. 除非另有說明,此報告結果僅對測試之樣品負責,同時此樣品僅保留90天。本報告未經本公司書面許可,不可部份複製。 This document is issued by the Company subject to its General Conditions of Service (<a href="www.sgs.com/terms">www.sgs.com/terms</a> and conditions.htm) and Terms and Conditions for Electronic Documents (<a href="www.sgs.com/terms\_e-document.htm">www.sgs.com/terms\_e-document.htm</a>). Attention is drawn to the limitations of liability, indemnification and jurisdictional issues established therein. Even if printed this electronic document is to be treated as an original within the meaning of UCP 600 article 20b. The authenticity of this document may be verified at <a href="www.sgs.sonsite.com/authentication">www.sgs.sonsite.com/authentication</a>. Any holder of this document is advised that information contained hereon reflects the Company's findings at the time of its intervention only and within the limits of client's instructions, if any. The Company's sole responsibility is to its Client and this document does not excensible parties to a transaction from exercising all their rights and obligations under the transaction documents.

SGS Taiwan Ltd. No.134, Wu Kung Road, Wuku Industrial Zone, Taipei County, Taiwan/台北縣五股工業區五工路 134 號

台灣檢驗科技股份有限公司

t (886-2) 2299-3279

f (886-2) 2298-0488

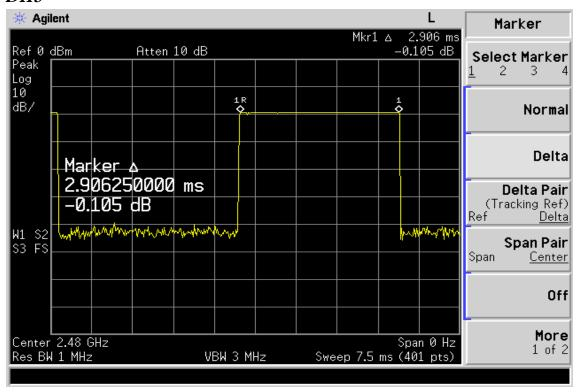
www.tw.sgs.com



Report No.: EF/2008/C0002 Issue Date: Jan. 12, 2009

Page: 63 of 67

# DH5



Unless otherwise stated the results shown in this test report refer only to the sample(s) tested and such sample(s) are retained for 90 days only. This test report cannot be reproduced, except in full, without prior written permission of the Company. 除非另有說明,此報告結果僅對測試之樣品負責,同時此樣品僅保留90天。本報告未經本公司書面許可,不可部份複製。 This document is issued by the Company subject to its General Conditions of Service (<a href="www.sgs.com/terms">www.sgs.com/terms</a> and conditions.htm) and Terms and Conditions for Electronic Documents (<a href="www.sgs.com/terms\_e-document.htm">www.sgs.com/terms\_e-document.htm</a>). Attention is drawn to the limitations of liability, indemnification and jurisdictional issues established therein. Even if printed this electronic document is to be treated as an original within the meaning of UCP 600 article 20b. The authenticity of this document may be verified at <a href="www.sgs.sonsite.com/authentication">www.sgs.sonsite.com/authentication</a>. Any holder of this document is advised that information contained hereon reflects the Company's findings at the time of its intervention only and within the limits of client's instructions, if any. The Company's sole responsibility is to its Client and this document does not excensible parties to a transaction from exercising all their rights and obligations under the transaction documents.

SGS Taiwan Ltd. No.134, Wu Kung Road, Wuku Industrial Zone, Taipei County, Taiwan /台北縣五股工業區五工路 134 號

台灣檢驗科技股份有限公司 t (886-2) 2299-3279 f (886-2) 2298-0488 www.tw.sgs.com Member of SGS Group



Report No.: EF/2008/C0002 **Issue Date: Jan. 12, 2009** 

Page: 64 of 67

# 13. Peak Power Spectral Density

# 13.1. Standard Applicable

According to §15.247(d), for direct sequence systems, the peak power spectral density conducted from the intentional radiator to the antenna shall not be greater than 8 dBm in any 3kHz band during any time interval of continuous transmission.

### 13.2. Measurement Procedure

- 1. Place the EUT on the table and set it in transmitting mode.
- 2. Remove the antenna from the EUT and then connect a low loss RF cable from the antenna port to the spectrum analyzer.
- 3. Set the spectrum analyzer as RBW = 3KHz, VBW = 10KHz, Span = 300KHz, Sweep=100s
- 4. Record the max. reading.
- 5. Repeat above procedures until all frequency measured were complete.

### 13.3. Measurement Result

BDR morde:

СН	RF Power Density	Cable loss	RF Power Density	Maximum Limit
	Reading (dBm)	(dB)	Level (dBm)	(dBm)
Low	-4.79	0.00	-4.79	8
Mid	-5.57	0.00	-5.57	8
High	-4.78	0.00	-4.78	8

NOTE: offset: 0.5dB

### 13.4. Measurement Equipment Used:

Conducted Emission Test Site						
EQUIPMENT	MFR	MODEL	SERIAL	LAST	CAL DUE.	
TYPE		NUMBER	NUMBER	CAL.		
Spectrum Analyzer	Agilent	E4446A	MY43360126	04/19/2008	04/18/2010	
Spectrum Analyzer	Agilent	E7405A	US41160416	07/04/2008	07/03/2009	
Spectrum Analyzer	R&S	FSP 40	100034	02/22/2008	02/21/2009	
Low Loss Cable	HUBER+SUHNER	SUCOFLEX 104PEA	N/A	01/05/2009	01/04/2010	
Attenuator	Mini-Circuit	BW-S6W5	N/A	07/05/2008	07/04/2009	

Unless otherwise stated the results shown in this test report refer only to the sample(s) tested and such sample(s) are retained for 90 days only. This test report cannot be reproduced, except in full, without prior written permission of the Company. 除非另有說明,此報告結果僅對測試之樣品負責,同時此樣品僅保留90天。本報告未經本公司書面許可,不可部份複製。 This document is issued by the Company subject to its General Conditions of Service (<u>www.sgs.com/terms and conditions.htm</u>) and Terms and Conditions for Electronic Documents (www.sgs.com/terms\_e-document.htm). Attention is drawn to the limitations of liability, indemnification and jurisdictional issues established therein. Even if printed this electronic document is to be treated as an original within the meaning of UCP 600 article 20b. The authenticity of this document may be verified at <a href="www.sgsonsite.com/authentication">www.sgsonsite.com/authentication</a>. Any holder of this document is advised that information contained hereon reflects the Company's findings at the time of its intervention only and within the limits of client's instructions, if any. The Company's sole responsibility is to its Client and this document does not exonerate parties to a transaction from exercising all their rights and obligations under the transaction documents.

No.134, Wu Kung Road, Wuku Industrial Zone, Taipei County, Taiwan /台北縣五股工業區五工路 134 號 t (886-2) 2299-3279 www.tw.sgs.com

台灣檢驗科技股份有限公司

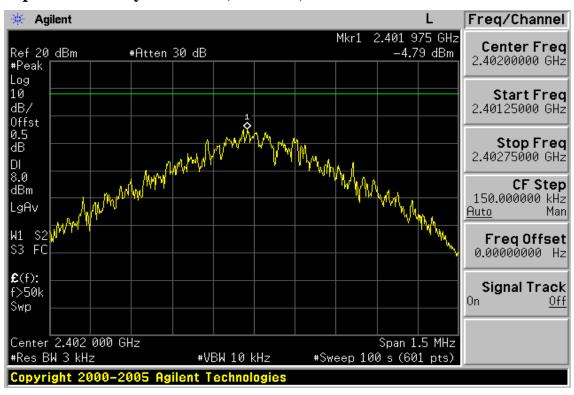
f (886-2) 2298-0488



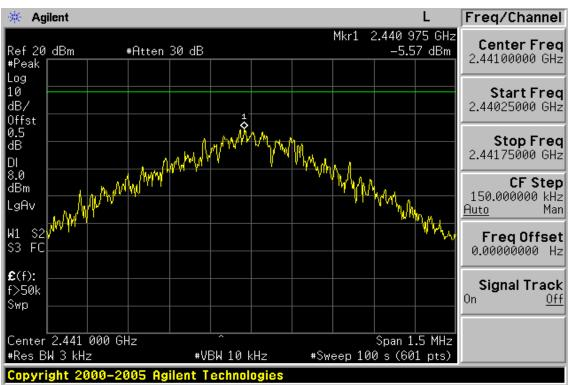
Report No.: EF/2008/C0002 Issue Date: Jan. 12, 2009

Page: 65 of 67

# **Power Spectral Density Test Plot (CH-Low)**



# **Power Spectral Density Test Plot (CH-Mid)**



Unless otherwise stated the results shown in this test report refer only to the sample(s) tested and such sample(s) are retained for 90 days only. This test report cannot be reproduced, except in full, without prior written permission of the Company. 除非另有說明,此報告結果僅對測試之樣品負責,同時此樣品僅保留90天。本報告未經本公司書面許可,不可部份複製。 This document is issued by the Company subject to its General Conditions of Service (<a href="www.sqs.com/terms">www.sqs.com/terms</a> and conditions,htm) and Terms and Conditions for Electronic Documents (<a href="www.sqs.com/terms\_e-document.htm">www.sqs.com/terms\_e-document.htm</a>). Attention is drawn to the limitations of liability, indemnification and jurisdictional issues established therein. Even if printed this electronic document is to be treated as an original within the meaning of UCP 600 article 20b. The authenticity of this document may be verified at <a href="www.sqs.com/authentication">www.sqs.com/authentication</a>, Any holder of this document is advised that information contained hereon reflects the Company's findings at the time of its intervention only and within the limits of client's instructions, if any. The Company's sole responsibility is to its Client and this document does not excensive parties to a transaction from exercising all their rights and obligations under the transaction documents.

SGS Taiwan Ltd. No.134, Wu Kung Road, Wuku Industrial Zone, Taipei County, Taiwan /台北縣五股工業區五工路 134 號

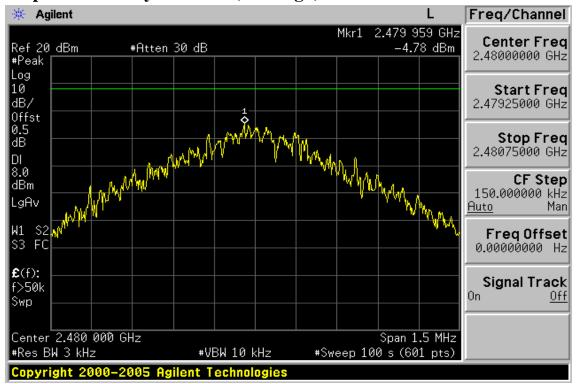
台灣檢驗科技股份有限公司 t (886-2) 2299-3279 f (886-2) 2298-0488 www.tw.sgs.com



Report No.: EF/2008/C0002 Issue Date: Jan. 12, 2009

Page: 66 of 67

# **Power Spectral Density Test Plot (CH-High)**



Unless otherwise stated the results shown in this test report refer only to the sample(s) tested and such sample(s) are retained for 90 days only. This test report cannot be reproduced, except in full, without prior written permission of the Company. 除非另有說明,此報告結果僅對測試之樣品負責,同時此樣品僅保留90天。本報告未經本公司書面許可,不可部份複製。 This document is issued by the Company subject to its General Conditions of Service (<a href="www.sgs.com/terms">www.sgs.com/terms</a> and conditions.htm) and Terms and Conditions for Electronic Documents (<a href="www.sgs.com/terms\_e-document.htm">www.sgs.com/terms\_e-document.htm</a>). Attention is drawn to the limitations of liability, indemnification and jurisdictional issues established therein. Even if printed this electronic document is to be treated as an original within the meaning of UCP 600 article 20b. The authenticity of this document may be verified at <a href="www.sgs.sonsite.com/authentication">www.sgs.sonsite.com/authentication</a>. Any holder of this document is advised that information contained hereon reflects the Company's findings at the time of its intervention only and within the limits of client's instructions, if any. The Company's sole responsibility is to its Client and this document does not excensible parties to a transaction from exercising all their rights and obligations under the transaction documents.

 SGS Taiwan Ltd.
 No.134, Wu Kung Road, Wuku Industrial Zone, Taipei County, Taiwan /台 北縣五股工業區五工路 134 號 t (886-2) 2299-3279
 f (886-2) 2298-0488
 www.tw.sgs.com

 科技股份有限公司
 t (886-2) 2299-3279
 f (886-2) 2298-0488
 www.tw.sgs.com

 Member of SGS Group



Report No.: EF/2008/C0002 **Issue Date: Jan. 12, 2009** 

Page: 67 of 67

# 14. ANTENNA REQUIREMENT

# 14.1. Standard Applicable

For intentional device, according to §15.203, an intentional radiator shall be designed to ensure that no antenna other than furnished by the responsible party shall be used with the device.

And according to §15.247(4)(1), system operating in the 2400-2483.5MHz bands that are used exclusively for fixed, point-to-point operations may employ transmitting antennas with directional gain greater than 6dBi provided the maximum peak output power of the intentional radiator is reduced by dB for every 3 dB that the directional gain of the antenna exceeds 6 dBi.

### 14.2. Antenna Connected Construction

The directional gains of antenna used for transmitting is 2.5dBi, and the antenna connector is designed with permanent attachment and no consideration of replacement. Please see EUT photo for details.

Unless otherwise stated the results shown in this test report refer only to the sample(s) tested and such sample(s) are retained for 90 days only. This test report cannot be reproduced, except in full, without prior written permission of the Company. 除非另有說明,此報告結果僅對測試之樣品負責,同時此樣品僅保留90天。本報告未經本公司書面許可,不可部份複製。 This document is issued by the Company subject to its General Conditions of Service (<u>www.sgs.com/terms and conditions.htm</u>) and Terms and Conditions for Electronic Documents (www.sgs.com/terms\_e-document.htm). Attention is drawn to the limitations of liability, indemnification and jurisdictional issues established therein. Even if printed this electronic document is to be treated as an original within the meaning of UCP 600 article 20b. The authenticity of this document may be verified at <a href="www.sgs.onsite.com/authentication">www.sgs.onsite.com/authentication</a>. Any holder of this document ment is advised that information contained hereon reflects the Company's findings at the time of its intervention only and within the limits of client's instructions, if any. The Company's sole responsibility is to its Client and this document does not exonerate parties to a transaction from exercising all their rights and obligations under the transaction documents.

No.134, Wu Kung Road, Wuku Industrial Zone, Taipei County, Taiwan /台北縣五股工業區五工路 134 號 www.tw.sgs.com