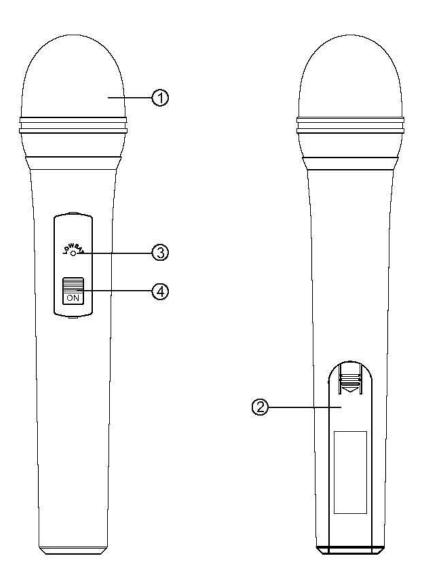
# **MICROPHONE-TRANSMITTER FEATURES**

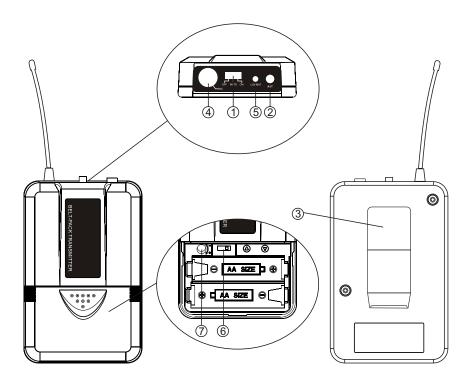


- 1. Grille: Protects the cartridge and help reducing the breath sounds and wind noise.
- 2. Battery Cover: Open itto install the battery.
- 3. Low Battery Indicator: Red light glows when it is lack of power and should renew the battery.
- 4. Power and Audio Mute Switch.

## HAND-HELD TRANSMITTER SPECIFICATIONS

LESS THAN 100mA
FM
±7 <b>0KH</b> z
238MM X 50MM X 50MM

### **BODY-PACK TRANSMITTER FEATURES**

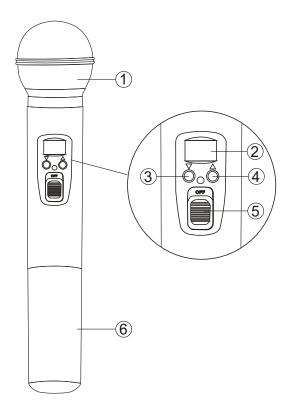


- 1. Power and Audio Mute Switch.
- 2. Antenna: Transmit the RF signal of transmitter.
- 3. Belt Clip: Attach the transmitter to the belt.
- 4. Audio Input Jack: it is suitable for lavalier system/headset system.
- 5. Low Battery Indicator: Red light glows when it is lack of power and should renew the battery.
- 6. State Setting Switch: Set the using state of lavalier system(L)/ headset system(H).
- 7. Gain Adjusting Volume: Adjust the transmitter audio input gain.

#### **BODY-PACK TRANSMITTER SPECIFICATIONS**

Power Requirements	1.5V AA battery X 2
Nominal Current Drain	LESS THAN 100mA
Modulation Type	FM
RF Output	MORE THAN 10dBm
Max Devia tion	±70KHz
Spurious Emission	MORE THAN 55dB
Dimensions	100MM X 65MM X 30MM

### TRANSMITTER FUNCTION & FEATURES



- 1. Grille: Protects the cartridge and help reducing the breath sounds and wind noise.
- 2. LCD Information Display: Show the transmitter frequency channel ect.
- 3. Down Function Button: Sets channel data.
- 4. Up Function Button: Sets channel data.
- 5. Power and Audio Mute Switch.
- 6.Battery Cover: Open it to install the battery.

#### HAND-HELD TRANSMITTER SPECIFICATIONS

Power Requirements	1.5V AA battery X 2
Nominal Current Drain	LESS THAN 100mA
Modulation Type	FM
RF Output	MORE THAN 10dBm
Max Deviation	±70KHz
Spurious Emission	MORE THAN 55dB
Dimensions	250MM X 51MM X 51MM

FCC Caution.

## § 15.19 Labelling requirements.

This device complies with part 15 of the FCC Rules. Operation is subject to the following two conditions: (1) This device may not cause harmful interference, and (2) this device must accept any interference received, including interference that may cause undesired operation.

#### § 15.21 Information to user.

Any Changes or modifications not expressly approved by the party responsible for compliance could void the user's authority to operate the equipment.

#### § 15.105 Information to the user.

Note: This equipment has been tested and found to comply with the lim its for a Class B digital device, pursuant to part 15 of the FCC Rule s. These limits are designed to provide reasonable protection against harmful interference in a residential installation. This equipment g enerates uses and can radiate radio frequency energy and, if not inst alled and used in accordance with the instructions, may cause harmful interference to radio communications. However, there is no guarantee that interference will not occur in a particular installation. If th is equipment does cause harmful interference to radio or television r eception, which can be determined by turning the equipment off and on , the user is encouraged to try to correct the interference by one or more of the following measures:

- -Reorient or relocate the receiving antenna.
- -Increase the separation between the equipment and receiver.
- -Connect the equipment into an outlet on a circuit different from that to which the receiver is connected.
- -Consult the dealer or an experienced radio/TV technician for help.