

Figure 1 - Radiated Emissions Test Setup, 1GHz - 25GHz, Monopole Antenna




Figure 2 - Radiated Emissions Test Setup, 30MHz - 1GHz, Monopole Antenna




Figure 3 - Radiated Emissions Test Setup, 30MHz – 1GHz, Panel Antenna



Figure 4 - Radiated Emissions Test Setup, 1GHz - 25GHz, Panel Antenna




Figure 5 - Conducted Emissions Test Setup



Figure 6 - Conducted Emissions Test Setup