

Report No.: R2209A0850

SAR Test Setup



Picture 1: Left Hand Touch Cheek Position



Picture 2: Left Hand Tilt 15 Degree Position





Picture 3: Right Hand Touch Cheek Position




Picture 4: Right Hand Tilt 15 Degree Position





Picture 5: Back Side, the distance from handset to the bottom of the Phantom is 10mm



Picture 6: Back Side, the distance from handset to the bottom of the Phantom is 10mm (With Earphone)






Picture 7: Front Side, the distance from handset to the bottom of the Phantom is 10mm



Picture 8: Left Edge, the distance from handset to the bottom of the Phantom is 10mm






Picture 9: Right Edge, the distance from handset to the bottom of the Phantom is 10mm



Picture 10: Top Edge, the distance from handset to the bottom of the Phantom is 10mm






Picture 11: Bottom Edge, the distance from handset to the bottom of the Phantom is 10mm



Picture 12: Back Side, the distance from handset to the bottom of the Phantom is 0mm





Picture 13: Back Side, the distance from handset to the bottom of the Phantom is 0mm (With Earphone)



Picture 14: Bottom Edge, the distance from handset to the bottom of the Phantom is 0mm