# **Appendix A. Test Photos**

Page No. : A1 of A6 FCC ID : QLY-RR10 FCC TEST REPORT Report No.: FR281314

## 1 Photographs of Conducted Emissions Test Configuration



**FRONT VIEW** 



**REAR VIEW** 

Page No. : A2 of A6 FCC ID : QLY-RR10




**SIDE VIEW** 


Page No. : A3 of A6 FCC ID : QLY-RR10 FCC TEST REPORT Report No. : FR281314

### 2 Photographs of Radiated Emissions Test Configuration

For radiated emissions 9kHz~30MHz




**FRONT VIEW** 




**REAR VIEW** 

Page No. : A4 of A6 FCC ID : QLY-RR10 FCC TEST REPORT Report No. : FR281314

#### For radiated emissions 30MHz~1GHz




#### **FRONT VIEW**



#### **REAR VIEW**

Page No. : A5 of A6 FCC ID : QLY-RR10 FCC TEST REPORT Report No. : FR281314

EUT take a close-up.



FRONT VIEW

Page No. : A6 of A6 FCC ID : QLY-RR10