
# **Appendix A. Test Photos**

Page No. : A1 of A6 Issued Date : Feb. 26, 2008 FCC ID : QLE-GBU421

## 1. Photographs of Conducted Emissions Test Configuration



**FRONT VIEW** 



**REAR VIEW** 

Page No. : A2 of A6 Issued Date : Feb. 26, 2008 FCC ID : QLE-GBU421




**SIDE VIEW** 


Page No. : A3 of A6 Issued Date : Feb. 26, 2008 FCC ID : QLE-GBU421

## 2. Photographs of Radiated Emissions Test Configuration

For radiated emissions 9kHz~30MHz




**FRONT VIEW** 




**REAR VIEW** 

Page No. : A4 of A6 Issued Date : Feb. 26, 2008 FCC ID : QLE-GBU421

#### For radiated emissions 30MHz~1GHz




#### **FRONT VIEW**




**REAR VIEW** 

Page No. : A5 of A6
Issued Date : Feb. 26, 2008
FCC ID : QLE-GBU421

#### For radiated emissions above 1GHz



### FRONT VIEW



**REAR VIEW** 

 Page No.
 : A6 of A6

 Issued Date
 : Feb. 26, 2008

 FCC ID
 : QLE-GBU421