
Appendix D


Photographs

- 1. SAR measurement System
- 2. Photographs of Tissue Simulate Liquid
- 3. Photographs of EUT test position
- 4. EUT Constructional Details

1. SAR measurement System



2. Photographs of Tissue Simulate Liquid






Photo 13: Tissue Simulant Liquid for Head 5G

Photo 14: Tissue Simulant Liquid for Body 5G





Photo 21: Front side 10mm Photo 22: Back side 10mm Photo 23: Left side 10mm Photo 24: Right side 10mm Photo 26: Bottom side 10mm Photo 25: Top side 10mm

Photo 27: Front side 0mm Photo 28: Back side 0mm Photo 30: Right side 0mm Photo 29: Left side 0mm Photo 31: Top side 0mm Photo 32: Bottom side 0mm



4. EUT Constructional Details

