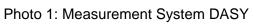


Appendix No.: SYBH(Z-SAR)006112017-2D

## Appendix D. Photo documentation

Table of contents				
Test Facility				
Test Positions				
Liquid depth				

## **Test Facility**





## **Test Positions**

Photo 2:Front View				
Harring				
9 10 1. 2	3 4 5 6	7 8 9 20 1 2 3	A 5	
Photo 4: Left Touch				

Photo 3: Back View





Photo 5: Left Tilt



Photo 6 Right Touch



Photo 7: Right Tilt




Photo 8: Bottom Side 0mm With Protected Cover 1# Photo 10: Bottom Side 10mm With Protected Cover 1#

Photo 9: Bottom Side 0mm With Protected Cover 2#



Photo 11: Bottom Side 10mm With Protected Cover 2#



Photo 12: Front Side 15mm With Protected Cover 1#



Photo 13: Front Side 15mm With Protected Cover 2#







Photo 20: Top Side 10mm



Photo 22: Front Side 8mm



Photo 21: Bottom Side 10mm

Photo 23: Bottom Side 8mm



Photo 24: Back Side 7mm




Photo 25: Front Side 0mm






Photo 26: Back Side 0mm







Photo 28: Top Side 0mm

Photo 29: Bottom Side 0mm





## Liquid depth

Photo 30: HBBL600-6000MHz Depth (15.2cm)



Photo 31: MBBL600-6000MHz Depth (15.2cm)




Photo 32: MBBL600-6000MHz Depth (15.2cm)

