

Appendix Ⅱ

Internal Photographs

Model Number: HUAWEI Bar 500

Photo-04 Internal view 1




Photo-05 Internal view 2





Photo-06 Component view of VC84UDDA board






Photo-07 Bottom view of VC84UDDA board




Photo-08 Component view of VC84UDMA board




Photo-09 Bottom view of VC84UDMA board




Photo-10 Component view of VC84UDVA board




Photo-11 Bottom view of VC84UDVA board




Photo-12 Bottom view of VC84UDBA board




Photo-13 Component view of VC84UDBA board





Photo-14 Antenna (Manufacturer : NIPPO)

Chain 1 Antenna



Chain 0 Antenna

Photo-15 Wireless module




Photo-16 Wireless module




Photo-17 Wireless module




Photo-18 Wireless module




Photo-19 Wireless module



Photo-20 Wireless module




Photo-21 Wireless module




Photo-22 Wireless module



END