


TEST SETUP PHOTOS


for Part 2,22

Occupied Bandwidth, Conducted Power Measurement, Spurious Emission At Antenna Terminals (+/- 1MHz), Conducted Spurious Emission Measurement Setup




Unilab(Shanghai) Co.,Ltd. Report No. : UL05420160430FCC004-3


Unil@b Page 2 of 3



Frequency Stability Under Temperature & Voltage Variations Setup







ERP Test, Radiated Spurious Measurement(30MHz to 1GHz) Setup

Radiated Spurious Measurement (Above 1GHz), EIRP Test Setup

