
10. SETUP PHOTOS


10.1. ANTENNA PORT CONDUCTED RF MEASUREMENT SETUP




DATE: MAY 13, 2015

IC: 4324A-BRCM1089

10.2. RADIATED RF MEASUREMENT SETUP (BELOW 1 GHz)






DATE: MAY 13, 2015


IC: 4324A-BRCM1089


10.3. RADIATED RF MEASUREMENT SETUP (ABOVE 1 GHz)





10.4. POWERLINE CONDUCTED EMISSIONS MEASUREMENT SETUP





END OF REPORT

Page 55 of 55