

# 10. SETUP PHOTOS

## ANTENNA PORT CONDUCTED RF MEASUREMENT SETUP




### **RADIATED RF MEASUREMENT SETUP**





## POWERLINE CONDUCTED EMISSIONS MEASUREMENT SETUP





# **END OF REPORT**

Page 54 of 54