
12. SETUP PHOTOS


ANTENNA PORT CONDUCTED RF MEASUREMENT SETUP




RADIATED RF MEASUREMENT SETUP










POWERLINE CONDUCTED EMISSIONS MEASUREMENT SETUP





DYNAMIC FREQUENCY SELECTION MEASUREMENT SETUP





END OF REPORT

Page 591 of 591