

## **PHOTOS - TEST SETUP**

Company: Aruba Networks, Hewlett Packard Enterprise Company

Product Name: Three Ships Variant 2


Report No.: HPEN149 - FCC & IC Test Setup Photos

Title: HPEN149 FCC & IC Test Setup Photos



1. Test Setup Photographs

1.1.1. Test Setup - CE - AC Conducted Emissions



To: Serial #:

POE AC Mains





POE AC Mains side




| Tit    | е |
|--------|---|
| т      | 0 |
| Serial | # |

HPEN149 FCC & IC Test Setup Photos



**PS AC Mains** 






PS AC Mains side



Title: HPEN149 FCC & IC Test Setup Photos

## 1.1.2. Test Setup - RE#1 - Radiated Emissions - 3m Chamber

To: Serial #:



PoE Digital Emissions 1-6GHz



HPEN149 FCC & IC Test Setup Photos


PoE Digital Emissions 80-1000MHz

7 of 11



| Tit    | e |
|--------|---|
| Т      | 0 |
| Serial | # |

HPEN149 FCC & IC Test Setup Photos



PS Digital Emissions 1-6GHz



HPEN149 FCC & IC Test Setup Photos



PS Digital Emissions 80-1000MHz



HPEN149 FCC & IC Test Setup Photos

TX Spurious Emissions 1-18 GHz





575 Boulder Court Pleasanton, California 94566, USA Tel: +1 (925) 462 0304 Fax: +1 (925) 462 0306 www.micomlabs.com