### 10. APPENDIX II PHOTOGRAPHS OF TEST SETUP

### **Conducted Emission Set Up Photo**



Page 141 Rev. 00


Date of Issue: October 26, 2007



## **Radiated Emission Set up Photos**

### Mode 2







Page 142 Rev. 00

M821M Date of Issue: October 26, 2007

### Mode 5





Page 143 Rev. 00

## **Powerline Conducted Emissions Setup Photos**


### Mode 2





Page 144 Rev. 00


### Mode 5





Page 145 Rev. 00

# **Dynamic Frequency Selection Set Up Photo**



Page 146 Rev. 00