



# **SAR Exclusion Evaluation Report**

Applicant : Mobile Action Technology Inc.

Product Type : Bluetooth 4.0 Low Energy Wristband

Trade Name : Q-Band

Model Number : Q-68HR

Date of Received : Mar. 16, 2017

Test Period : Mar. 21, 2017

Date of Issued : Mar. 28, 2017

Issue by

Approved By

Tested By

Mark Duan)

A Test Lab Techno Corp.

No. 140-1, Changan Street, Bade District,

Taoyuan City 33465, Taiwan (R.O.C)

Tel: +886-3-2710188 / Fax: +886-3-2710190

Taiwan Accreditation Foundation accreditation number: 1330

(Bill Hu)

Tap Testing Laboratory

**Note:** This report shall not be reproduced except in full, without the written approval of A Test Lab Techno Corp. This document may be altered or revised by A Test Lab Techno Corp. personnel only, and shall be noted in the revision section of the document. The client should not use it to claim product endorsement by TAF, or any government agencies. The test results in the report only apply to the tested sample.





# **Revision History**

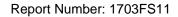
Rev.	Issue Date	Revisions Revised	
00	Mar. 28, 2017	Initial Issue	Snow Wang





# **Contents**

1.	Description of Equipment under Test (EUT)	4
2.	Reference Testing Standards	4
3.	SAR Test Exclusion	5
3.1	Conducted Power	6
3.2	Evaluation Results	6





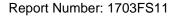
## 1. Description of Equipment under Test (EUT)

Applicant	Mobile Action Technology Inc. 5F., No.205-3, Sec.3, Beishin Rd., Shindian City Taipei Taiwan 231				
Manufacturer	Heisei Technology Co., Ltd. 2F.,No.5,Aly.8,Ln.45.,Baoxing Rd.,Xindian Dist.,New Taipei City 231,Taiwan,R.O.C.				
Product Type	Bluetooth 4.0 Low Ener	gy Wristband			
Trade Name	Q-Band				
Model Number	Q-68HR				
FCC ID	Q7Z-17H68R1				
Operate Freq. Band	Frequency Range (MHz)	Modulation Type	Data Rate (Mbps)	Number of Channels	
Bluetooth LE	2402 ~ 2480	GFSK	1	40	
Antenna information	Туре		Max. Gain (dBi)		
	FPC Ante	enna	-5.10		

The above equipment was tested by A Test Lab Techno Corp. For compliance with the requirements set forth in 47 CFR § 2.1093. The results of testing in this report apply only to the product/system, which was tested. Other similar equipment will not necessarily produce the same results due to production tolerance and measurement uncertainties.

## 2. Reference Testing Standards

Standard	Standard Description	
ANSI/IEEE C95.1	American National Standard safety levels with respect to human exposure to radio frequency electromagnetic fields, 300 KHz to 100 GHz, New York.	1992
IEEE 1528	IEEE Recommended Practice for Determining the Peak Spatial-Average Specific Absorption Rate (SAR) in the Human Head From Wireless Communications Devices: Measurement Techniques.	2013
FCC 47 CFR Part 2.1093	Radiofrequency radiation exposure evaluation: portable devices.	
FCC KDB 865664 D01	SAR measurement 100 MHz to 6 GHz - describes SAR measurement procedures for devices operating between 100 MHz to 6 GHz	v01r04
FCC KDB 865664 D02	RF Exposure Reporting - provides general reporting requirements as well as certain specific information required to support MPE and SAR compliance.	v01r02
FCC KDB 447498 D01	General RF Exposure Guidance - provides guidance pertaining to RF exposure requirements for mobile and portable device equipment authorizations.	v06





### 3. SAR Test Exclusion

As RF exposure evaluation of portable device, SAR test is not required when the evaluation results. According to KDB 447498 4.3.1, unless excluded by specific FCC test procedures, portable devices shall include SAR data for equipment approval. SAR test necessity will be based on the exclusion result.

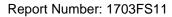
The test exclusion refers KDB 447498 as below:

### ≤50mm:

[(max. power of channel, including tune-up tolerance, mW)/(min. test separation distance, mm)]  $\cdot$  [ $\sqrt{f(GHz)}$ ]  $\leq$  3.0 for 1-g SAR and  $\leq$  7.5 for 10-g extremity SAR

### >50mm and <200mm:

- a) [Power allowed at numeric threshold for 50 mm in step 1) + (test separation distance 50 mm)-( f(MHz)/150)] mW, at 100 MHz to 1500 MHz
- b) [Power allowed at numeric threshold for 50 mm in step 1) + (test separation distance 50 mm)·10] mW at > 1500
  MHz and ≤ 6 GHz





### 3.1 Conducted Power

The conducted power turn-up tolerance, please reference manufacturer specification.

Operate Band	Band Modulation Type Frequency (MHz)		Average Power (dBm)	
	GFSK	2402	3.96	
Bluetooth LE		2440	3.89	
		2480	3.86	

### 3.2 Evaluation Results

The evaluation of SAR test reduction according to KDB447498

SAR test is not required when the results showed "EXEMPT".

	Body SAR test reduction								
	Ant. Used	Operate Band	Frequency (GHz)	Power		Distance of Ant. To User		Calculated threshold value	
				(dBm)	(mW)	Front (mm)	Back (mm)	Front	Back
Dhuston	Dlustooth Antonna	tooth Antenna Bluetooth LE (GFSK) 2.4	2.40	.48 4	3	5	5	0.9	0.9
	Biuelootii Antenna		2.48					EXEMPT	EXEMPT

- Note: 1. Calculated Value include string "mW",that is meam through compare output power with threshold, if the output power more than threshold value the SAR test should be perform. Otherwise,the SAR test could be exempt. (> 50mm).
  - 2. Calculated Value only inculde number format, that is mean through compare output power with threshold, if the Calculated value more than 3, the SAR test should be perform. Otherwise, the SAR test could be exempt. (<50mm).
  - 3. When an antenna qualifies for the standalone SAR test exclusion of KDB 447498 section 4.3.1 and also transmits simultaneously with other antennas, the standalone SAR value must be estimated according to KDB 447498 section "4.3.2. Simultaneous transmission SAR test exclusion considerations b) ".
  - 4. We used highest frequency and power, that result should be evaluated the worst case.
  - 5. Power and distance are rounded to the nearest mW and mm before calculation.
  - 6. The result is rounded to one decimal place for comparison.