

PHOTOS - INTERNAL

Company: Radwin

Product Name: RADWIN JET DUO 5.x/5.x GHz


Report No.: RDWN69 - Internal Photos

Serial #:



1. Internal Photographs

1.1.1. Product - Internal




Full Antenna Array



RDWN69 Internal Photos

To: Serial #:



Lower Array Antenna Backing


Issue Date: 12 September 2019

Page: 3 of 24



RDWN69 Internal Photos

Serial #:



Lower Array Back


Issue Date: 12 September 2019

Page: 4 of 24



RDWN69 Internal Photos

To: Serial #:



Lower Array Back Shields Removed


Issue Date: 12 September 2019

Page: 5 of 24



RDWN69 Internal Photos

To: Serial #:



Lower Array Front


Issue Date: 12 September 2019

Page: 6 of 24



RDWN69 Internal Photos

To: Serial #:



Lower Array RF Circuits 1-3 and 9-11

Issue Date: 12 September 2019


7 of 24

Page:



RDWN69 Internal Photos

Serial #:




Lower Array RF Circuits 4-6 and 11-14



RDWN69 Internal Photos

To: Serial #:



Lower Array RF Circuits 6-8 and 14-16

Issue Date: 12 September 2019

9 of 24

Page:



RDWN69 Internal Photos

Serial #:



Main Board

Issue Date: 12 September 2019

Page:

10 of 24



RDWN69 Internal Photos

Serial #:



Main Board Back

Issue Date: 12 September 2019

Page:


11 of 24



RDWN69 Internal Photos

To: Serial #:

Title:



Main Board Front

Issue Date: 12 September 2019 Page: 12 of 24









RF Module 1 Back



RDWN69 Internal Photos

Serial #:



RF Module 1 Front

Issue Date: 12 September 2019

Page: 14 of 24



RDWN69 Internal Photos

To: Serial #:



RF Module 2 Back

12 September 2019 Issue Date:

Page: 15 of 24



RDWN69 Internal Photos

To: Serial #:




RF Module 2 Front



RDWN69 Internal Photos

Serial #:




Upper Array Antenna Backing



RDWN69 Internal Photos

To: Serial #:



Upper Array Back

Issue Date: 12 September 2019

Page: 18 of 24



RDWN69 Internal Photos

To: Serial #:



Upper Array Back Shields Removed

Issue Date: 12 September 2019

Page: 19 of 24







Upper Array Front

Issue Date: 12 September 2019

20 of 24 Page:










Upper Array RF Circuits 1-3 and 9-11



RDWN69 Internal Photos

To: Serial #:



Upper Array RF Circuits 4-6 and 10-13

12 September 2019 Issue Date:









Upper Array RF Circuits 6-8 and 14-16





575 Boulder Court Pleasanton, California 94566, USA Tel: +1 (925) 462 0304 Fax: +1 (925) 462 0306 www.micomlabs.com