## 1. Photographs of Tested E.U.T.



Figure 1 Top View External



Figure 2 Bottom View External



Figure 3 Rear View



Figure 4 Front View




Figure 5 PCB in Case



Figure 6 PCB Side 1




Figure 7 PCB Shield Removed




Figure 8 PCB Side 2