
SETUP PHOTOS

RADIATED EMISSION BELOW 30 MHz

FACE ON





Page 24 of 28

FACE OFF






RADIATED EMISSION ABOVE 30 MHz






TEMPERATURE CHAMBER ENVIRONMENT



AC MAINS LINE CONDUCTED EMISSION





END OF REPORT

Page 28 of 28