## APPENDIX F: SAR TEST SETUP PHOTOGRAPHS

FCC ID PY7PM-0620		SAR EVALUATION REPORT	SONY	Reviewed by: Quality Manager
Test Dates:	DUT Type:			APPENDIX F:
05/06/13 - 08/01/13	Portable Handset			Page 1 of 10
© 2013 PCTEST Engineering Laboratory, Inc.				REV 12.5 M



SAR Test Setup Photo 1 – Right Cheek



SAR Test Setup Photo 2 – Right Tilt

FCC ID PY7PM-0620		SAR EVALUATION REPORT	SONY	<b>Reviewed by:</b> Quality Manager
Test Dates:	DUT Type:			APPENDIX F:
05/06/13 - 08/01/13	Portable Handset			Page 2 of 10
© 2013 PCTEST Engineering Laboratory, Inc.				REV 12.5 M



SAR Test Setup Photo 3 – Left Cheek



SAR Test Setup Photo 4 – Left Tilt

FCC ID PY7PM-0620		SAR EVALUATION REPORT	SONY	Reviewed by: Quality Manager
Test Dates:	DUT Type:			APPENDIX F:
05/06/13 - 08/01/13	Portable Handset			Page 3 of 10
© 2013 PCTEST Engineering Laboratory, Inc.				REV 12.5 M



SAR Test Setup Photo 5 – Back Side at 1.0 cm




SAR Test Setup Photo 6 – Back Side at 1.5 cm

FCC ID PY7PM-0620		SAR EVALUATION REPORT	SONY	Reviewed by: Quality Manager
Test Dates:	DUT Type:			APPENDIX F:
05/06/13 - 08/01/13	Portable Handset			Page 4 of 10
© 2013 PCTEST Engineering Laboratory, Inc.				REV 12.5 M 05/20/2013



SAR Test Setup Photo 7 – Front Side at 1.0 cm



SAR Test Setup Photo 8 – Front Side at 1.5 cm

FCC ID PY7PM-0620		SAR EVALUATION REPORT	SONY	Reviewed by: Quality Manager
Test Dates:	DUT Type:			APPENDIX F:
05/06/13 - 08/01/13	Portable Handset			Page 5 of 10
© 2013 PCTEST Engineering Laboratory, Inc.				REV 12.5 M




SAR Test Setup Photo 9 – Top Edge at 1.0 cm



SAR Test Setup Photo 10 – Bottom Edge at 1.0 cm

FCC ID PY7PM-0620		SAR EVALUATION REPORT	SONY	Reviewed by: Quality Manager
Test Dates:	DUT Type:			APPENDIX F:
05/06/13 - 08/01/13	Portable Handset			Page 6 of 10
© 2013 PCTEST Engineering Lab	oratory, Inc.			REV 12.5 M



SAR Test Setup Photo 11 - Right Edge at 1.0 cm



SAR Test Setup Photo 12 – Left Edge at 1.0 cm

FCC ID PY7PM-0620		SAR EVALUATION REPORT	SONY	Reviewed by: Quality Manager
Test Dates:	DUT Type:			APPENDIX F:
05/06/13 - 08/01/13	Portable Handset			Page 7 of 10
© 2013 PCTEST Engineering Laboratory, Inc.				REV 12.5 M



SAR Test Setup Photo 13 – Back Side at 0.3 cm




SAR Test Setup Photo 14 – Front Side at 0.3 cm

FCC ID PY7PM-0620		SAR EVALUATION REPORT	SONY	<b>Reviewed by:</b> Quality Manager
Test Dates:	DUT Type:			APPENDIX F:
05/06/13 - 08/01/13	Portable Handset			Page 8 of 10
© 2013 PCTEST Engineering	Laboratory, Inc.			REV 12.5 M




SAR Test Setup Photo 15 – Top Edge at 0.3 cm



SAR Test Setup Photo 16 – Bottom Edge at 0.3 cm

FCC ID PY7PM-0620		SAR EVALUATION REPORT	SONY	<b>Reviewed by:</b> Quality Manager
Test Dates:	DUT Type:			APPENDIX F:
05/06/13 - 08/01/13	Portable Handset			Page 9 of 10
© 2013 PCTEST Engineering Labor	© 2013 PCTEST Engineering Laboratory, Inc.			REV 12.5 M 05/20/2013



SAR Test Setup Photo 16 – Right Edge at 0.3 cm





FCC ID PY7PM-0620		SAR EVALUATION REPORT	SONY	<b>Reviewed by:</b> Quality Manager
				Quality Manager
Test Dates:	DUT Type:			APPENDIX F:
05/06/13 - 08/01/13	Portable Handset			Page 10 of 10
© 2013 PCTEST Engineering L	© 2013 PCTEST Engineering Laboratory, Inc.			REV 12.5 M