

Pic.1 Radiated spurious emission



**Pic.2 Conducted emission** 






Pic.1 Radiated emission




**Pic.2 Conducted emission** 





Pic.1 Radiated emission





Pic.1 Radiated emission




**Pic.2 Conducted emission** 



#### ANNEX B: PHOTOGRAPHS OF THE TEST SET-UP

**Layout of Radiated Spurious Emission Test** 



\*\*\* END OF REPORT BODY \*\*\*




## ANNEX B: PHOTOGRAPHS OF THE TEST SET-UP

## **Layout of Conducted Test**




\*\*\* END OF REPORT BODY \*\*\*





Picture C-1: Field Strength Measurements (Below 30MHz)





Picture C-2: Field Strength Measurements (Above 30MHz)

\*\*\*END OF REPORT\*\*\*