

Sony Ericsson

XPERIA pro

Startup guide

SE-221 88 Lund, Sweder

Welcome

Digital User guide

This Startup guide is aimed at getting you through the first hour of using your new phone. As part of our Greenheart™ initiatives, we have placed a full-length User guide in the phone and on the web. By keeping the full User guide in digital format, we have cut down substantially on the amount of paper we print. You can find more information on how to access the in-phone User guide and other support at the end of this Startup guide.

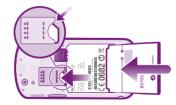
Important information Please read the Important information leaflet before you use your mobile phone.

Assembly

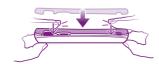
To remove the battery cover



To insert the SIM card and the battery



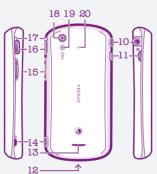
To attach the battery cover



Phone basics

Phone overview





1. Connector for 11. Power key charger/USB cable 12. Strap hole 2. Front camera 13. Speaker 3. Light sensor 14. Camera key 4. Touch screen 15. Volume key/Zoom 5. Menu key 16. HDMI connector 6. Home kev 17. Notification LED/ 7. Back key Battery status Slideout keyboard 18. Camera lens 9. Ear speaker 10. Headset connector 19. Camera LED flash 20. Second microphone

Turning on the phone

To turn on the phone



To enter your SIM card PIN code • Tap the numbers on the screen to enter the personal identification number (PIN) for your SIM card.

Waking up the screen

To activate the screen Press or press briefly. To unlock the screen



• Drag the i icon to the right across the screen.

Using the hardware keys



Back

 Go back to the previous screen · Close the on-screen keypad, a dialog box, an options menu, or the Notification panel

☆ Home

- Go to the Home screen or to the Application screen from any application or screen
- Press and hold to open a window showing your most recently used applications

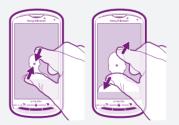
E Menu

 Open a list of options available in the current screen or application

 Tap the item. To scroll



to scroll on the screen.



 Place two fingers on the screen at once and pinch them together (to zoom out) or spread them apart (to zoom in).

Typing text

- Slide-out keyboard
- On-screen keyboard Phonepad

Using the touch screen

To open or highlight an item

Drag or flick your finger in the direction you want

To zoom with two fingers

Use one of the following methods to type text containing letters, numbers and other characters:

! When you are using the slide-out keyboard, the on-screen input methods become unavailable.

Using the slide-out keyboard



- 1 Change the character case and turn on the caps lock. For some languages, this key is used to access extra characters in the language.
- 2 Mode toggle key Press here to activate associated keys featuring characters of the same colour. For example, press this key once and then press the "Q" key to enter "1"
- 3 Display symbols and smileys
- 4 Enter a space
- 5 Navigate left and right within a text field, or among other word and character options
- 6 Navigate up and down within a text field, across rows, or among other word and character options
- 7 Open the text input settings menu to change, for example, the Writing languages.
- 8 Enter a carriage return or confirm text input
- 9 Delete a character before the cursor
- All illustrations are for illustration purposes only and may not accurately depict the actual phone.

Type & Send

Use the Type & Send widget as a clipboard for typing text. First type some text and then decide what to do with it. For example, you can decide to send it as a text message, an email or a Facebook™ post.

To use the Type & Send widget

- 1 From your Home screen, scroll left or right to find the Type & Send widget. The widget should be displayed at the top of the screen.
- 2 Slide out the keyboard and type some text in the text entry field using the keyboard keys.
- 3 After you type your text , tap 🔛, select a sending method, and then follow the on-screen instructions.
- 4 To use your text in a search, tap (2) and select a search engine.

Set up your phone

The first time you start your phone, a setup guide explains basic phone functions and helps you enter essential settings. You can also access the setup guide later.

 $\overline{\checkmark}$

To access the setup guide 1 From the Home screen, tap III. 2 Tap Setup guide.

Android[™] – what and why?

An Android[™] phone is based on an open source platform, and is pre-loaded with Google™ services. To make the best out of any provided Google™ services, you should create a Google™ account and sign in to it when you first start your phone. With the account, you can extend the functionality of the phone by downloading applications and games from a constantly growing collection at Android Market[™]. You need to have Internet access for many of the features in Android.

Accounts and services

Use online services in your phone. Sign in with your existing account or sign up and create an account.

S Google[™] account

Use Gmail[™] to send emails, Google Talk[™] to chat with friends, and Android Market™ to download applications.

Sony Ericsson account

Store your phone contacts on a secure Sony Ericsson server, and you'll always have a backup online.

Exchange Active Sync account

Synchronise your phone with your corporate Exchange Active Sync account. This way, you keep your work email, contacts and calendar events with you at all times.

To add an account

- 1 From your Home screen, tap
- 2 Tap Settings > Accounts & sync > Add account.
- 3 Tap the account type you want to add and then follow the registration wizard.

Getting contacts into your phone

The first time you open the Contacts application, you get hints on how to start adding contacts to your phone. This is a good time to choose a method that suits your situation and setup. View all import options on www.sonvericsson.com/support/ contacts. Here are two recommended options:

- Synchronise your phone with contacts already stored with an online synchronisation service, such as Sony Ericsson Sync or Google Sync™.
- Import contacts from a SIM card. You may not be able to transfer all information from one phone to another using this method because of limited memory on the SIM card

To synchronise your phone contacts with a synchronisation account

- 1 From your Home screen, tap 🏭, then tap 👔 2 Press _, then tap Settings > Accounts &
- 3 To set up a synchronisation account, tap Add account and follow the on-screen instructions. If you have already set up a synchronisation account and you want to sync with that account, tap the account, press =, and tap Sync now.

To import contacts from a SIM card 1 From your Home screen, tap III, then tap 1.

2 Press =, then tap Import contacts > SIM card

- 3 If you have set up a synchronisation account, you can choose to add the SIM card contacts under that account. Or you can choose to only use these contacts in the phone. Select your desired option. 4 To import an individual contact, find and tap the contact. To import all contacts, press =, then tap
- Import all.

Finding your way

Home screen

Your phone Home screen is the equivalent of the desktop on a computer. You can customise your Home screen with widgets, shortcuts, folders, themes, wallpaper and other items. The Home screen extends beyond the regular screen display width, so you need to flick left or right to view content in one of the screen's four extensions



The items in the bar at the bottom of the screen are always available for quick access.

To go to the Home screen • Press 🏠.

To browse the Home screen Flick right or left.

To change your Home screen wallpaper 1 From your Home screen, press =. 2 Tap Wallpaper, then select a wallpaper.

Widgets

Widgets are small applications that you can use directly on your Home screen. For example, the Music player widget allows you to start playing music directly and the Sony Ericsson Timescape™

Application screen

The Application screen, which you open from your Home screen, contains the applications that come installed with your phone as well as the applications vou download.

The Application screen extends beyond the regular screen width, so you need to flick left and right to view all content.

To open the Application screen



From your Home screen, tap IIII

To open an application

 From your Home screen or the Application screen, tap the application.

Applications

An application is a phone program that helps you perform a task. For example, there are applications to make calls, take photos and download more applications.

Status and notifications

The status bar at the top of your screen shows what's going on in your phone. For example, new message and calendar notifications appear here.



Checking notifications and ongoing activities

You can drag down the status bar to open the Notification panel and get more information. For example, open a new message or view a calendar event from the Notification panel. You can also open running applications, such as the music player.

To open the Notification panel



Drag the status bar downwards.

Phone settings menu

View and change your phone settings from the Settinas menu.

To access the phone settings 1 From the Home screen, tap III. 2 Tap Settings.

• Tap End call. To answer a call

To end a call

Calling

To decline a call

messaging

- 2 Tap New message.

- an option.

More basics

To make a call by dialling 1 From your Home screen, tap III.

2 Find and tap Phone. 3 Enter the number of the recipient and tap Call. To delete a number, tap 🔀.



Drag lot the right across the screen.

Drag sto the left across the screen.

Multimedia and text

To create and send a message 1 From your Home screen, tap **III**, then find and tap

3 Tap Write message and enter your message text. 4 To add a recipient, tap Add recipient, then select a contact or enter the full number manually. 5 If you want to add a media file, tap M and select

6 If you want to add or remove recipients before sending the message, press ____. To add a recipient, tap Add recipient. To remove a recipient, tap Edit recipients and tap x next to a recipient field. When you are finished, tap Done. 7 To send the message, tap Send.

Legal information

Android Market[™] is not available in all countries. Some of the services and features described in this Startup guide are not supported in all countries/regions or by all networks and/or service providers in all areas. Without limitation, this applies to the GSM International Emergency Number 112, Please contact your network operator or service provider to determine availability of any specific service or feature and whether additional access or usage fees apply.

Sony Ericsson MK16i/MK16a

This Startup guide is published by Sony Ericsson Mobile Communications AB or its local affiliated company, without any warranty. Improvements and changes to this Startup guide necessitated by typographical errors, inaccuracies of current information, or improvements to programs and/or equipment, may be made by Sony Ericsson Mobile Communications AB at any time and without notice. Such changes will, however, be incorp editions of this Startup guide. All rights reserved.

©Sony Ericsson Mobile Communications AB, 2011 Publication number: 1245-2926.1

Your mobile phone has the capability to download, store and forward additional content, e.g. ringtones. The use of such content may be restricted or prohibited by rights of third parties, including but not limited to restriction under applicable copyright laws. You, and not Sony Ericsson, are entirely responsible for additional content that you download to or forward from your mobile phone. Prior to your use of any additional content, please verify that your intended use is properly licensed or is otherwise authorized. Sony Ericsson does not guarante the accuracy, integrity or quality of any additional content or any other third party content. Under no circumstances will Sony Ericsson be liable in any way for your improper use of additional content or other third party content.

This Startup guide may reference services or applications provided by third parties. Use of such programming or services may require separate registration with the third party provider and may be subject to additional terms of use. For applications accessed on or through a third-party website, please review such websites' terms of use and applicable privacy policy in advance. Sony Ericsson does not warrant or guarantee the availability or performance of any third-party websites or offered services.

Remove the battery to see regulatory information such as the CE mark

All product and company names mentioned herein are the trademarks or registered trademarks of their respective owners. Any rights not expressly granted herein are reserved. All other trademarks are property of their respective owners.

Visit www.sonvericsson.com/cws/co disclaimer for more information.

All illustrations are for illustration only and may not accurately depict the actual phone.

This product is protected by certain intellectual property rights of Microsoft. Use or distribution of such technology outside of this product is prohibited without a license from Microsoft.

Explore more and get support



To access the support application

1 From your Application screen, find and tap 🏠. 2 Find and tap the required support item.

t www.sonvericsson.com/support to access a

Sony Ericsson

FCC Statement

Declaration of Conformity

Sony Ericsson MK16a

UMTS HSPA Band 1 2 5 6 GSM GPRS/EDGE 850/900/1800/1900

Important Information

United States & Canada

THIS PHONE MODEL HAS BEEN CERTIFIED IN COMPLIANCE WITH THE GOVERNMENT'S REQUIREMENTS FOR EXPOSURE TO RADIO WAVES.

The MK16a Series mobile phones have been designed to comply with applicable safety requirements for exposure to radio waves. Your wireless phone is a radio transmitter and receiver. It is designed to not exceed the limits' of exposure to radio frequency (RF) energy set by governmental authorities. These limits establish permitted levels of RF energy for the general population. The guidelines are based on standards that were developed by international scientific organizations through periodic and thorough evaluation of scientific studies. The standards include a safety margin designed to assure the safety of all individuals, regardless of age and health.

The radio wave exposure guidelines employ a unit of measurement known as the Specific Absorption Rate (SAR). Tests for SAR are conducted using standardized methods with the phone transmitting at its highest certified power level in all used frequency bands. While there may be differences between the SAR levels of various phone models, they are all designed to meet the relevant guidelines for exposure to radio waves. For more information on SAR, please refer to the safe and efficient use chapter in the User Guide.

The highest SAR value as reported to the authorities for this phone model when tested for use by the ear is 1.05 W/kg*, and when worn on the body is 0.71 W/kg* for speech and 1.40 W/kg* for data calls. For body-worn operation, the phone has been tested when positioned a minimum of 15 mm from the body without any metal parts in the vicinity of the phone or when properly used with an appropriate Sony Ericsson accessory and worn on the body. For devices which include "WiFi hotspot" functionality, body-worn SAR measurements for operation of the device operating in WiFi hotspot mode were taken using a separation distance of 10mm. Use of third-party accessories may result in different SAR levels than those reported.

**Before a phone model is available for sale to the public in the US, it must be tested and certified by the Federal Communications. Commission (FCC) that it does not exceed the limit established by the government-adopted requirement for safe exposure*. The tests are performed in positions and locations (i.e., by the ear and worn on the body) as required by the FCC for each model. The FCC has granted an Equipment Authorization for this phone model with all reported SAR levels evaluated as in compliance with the FCC RF exposure guidelines. While there may be differences between the SAR levels of various phones, all mobile phones granted an FCC equipment authorization meet the government requirement for safe exposure. SAR information on this phone model is on file at the FCC and can be found under the Display Grant section of http://www.fcc.gov/oet/fccid after searching on ECC ID PY7A3880111 Additional information on SAB can be found on the Cellular Telecommunications & Internet Association (CTIA) website at http://www.phonefacts.net.

* In the United States and Canada, the SAR limit for mobile phones used by the public is 1.6 watts/kilogram (W/kg) averaged over one gram of tissue. The standard incorporates a margin of safety to give additional protection for the public and to account for any variations in measurements.

**This paragraph is only applicable to authorities and customers in the United States.

Renseignements importants États-Unis et Canada

CE MODÈLE DE TÉLÉPHONE À ÉTÉ CERTIFIÉ CONFORME AUX EXIGENCES GOUVERNEMENTALES RELATIVES À L'EXPOSITION AUX ONDES RADIOÉLECTRIQUES.

Les téléphones mobiles de la MK16a ont été conçus pour répondre aux normes de sécurité en vigueur en matière d'exposition aux ondes radioélectriques. Votre téléphone sans fil est un émetteur et un récepteur radio. Il est conçu de manière à ne pas dépasser les limites' d'exposition à l'énergie des fréquences radio (RF) établies par les autorités gouvernementales. Ces limites fixent les niveaux maximaux d'énergie RF auxquels peut être soumis le grand public. Ces lignes directrices sont basées sur des normes qui ont été élaborées par des organisations scientifiques internationales par le biais d'évaluations périodiques et approfondies des études scientifiques. Ces normes prévoient une marge de sécurité visant à assurer la protection de tous les individus, peu importe leur âge et leur état de santé.

Les lignes directrices relatives à l'exposition aux ondes radioélectriques utilisent une unité de mesure appelée « Taux d'absorption spécifique « (TAS). Les tests de TAS sont effectués selon des méthodes standardisées dans lesquelles le téléphone émet dans toutes les bandes de fréquences utilisées, à la plus forte puissance pour laquelle il a été homologué. Bien que le TAS puisse être différent d'un modèle de téléphone à un autre, tous les appareils sont conçus pour respecter les lignes directrices relatives aux ondes radioélectriques. Pour en savoir plus sur le TAS, reportez-vous au chapitre sur l'utilisation efficace et sans danger du guide de l'utilisateur.

Le TAS le plus élevé relevé par les autorités pour ce modèle de téléphone est de 1.05 W/kg⁺ lorsqu'il est testé en utilisation près de l'oreille, et de 0.71 W/kg⁺ pour les appels vocaux et de 1.40 W/kg⁺ pour les transmissions de données lorsqu'il est porté sur le corps. En mode d'utilisation porté sur le corps, le téléphone a été testé lorsqu'il est à au moins 15 mm du corps et à l'écart de toute pièce en métal, ou lorsqu'il est utilisé de façon adéquate avec un accessoire Sony Ericsson et porté sur le corps. Pour les appareils munis de la fonctionnalité « point d'accès WiFi », en mode d'utilisation porté sur le corps, les mesures du TAS de l'appareil en mode WiFi ont été prises à une distance de sécurité de 10 mm. L'utilisation d'accessoires tiers peut produire des niveaux de TAS différents de ceux relevés.

**Avant qu'un modèle de téléphone ne soit mis en vente auprès du public aux États-Unis, la Commission fédérale des communications (CFC) doit le tester et certifier qu'il respecte les limites fixées dans les exigences gouvernementales d'exposition sans danger*. Pour chaque modèle, les tests sont effectués en position et aux endroits d'usage (c.-à-d. près de l'oreille et porté sur le corps), tel que requis par la CEC. La CEC a accordé une autorisation d'équipement pour ce modèle de téléphone, après que tous les niveaux de TAS indiqués aient été évalués et considérés conformes aux lignes directrices de la CEC en matière d'exposition aux radiofréquences. Même s'il peut v avoir des différences entre les niveaux de TAS des différents téléphones. tous les téléphones mobiles auxquels la CEC a accordé une autorisation d'équipement répondent aux normes gouvernementales en matière d'exposition sans danger. La CFC conserve dans ses dossiers l'information relative aux TAS relevés pour ce modèle de téléphone. Vous pouvez la consulter au http://www.fcc.gov/oet/fccid sous la rubrique « Display Grant ». après avoir effectué une recherche sur CEC ID PY7A3880111. Vous trouverez des renseignements supplémentaires concernant le TAS sur le site Web de la Cellular Telecommunications & Internet Association (CTIA) au http://www.phonefacts.net.

* Aux États-Unis et au Canada, la limite de TAS des téléphones mobiles utilisés par le public est de 1, 6 watt/kg (W/kg) en moyenne sur un gramme de tissus. Cette norme comporte une marge importante de sécurité afin d'assurer une protection supplémentaire et de tenir compte de toute variation dans les mesures.

**Ce paragraphe ne concerne que les autorités et les clients des États-Unis.

Información importante

Estados Unidos y Canadá

ESTE MODELO DE TELÉFONO HA SIDO CERTIFICADO CONFORME A LOS REQUISITOS GUBERNAMENTALES PARA LA EXPOSICIÓN A ONDAS DE RADIO.

Los teléfonos móviles de la Serie MK16a han sido diseñados según los requisitos de seguridad aplicables para la exposición a ondas de radio. Su teléfono inalámbrico es un transmisor y receptor de radio. Está diseñado para no superar los límites* de exposición a energía de radiofrecuencia (RF) fijados por las autoridades gubernamentales. Estos límites establecen los niveles permitidos de energía de RF para la población general. Las especificaciones se basan en los estándares desarrollados por organizaciones científicos internacionales mediante evaluaciones periódicas y minuciosas de estudios científicos. Los estándares incluyen un margen de seguridad destinado a garantizar la seguridad de todas las personas, independientemente de la edad y de la salud.

Las especificaciones de la exposición a ondas de radio emplean una unidad de medida conocida como la Tasa específica de absorción (SAR, por su sigla en inglés). Las pruebas de SAR se llevan a cabo mediante el uso de métodos estandarizados con la transmisión telefónica al más alto nivel de energía registrado en todas las bandas de frecuencia utilizadas. Aunque es posible que haya diferencias entre los niveles de SAR de los diferentes modelos de teléfonos, todos están diseñados para cumplir con las especificaciones correspondientes de la exposición a ondas de radio. Para obtener más información sobre SAR, consulte el capítulo sobre uso seguro y eficaz que se encuentra en la Guía del usuario.

Según se reportó a las autoridades, el valor más alto de SAR de este modelo de teléfono cuando se probó usándolo cerca del oído es de 1.05 W/kg⁴ y al usarlo en el cuerpo es de 0.71 W/kg⁴ para hablar y 1.40 W/kg⁴ para llamadas de datos. Para su uso cerca del cuerpo, el teléfono ha sido probado para su funcionamiento a una distancia mínima de 15 mm (0,59 pulg.) del cuerpo, sin que haya

piezas metálicas cerca del teléfono o cuando se utiliza correctamente con el accesorio adecuado Sony Ericsson. En lo que respecta a los dispositivos que cuentan con la funcionalidad "Zona activa WiFi", las medidas SAR del uso cerca del cuerpo del dispositivo, el cual funciona en modo de zona activa WiFi, se tomaron mediante el uso de una distancia de separación de 10 mm. El uso de accesorios de terceros puede resultar en niveles de SAR diferentes a aquellos que se reportaron.

**Antes de que un modelo de teléfono se encuentre disponible para la venta al público en los Estados Unidos, la Comisión federal de telecomunicaciones (FCC) debe aprobarlo y certificar que no supera el límite establecido por el requisito adoptado por el gobierno para una exposición segura*. Las pruebas se llevan a cabo en posiciones y ubicaciones (es decir, cerca del oído y cerca del cuerpo) según lo requiere la FCC para cada modelo. La FCC ha otorgado una Autorización de equipo para este modelo de teléfono con todos los niveles de SAR reportados. los cuales fueron evaluados conforme a las especificaciones de exposición a RF de la ECC. Aunque es posible que hava diferencias entre los niveles de SAR de los diferentes teléfonos, todos los teléfonos móviles que cuentan con una autorización de equipo de la FCC cumplen con los reguisitos gubernamentales para la exposición segura. La información sobre SAR de este modelo de teléfono está archivada en la FCC y puede encontrarla en la sección Display Grant (Mostrar subvención) en http://www.fcc.gov/oet/fccid después de buscar la ID PY7A3880111 de la ECC. Puede encontrar información. adicional sobre SAR en el sitio Web de la Asociación de Telecomunicaciones Celulares e Internet (CTIA) en http://www.phonefacts.net.

* En los Estados Unidos y Canadá, el límite de SAR de los teléfonos móviles utilizados por el público es de 1.6 watts/ kilogramo (W/kg) promediados sobre un gramo de tejido. El estándar incluye un margen de seguridad para proporcionarle una protección adicional al público y para tomar en cuenta cualquier variación en las medidas.

**Este párrafo se aplica únicamente a autoridades y clientes de los Estados Unidos.

Important Information

Latin & South America

Radio wave exposure and Specific Absorption Rate (SAR) information

The MK16a Series mobile phones have been designed to comply with applicable safety requirements for exposure to radio waves. These requirements are based on scientific guidelines that include safety margins designed to assure the safety of all persons, regardless of age and health.

The radio wave exposure guidelines employ a unit of measurement known as the Specific Absorption Rate, or SAR. Tests for SAR are conducted using standardised methods with the phone transmitting at its highest certified power level in all used frequency bands.

While there may be differences between the SAR levels of various phone models, they are all designed to meet the relevant guidelines for exposure to radio waves.

For more information on SAR, please refer to the safety chapter in the User Guide.

SAR data information for residents in countries that have adopted the SAR limit recommended by the International Commission on Non-Ionizing Radiation Protection (ICNIRP), which is 2 W/kg averaged over ten (10) gram of tissue (for example European Union, Japan, Brazil and New Zealand):

The highest SAR value for this model phone when tested by Sony Ericsson for use at the ear is 0.81 W/kg (10g).

Información importante

Latinoamérica y América del Sur

Información acerca de la exposición a ondas de radio y la Tasa específica de absorción (SAR)

El teléfono móvil IMK16a ha sido diseñado para cumplir con los requisitos de seguridad aplicables de exposición a las ondas de radio. Dichos requisitos se basan en directrices científicas que establecen márgenes de seguridad con el fin de evitar perjuicos a todas las personas, independientemente de su edad o estado de salud.

Las directrices de exposición a ondas de radio utilizan una unidad de medida denominada coeficiente de absorción específica o SAR. Las pruebas de SAR se llevan a cabo utilizando métodos normalizados, con el teléfono transmitiendo en el nivel más elevado de potencia autoridado en todas las bandas de frecuencia utilizadas.

Aunque puede existir diferencias entre los niveles de SAR de diferentes modelos de teléfono, todos han sido diseñados para cumplir las directrices pertinentes sobre exposición a ondas de radio.

Para obtener más información sobre el SAR, consulte el capítulo sobre seguridad en la guía del usuario.

Información sobre datos de SAR para residentes de países en los que se haya adoptado el limite de SAR recomendado por la International Commission on Non-Ionizing Radiation Protection (ICNIRP, Comisión internacional de protección contra la radiación no ionizantes (ICNIRP, International Commission on Non-Ionizing Radiation Protection), es 2 W/kg promedio por cada diez (10) gramos de tejido (por ejemplo, la Unión Europea, Japón, Brasil y Nueva Zelanda):

El valor de SAR más elevado para este modelo de teléfono cuando Sony Ericsson realizó la prueba para su uso en la oreja era de 0,81 W/kg (10g).

Informação importante

América do Sul e Latina

Informações sobre SAR (Taxa de Absorção Específica) e exposição à radiofreqüência

O celular MK16a foi projetado para cumprir os requisitos de segurança aplicáveis para exposição à radiofreqüência. Esses requisitos têm como base diretrizes científicas que incluem as margens de segurança para garantir a segurança de todas as pessoas, independentemente da idade e da saúde.

As diretrizes de exposição à radiofreqüência usam uma unidade de medida conhecida como SAR ou Taxa de Absorção Específica. Os testes de SAR são conduzidos por métodos padronizados com a transmissão telefônica em seu nível certificado de energia mais alto em todas as faixas de freqüência usadas.

Embora possa haver diferenças entre os níveis de SAR de vários modelos de telefone, todos foram projetados para atender as diretrizes relevantes de exposição à radiofreqüência.

Para obter mais informações sobre SAR, consulte o capítulo de segurança do Guia do Usuário.

Informações sobre os dados de SAR para moradores de países que adotaram o limite SAR recomendado pelo ICNIRP (International Commission on Non-Ionizing Radiation Protection) que é o limite médio de 2 W/kg em dez (10) gramas de tecido (por exemplo, União Européia, Japão, Brasil e Nova Zelândia).

Quando testado pela Sony Ericsson, o valor de SAR mais alto para este modelo de telefone para uso junto ao ouvido foi de 0,81 W/kg (10g).

FCC Statement

This device complies with Part 15 of the FCC rules. Operation is subject to the following two conditions: (1) This device may not cause harmful interference, and (2) This device must accept any interference received, including interference that may cause undesired operation.

Any change or modification not expressly approved by Sony Ericsson may void the user's authority to operate the equipment.

This equipment has been tested and found to comply with the limits for a Class B digital device, pursuant to Part 15 of the FCC Rules. These limits are designed to provide reasonable protection against harmful interference in a residential installation. This equipment generates, uses and can radiate radio frequency energy and, if not installed and used in accordance with the instructions, may cause harmful interference to radio communications. However, there is no guarantee that interference will not occur in a particular installation.

If this equipment does cause harmful interference to radio or television reception, which can be determined by turning the equipment off and on, the user is encouraged to try to correct the interference by one or more of the following measures:

- · Reorient or relocate the receiving antenna.
- · Increase the separation between the equipment and receiver.
- Connect the equipment into an outlet on a circuit different from that to which the receiver is connected.

Consult the dealer or an experienced radio/TV technician for help.

Industry Canada Statement

This device complies with RSS-210 of Industry Canada.

Operation is subject to the following two conditions: (1) this device may not cause interference, and (2) this device must accept any interference, including interference that may cause undesired operation of the device.

This Class B digital apparatus complies with Canadian ICES-003.

Cet appareil numérique de la classe B est conforme à la norme NMB-003 du Canada.

Declaration of Conformity for MK16a

We, Sony Ericsson Mobile Communications AB of Nya Vattentornet SE-221 88 Lund, Sweden declare under our sole responsibility that our product Sony Ericsson type AAD-3880111-BV and in combination with our accessories, to which this declaration relates is in conformity with the appropriate standards EN 301 511:Y9.0.2, EN 300 400-2:V1.4.1, 301 908-2:V4.2.1, EN 300 328:V1.7.1, EN 300 440-2:V1.4.1, EN 301 489-7:V1.3.1, EN 301 489-17:V2.1.1, EN 301 489-24:V1.5.1, EN 301 489-3:V1.4.1 and EN 60 950-1:2006+A11:2009+A1:2010 following the provisions of, Radio Equipment and Telecommunication Terminal Equipment directive 1999/5/EC.

Lund, March 2011

(€0682 ①

Dan Redin,

Corporate Vice President, Head of Development We fulfil the requirements of the R&TTE Directive (1999/5/EC). Ce produit est conforme aux directives de R&TTE (1999/5/EC).

Cumplimos con los requisitos de la Directiva R&TTE – Normas sobre equipos de terminales de radio y telecomunicaciones (1999/ 5/EC).

Atendemos aos requisitos da Diretriz R&TTE (1999/5/EC).

www.sonyericsson.com



Sony Ericsson Mobile Communications AB SE-221 88 Lund, Sweden

1245-4967.1

GPS/Location based functions

interiors or areas adjacent to buildings.

distraction from driving.

Emergency calls

and standby times.

Antenna

Some products provide GPS/Location based functions. Location determining functionality is provided "As is" and "With all faults". Sony Ericsson does not make any representation or warranty as to the accuracy of such location information.

Use of location-based information by the device may not be

uninterrupted or error free and may additionally be dependent on network service availability. Please note that functionality may be reduced or prevented in certain environments such as building

Caution: Do not use GPS functionality in a manner which causes

Calls cannot be guaranteed under all conditions. Never rely solely

upon mobile phones for essential communication. Calls may not be possible in all areas, on all networks, or when certain network services and/or phone features are used.

Use of antenna devices not marketed by Sony Ericsson could damage the phone, reduce performance, and produce SAR levels above the established limits. Do not cover the antenna with your hand as this affects call quality, power levels and can shorten talk

Radio Frequency (RF) exposure and Specific Absorption Rate (SAR)

When the phone or Bluetooth handsfree is turned on, it emits low

levels of radio frequency energy. International safety guidelines have been developed through periodic and thorough evaluation of scientific studies. These guidelines establish permitted levels of radio wave exposure. The guidelines include a safety margin

designed to assure the safety of all persons and to account for any

variations in measurements. Specific Absorption Rate (SAR) is used to measure radio frequency energy absorbed by the body when using a mobile

Erase personal data before disposing of the product. To delete data, perform a master reset. Deleting data from the phone memory does not ensure that it cannot be recovered.

Sony Ericsson does not warrant against recovery of information

Software delivered with this device and its media is owned by Sony Ericsson Mobile Communications AB, and/or its affiliated companies and its suppliers and licensors.

the Software solely in conjunction with the Device on which it is installed or delivered. Ownership of the Software is not sold, transferred or otherwise conveyed. Do not use any means to discover the source code or any component of the Software, reproduce and distribute the

Software, or modify the Software. You are entitled to transfer rights and obligations to the Software to a third party, solely together with the Device with which you received the Software, provided the third party agrees in writing to be bound by the terms of this

This licence exists throughout the useful life of this Device. It can be terminated by transferring your rights to the Device to a third

Failure to comply with any of these terms and conditions will

Sony Ericsson and its third party suppliers and licensors retain all rights, title and interest in and to the Software. To the extent that the Software contains material or code of a third party, such third parties shall be beneficiaries of these terms.

Sony Ericsson grants you a non-exclusive limited licence to use

and does not assume responsibility for disclosure of any

Loudness warning! Avoid volume levels that may be harmful to your hearing.

Protection of personal information

information even after a master reset

Licence.

party in writing.

terminate the licence immediately.

End User Licence Agreement

Sony Ericsson Consumer Web site At www.sonyericsson.com/support there is a support section where help and tips are only a few clicks away. Here you will find the latest computer software updates and tips on how to use your product more efficiently.

Service and support

- You have access to a portfolio of exclusive service advantages such as:
- Global and local Web sites providing support.
 A global network of Contact Centers.
 An extensive network of Sony Ericsson service partners
- · A warranty period. Learn more about the warranty conditions in theLimited warrantysection.
- At www.sonyericsson.com/support, you can find the latest support lools and information. For operator-specific services and features, please contact your network operator. You can also contact our Contact Centers. If your country/region
- Important information
- is not represented in the list below, please contact your local dealer. (Calls are charged according to national rates, including local taxes, unless the phone number is a toll-free number.) If your product needs service, please contact the dealer from whom it was purchased, or one of our service partners. For warranty claims, save proof of purchase

Guidelines for Safe and Efficient Use

Please follow these guidelines. Failure to do so might entail a potential health risk or product malfunction. If in doubt as to its proper function, have the product checked by a certified service partner before charging or using it.

Recommendations for care and safe use of our products • Handle with care and keep in a clean and dust-free place. • Warning! May explode if disposed of in fire.

Do not expose to liquid or moisture or excess humidity

phone. The SAR value is determined at the highest certified powe level in laboratory conditions, but because the phone is designed to use the minimum power necessary to access the chosen network, the actual SAR level can be well below this value. There is no proof of difference in safety based on difference in SAR value.

Products with radio transmitters sold in the US must be certified by the Federal Communications Commission (FCC). When required, tests are performed when the phone is placed at the ear and when worn on the body. For body-worn operation, the phone has been tested when positioned a minimum of 15 mm from the body without any metal parts in the vicinity of the phone or when properly used with an appropriate Sony Ericsson accessory and properly used with an appropriate Sony Ericsson accessory and worn on the body. For more information about SAR and radio frequency exposure,

go to: www.sonvericsson.com/health.

Flight mode Bluetooth and WLAN functionality, if available in the device, can be enabled in Flight mode but may be prohibited onboard aircraft or in other areas where radio transmissions are prohibited. In such environments, please seek proper authorisation before enabling Bluetooth or WLAN functionality even in Flight mode.

Malware

5

9

Malware (short for malicious software) is software that can harm the mobile phone or other computers. Malware or harmful applications can include viruses, worms, spyware, and other unwanted programs. While the device does employ security measures to resist such efforts. Sony Ericsson does not warrant o represent that the device will be impervious to the introduction of malware. You can however reduce the risk of malware attacks by using care when downloading content or accepting applications, refraining from opening or responding to messages from unknown sources, using trustworthy services to access the Internet, and conly downloading content to the mobile phone from known reliable sources.

This licence is governed by the laws of Sweden. When applicable, the foregoing applies to statutory consumer rights. In the event Software accompanying or provided in conjunction with your device is provided with additional terms and conditions, such provisions shall also govern your possession and usage of the Software.

Export regulations

Export regulations: Goods delivered under this Agreement may be the subject to import and export regulations of the European Union, the United States and other countries. Purchaser will Union, the United States and other countries. Purchaser will obtain comply with these applicable laws and regulations and will obtain and maintain any export and import license required for the delivery of goods to Purchaser under this Agreement. Without limiting the foregoing, and as an example, Purchaser will not knowingly export or re-export goods to destinations identified pursuant to Articles in Chapter II of European Council Regulation (EC) 428/2009 and specifically, and without limitation, Purchaser will also comply with U.S. government Export Administration Regulations ("EAR", 15 C.F.R. §§ 730-774, http:// www.bis.doc.gov/) administered by Department of Commerce, Bureau of Industry and Security and economic sanctions regulations (30 C.F.R. §§ 500 et. seq., http://www.treas.gov/ offices/enforcement/ofac/) administered by the U.S. Department of Treasury, Office of Foreign Assets Control.

Limited Warranty

Sony Ericsson Mobile Communications AB, SE-221 88 Lund, Sweden, (Sony Ericsson) or its local affiliated company, provides this Limited Warranty for your mobile phone, original accessory delivered with your mobile phone, and/or your mobile computing product (hereinafter referred to as "Product"). Should your Product need warranty service, please return it to the dealer from whom it was purchased, or contact your local

- . For optimum performance, the product should not be
- For optimum performance, the product should not be operated in temperatures below -10°C(+14°F) or above +45°C(+113°F). Do not expose the battery to temperatures above +60°C(+140°F).
 Do not expose to flames or lit tobacco products.
 Do not drop, throw or try to bend the product.
 Do not paint or attempt to disassemble or modify the product. Only Sony Ericsson authorised personnel should perform service. \mathbb{X} \mathbb{X}
- · Consult with authorised medical staff and the instructions of the medical device manufacturer before using the product near pacemakers or other medical devices or equipment. Discontinue use of electronic devices, or disable the radio transmitting functionality of the device, where required or
- requested to do so.
- Do not use where a potentially explosive atmosphere exists Do not use where a potentially explosive atmosphere exists.
 Do not place the product, or install wireless equipment, in the area above an air bag in a car.
- · Caution: Cracked or broken displays may create sharp edges or
- splinters that could be harmful upon contact. Do not use the Bluetooth Headset in positions where it is uncomfortable or will be subject to pressure

Children

Warning! Keep out of the reach of children. Do not allow children to play with mobile phones or accessories. They could hurt themselves or others. Products may contain small parts that could become detached and create a choking hazard.

Power supply (Charger) Connect the charger to power sources as marked on the product. Do not use outdoors or in damp areas. Do not alter or subject the cord to damage or stress. Unplug the unit before cleaning it. Never alter the plug. If it does not fit into the outlet, have a proper outlet installed by an electrician. When a power supply is connected there is a small drain of power. To avoid this small energy waste, disconnect the power supply when the product is fully charged.

Accessories

2

6

Use only Sony Ericsson branded original accessories and certified service partners. Sony Ericsson does not test third-party accessories. Accessories may influence RF exposure, radio performance, loudness, electric safety and other areas. Thirdparty accessories and parts may pose a risk to your health or safety or decrease performance

Accessible Solutions/Special Needs

In the US, compatible Sony Ericsson phones may offer compatibility with TTY terminals (with use of necessary accessory). For more information call the Sony Ericsson Special Needs Center on 877 878 1996 (TTY) or 877 207 2056 (voice), or go to www.sonvericsson-snc.com

Disposal of old electrical and electronic equipment

as household waste but should be left at an appropriate collection point for recycling. This helps prevent potential negative consequences for the environment and human health. Check local regulations by contacting your local city office, your household waste disposal service, the shop where you purchased the product or calling a Sony Ericsson Contact Center. Do not attempt to remove internal batteries. Internal batteries shall be removed only by a waste treatment facility or trained service professional

Disposing of the battery Check local regulations or call a Sony Ericsson Contact Center for information. Never use municipal waste.

Memory card

If the product comes complete with a removable memory card, it is generally compatible with the handset purchased but may not be compatible with other devices or the capabilities of their memory cards. Check other devices for compatibility before purchase or use. If the product is equipped with a memory card reader, check memory card compatibility before purchase or use.

Sonv Ericsson Contact Center (national rates may apply) or visit www.sonyericsson.com to get further informatio

Our warranty

Subject to the conditions of this Limited Warranty, Sony Ericsson warrants this Product to be free from defects in design, material and workmanship at the time of its original purchase by a consumer. This Limited Warranty will last for a period of two (2) years as from the original date of purchase of the Product for your mobile phone, and for a period of one (1) year following the original purchase date of the Product for all original accessories (such as the battery, charger or handsfree kit) which may be delivered with your mobile phone.

What we will do

If, during the warranty period, this Product fails to operate under normal use and service, due to defects in design, materials or workmanship, Sony Ericsson authorised distributors or service workmanning, convertised nathematic distributions of service partners, in the country/region" where you purchased the Product, will, at their option, either repair or replace the Product in accordance with the terms and conditions stipulated herein. Sony Ericsson and its service partners reserve the right to charge a handling fee if a returned Product is found not to be under warranty according to the conditions below.

Please note that some of your personal settings, downloads and other information may be lost when your Sony Ericsson Product is repaired or replaced. At present, Sony Ericsson may be prevented by applicable law, other regulation or technical restrictions from by applicable law, other regulation or technical restrictions from making a backup copy of certain downloads. Sony Ericsson does not take any responsibility for any lost information of any kind and will not reimburse you for any such loss. You should always make backup copies of all the information stored on your Sony Ericsson Product such as downloads, calendar and contacts before handing in your Sony Fricsson Product for repair or replacement

Use of charging devices that are not Sony Fricsson branded may pose increased safety risks

Battery

New or idle batteries can have short-term reduced capacity. Fully New or idle batteries can have short-term reduced capacity. Fully charge the battery before initial use. Use for the intended purpose only. Charge the battery in temperatures between +5°C(+41°F) and +45°C(+113°F). Do not put the battery into your mouth. Do not let the battery contacts touch another metal object. Turn off the product before removing the battery. Performance depends on temperatures, signal strength, usage patterns, features selected and voice or data transmissions. Only Sony Ericsson service partners should remove or replace built-in batteries. Use of batteries that are not Sony Ericsson branded may pose increased safety risks. Replace the battery only with another Sony Ericsson battery that has been qualified with the product per the standard IEEE-1725. Use of an unqualified battery may present a risk of fire, explosion, leakage or other hazard.

Personal medical devices

Personal medical devices Mobile phones may affect implanted medical equipment. Reduce risk of interference by keeping a minimum distance of 15 cm(6 inches) between the phone and the device. Use the phone at your right ear. Do not carry the phone in your breast pocket. Turn off the phone if you suspect interference. For all medical devices, consult a physician and the manufacturer

Driving

3

X

7

11

Some vehicle manufacturers forbid the use of phones in their vehicles unless a handsfree kit with an external antenna supports the installation. Check with the vehicle manufacturer's the installation. Check with the vehicle manufacturer's representative to be sure that the mobile phone or Bluetooth handsfree will not affect the electronic systems in the vehicle. Full attention should be given to driving at all times and local laws and regulations restricting the use of wireless devices while driving must be observed.

Memory cards are generally formatted prior to shipping. To reformat the memory card, use a compatible device. Do not use the standard operating system format when formatting the memory card on a PC. For details, refer to the operating instructions of the device or contact customer support.

4

8

Warning!

If the device requires an adapter for insertion into the handset or another device, do not insert the card directly without the required adapter

- Precautions on memory card use
 Do not expose the memory card to moisture.
 Do not touch terminal connections with your hand or any metal object
- · Do not strike, bend, or drop the memory card.
- Do not strike, bend, or drop the memory card.
 Do not attempt to disassemble or modify the memory card.
 Do not use or store the memory card in humid or corrosive locations or in excessive heat such as a closed car in summer, in
- direct sunlight or near a heater, etc. Do not press or bend the end of the memory card adapter with excessive force.
 Do not let dirt, dust, or foreign objects get into the insert port of
- any memory card adapter.
- Check you have inserted the memory card correctly. Insert the memory card as far as it will go into any memory card adapter needed. The memory card may not operate properly
- unless fully inserted. We recommend that you make a backup copy of important data. We are not responsible for any loss or damage to content you store on the memory card. • Recorded data may be damaged or lost when you remove the
- memory card or memory card adapter, turn off the power while formatting, reading or writing data, or use the memory card in locations subject to static electricity or high electrical field emissions.

www.sonvericsson.com



Sony Ericsson Mobile Communications AB SE-221 88 Lund, Sweden



Conditions

 This Limited Warranty is valid only if the original proof of purchase for this Product issued by a Sony Ericsson authorised dealer specifying the date of purchase and serial number**, is presented with the Product to be repaired or replaced. presented with the Product to be repaired or replaced.
Sony Ericsson reserves the right to refuse warranty service if this information has been removed or changed after the original purchase of the Product from the dealer.
If Sony Ericsson repairs or replaces the Product, the repair for the dealer.

the defect concerned, or the replaced Product shall be warranted (90) days from the date of repair, whichever is longer. Repair or replacement may involve the use of functionally equivalent reconditioned units. Replaced parts or components will become the property of Sony Ericsson.

 This warranty does not cover any failure of the Product due to normal wear and tear, or due to misuse, including but not limited to use in other than the normal and customary manner, in accordance with the Sony Ericsson instructions for use and maintenance of the Product. Nor does this warranty cover any failure of the Product due to accident, software or hardwar modification or adjustment, acts of God or damage resulting from liquid.

A rechargeable battery can be charged and discharged more than a hundred times. However, it will eventually wear out - this is not a defect and corresponds to normal wear and tear. When the talk-time or standby time is noticeably shorter, it is time to replace the battery. Sony Ericsson recommends that you use only batteries and chargers approved by Sony Ericsson

Minor variations in display brightness and colour may occur between phones. There may be tiny bright or dark dots on the display. These are called defective pixels and occur when individual dots have malfunctioned and can not be adjusted. Two defective pixels are deemed acceptable.

Minor variations in comera image appearance may occur between phones. This is nothing uncommon and is not regarded as a defective camera module.

12

16

4. Since the cellular system on which the Product is to operate is provided by a carrier independent from Sony Ericsson, Sony Ericsson will not be responsible for the operation availability, coverage, services or range of that system

5. This warranty does not cover Product failures caused by installations, modifications, or repair or opening of the Product

6. The warranty does not cover Product failures which have been caused by use of accessories or other peripheral devices which are not Sony Ericsson branded original accessories intended for use with the Product

Sony Ericsson disclaims any and all warranties, whether express or implied, for failures caused to the Product or peripheral devices as a result of viruses, trojan horses, spyware, or other malicious software. Sony Ericsson strongly recomm that you install appropriate virus protection software on your Product and any peripheral devices connected to it, as available, and update it regularly, to better protect your device. It is understood, however, that such software will never fully protect your Product or its peripheral devices and Sony Ericsson disclaims all warranties, whether express or implied, in case of failure by such antivirus software to fulfil its intended purpose. 7. Tampering with any of the seals on the Product will void the warranty

8. THERE ARE NO EXPRESS WARRANTIES, WHETHER WRITTEN OR ORAL, OTHER THAN THIS PRINTED LIMITED WARRANTY. ALL IMPLIED WARRANTIES, INCLUDING WITHOUT LIMITATION THE IMPLIED WARRANTIES OF MERCHANTABILITY OR FITNESS FOR A PARTICULAR PURPOSE, ARE LIMITED TO THE DURATION OF THIS LIMITED WARRANTY. IN NO EVENT SHALL SONY ERICS SON OR ITS LICENSORS BE LIABLE FOR INCIDENTAL OR CONSEQUENTIAL DAMAGES OF ANY NATURE WHATSOEVER, INCLUDING BUT NOT LIMITED TO LOST PROFITS OR COMMERCIAL LOSS TO THE FULL EXTENT THOSE DAMAGES CAN BE DISCLAIMED BY LAW. Some countries/states do not allow the exclusion or limitation of incidental or consequential damages, or limitation of the duration 13 of implied warranties, so the preceding limitations or exclusions

may not apply to you. The warranty provided does not affect the consumer's statutory rights under applicable legislation in force, nor the consumer's rights against the dealer arising from their sales / purchase contract.

*Geographical scope of the warranty

If you have purchased your Product in a country member of the European Economic Area (EEA) or in Switzerland or the Republic of European Economic Area (EEA) or in Switzerland or the Republic Turkey, and such Product was intended for sale in the EEA or in Switzerland or in Turkey, you can have your Product serviced in any EEA country or in Switzerland or in Turkey, under the warranty conditions prevailing in the country in which you require servicing, provided that an identical Product is sold in such country by an authorised Sony Ericsson distributor. To find out if your Product is sold in the country you are in, please call the local Sony Ericssor Contact Center. Please observe that certain services may not be available outside the country of original purchase, for example, due to the fact that your Product may have an interior or exterior which is different from equivalent models sold in other countries. Please note in addition that it may sometimes not be possible to repair SIM-locked Products. ** In some countries/regions additional information (such as a

valid warranty card) may be requested.

Trademarks and acknowledgements

The Liquid Identity logo and Xperia are trademarks or registered trademarks of Sony Ericsson Mobile Communications AB. Sony is a trademark or a registered trademark of Sony Corporation.

Ericsson is a trademark or registered trademark of Telefonaktiebolaget LM Ericsson. Bluetooth is a trademark or a registered trademark of Bluetooth SIG Inc. and any use of such mark by Sony Ericsson is under license.

14

0				_	_
S	uI	n	n	n	ľ

Suppo	rt		Costa Rica	0 800 011 0400 (número gratuito)	questions.CO@support.sonyericsson.com
Anguilla	1-800-080-9518 (Toll Free)	questions.CO@support.sonyericsson.com	Danmark	3331 2828	questions.DK@support.sonyericsson.com
Antigua and Barbuda	1-800-081-9518 (Toll Free)	questions.CO@support.sonyericsson.com	Deutschland	0180 534 2020 (ortsübliche Gebühren)	questions.DE@support.sonyericsson.com
Argentina	0800-333-7427 (número gratuito)	questions.CO@support.sonyericsson.com	Dominica	1-800-085-9518 (Toll Free)	questions.CO@support.sonyericsson.com
Australia	1300 650-050 (Toll Free)	questions.AU@support.sonyericsson.com	Ecuador	1-800-0102-50 (número gratuito)	questions.CO@support.sonyericsson.com
The Bahamas	1-800-205-6062 (Toll Free)	questions.CO@support.sonyericsson.com	Eesti Egypt/مصر	06 032 032 16727	questions.EE@support.sonyericsson.com questions.EG@support.sonyericsson.com
Barbados	1-800-082-9518 (Toll Free)	questions.CO@support.sonyericsson.com	Εσγρι/λάδα	801 11 810 810 +30 210 899 19 19	questions.GR@support.sonyericsson.com
Belgique/ België	02-0745 1611	questions.BE@support.sonyericsson.com		(από κινητό	
Belize	AN 815, PIN 5597 (Toll Free)	questions.CO@support.sonyericsson.com	El Salvador		questions.CO@support.sonyericsson.com
Bermuda	1-800-083-9518 (Toll Free)	questions.CO@support.sonyericsson.com	España		questions.ES@support.sonyericsson.com
Bolivia	800-100-542 (número gratuito)	questions.CO@support.sonyericsson.com	France	local) 09 69 32 21 21	questions.FR@support.sonyericsson.com
Brasil	4001-0444 (ligação gratuita)	questions.BR@support.sonyericsson.com		09 69 32 21 22 (Xperia™	
Canada	1 866 766 9374 (Toll Free / sans frais)	questions.CA@support.sonyericsson.com	Guatemala	uniquement) 1-800-300-0057 (número gratuito)	questions.CO@support.sonyericsson.com
Cayman Islands	1-800-084-9518 (Toll Free)	questions.CO@support.sonyericsson.com	Haïti/Ayiti	AN 193, PIN 5598 (numéro gratuit /	questions.CO@support.sonyericsson.com
Central and Southern Africa	+27 11 506 0123	questions.CF@support.sonyericsson.com	Honduras	nimewo gratis) AN 8000122, PIN 5599 (número	questions.CO@support.sonyericsson.com
Česká republika	844 550 055	questions.CZ@support.sonyericsson.com	Hong Kong/	gratuito) +852 8203 8863	questions.HK@support.sonyericsson.com
Chile	800-646-425 (número gratuito)	questions.CO@support.sonyericsson.com	香港 Hrvatska	062 000 000	questions.HR@support.sonyericsson.com
Colombia	(número gratuito) (número gratuito)	questions.CO@support.sonyericsson.com	India/भारत	1800 11 1800 (Toll Free)	

	(numero gratuito)	
Danmark	3331 2828	questions.DK@support.sonyericsson.com
Deutschland	0180 534 2020 (ortsübliche Gebühren)	questions.DE@support.sonyericsson.com
Dominica	1-800-085-9518 (Toll Free)	questions.CO@support.sonyericsson.com
Ecuador	1-800-0102-50 (número gratuito)	questions.CO@support.sonyericsson.com
Eesti	06 032 032	questions.EE@support.sonyericsson.com
مصر/Egypt	16727	questions.EG@support.sonyericsson.com
Ελλάδα	801 11 810 810 +30 210 899 19 19 (από κινητό τηλέφωνο)	questions.GR@support.sonyericsson.com
El Salvador	800-6323 (número gratuito)	questions.CO@support.sonyericsson.com
España	902 180 576 (tarifa local)	questions.ES@support.sonyericsson.com
France	09 69 32 21 21 09 69 32 21 22 (Xperia™ uniquement)	questions.FR@support.sonyericsson.com
Guatemala	1-800-300-0057 (número gratuito)	questions.CO@support.sonyericsson.com
Haïti/Ayiti	AN 193, PIN 5598 (numéro gratuit / nimewo gratis)	questions.CO@support.sonyericsson.com
Honduras	AN 8000122, PIN 5599 (número gratuito)	questions.CO@support.sonyericsson.com
Hong Kong/ 香港	+852 8203 8863	questions.HK@support.sonyericsson.com
Hrvatska	062 000 000	questions.HR@support.sonyericsson.com
India/भारत	1800 11 1800 (Toll Free)	questions.IN@support.sonyericsson.com

17

	+91 (011) 39011111		Perú
Indonesia	021 2701388	questions.ID@support.sonyericsson.com	Philippines/
Ireland	1850 545 888	questions.IE@support.sonyericsson.com	Pilipinas Polska
Italia	(Local rate) 06 48895206	questions.IT@support.sonyericsson.com	Portugal
Italia	(tariffa locale)	questions.m@support.sonyencsson.com	
Jamaica	1-800-442-3471 (Toll Free)	questions.CO@support.sonyericsson.com	República Dominicana
Κύπρος/	0800 90 909	questions.CY@support.sonyericsson.com	România
Kıbris	0000 00 000	,	Saint Kitts and Nevis
Latvija	67 21 43 01	questions.LV@support.sonyericsson.com	Saint Vince
Lietuva	8 700 55030	questions.LT@support.sonyericsson.com	and the
	01 880 47 47	questions.HU@support.sonyericsson.com	Grenadines
Malaysia	1800-88-9900 (Toll Free / bebas tol)	questions.MY@support.sonyericsson.com	Schweiz/ Suisse/
المغرب/Maroc	+212 2 2958 344	questions.MA@support.sonyericsson.com	Svizzera
México	0 1800 000 4722	questions.MX@support.sonyericsson.com	Singapore
	(número gratuito)		Slovenia
Nederland	0900 8998318	questions.NL@support.sonyericsson.com	Slovensko
Nederlandse	001-866-509-8660	questions.CO@support.sonyericsson.com	South Africa
Antillen	(gratis nummer)		South
New Zealand		questions.NZ@support.sonyericsson.com	Korea/대한 민국
Nicaragua	AN 1800-0166.	questions.CO@support.sonyericsson.com	Suomi
Ŭ	PIN 5600 (número gratuito)		Sverige
Norge	815 00 840 (lokaltakst)	questions.NO@support.sonyericsson.com	Trinidad an Tobago
Österreich	0810 200 245	questions.AT@support.sonyericsson.com	Türkiye
Pakistan/ باکستان	021 - 111 22 55 73	questions.PK@support.sonyericsson.com	United Kingdom
Panamá	00800-787-0009	questions.CO@support.sonyericsson.com	United Stat
	(número gratuito)	1	Uruguay
Paraguay	009 800 54 20032	questions.CO@support.sonyericsson.com	
	(número gratuito)		Venezuela

(número gratuito) +40.21.401.0401 questions BO@support sonveriosson.com Saint Kitts 1-800-087-9518 questions.CO@support.sonyericsson.com (Toll Free) 1-800-088-9518 questions.CO@support.sonyericsson.com Saint Vincent (Toll Free) Grenadines Schweiz/ Suisse/ Svizzera 0848 824 040 questions.CH@support.sonyericsson.com +65 6744 0733 questions SG@support sonvericsson.com questions.Sl@support.sonyericsson.com questions.Sl@support.sonyericsson.com questions.SK@support.sonyericsson.com 01 600 5000 02 5443 6443 South Africa 0861 632222 questions.ZA@support.sonyericsson.com (+82) 1588 4170 questions.KO@support.sonvericsson.com Korea/대한 09 299 2000 questions.Fl@support.sonyericsson.com 013 24 45 00 (lokal guestions.SE@support.sonvericsson.com 1-800-080-9521 questions.CO@support.sonyericsson.com Trinidad and (Toll Free) +90 212 473 77 77 questions.TR@support.sonyericsson.com 08705 237 237 questions.GB@support.sonyericsson.com (Local rate) 1 866 766 9374

LCCal rate) s 1 866 766 9374 questions.US@support.sonyericsson.com 000-401-787-013 questions.CO@support.sonyericsson.com

0-800-1-00-2250 questions.CO@support.sonvericsson.com

0800-532-38 questions.CO@support.sonyericsson.com

+48 22 22 77 444 questions.PL@support.sonyericsson.com

1-800-751-3370 questions.CO@support.sonyericsson.com

questions.PH@support.sonyericsson.com

questions.PT@support.sonyericsson.com

(número gratuito) +63 2 7891860

808 204 466 (chamada local)

(número gratuito)

nero gratuito)

18

Jnited States

Dominicana

Other product and company names mentioned herein may be the

trademarks of their respective owners. Any rights not expressly granted herein are reserved

19

15

1900 1525 (miễn questions.VN@support.sonvericsson.com Viêt Nam phí) 8 82 00 361 0001 questions.BY@support.sonyericsson.com Беларусь
 8 82 00 361 0001
 questions. Br@support.sonyericsson.com

 0800 1 8778
 questions.BG@support.sonyericsson.com

 +7 (495) 7870986
 questions.RU@support.sonyericsson.com
 България Россия Україна (+380) 44 590 questions.UA@support.sonyericsson.com لمعلم (1997) من المعلم (19 +971 4 3919 880 questions.AE@support.sonyericsson.com بالإمارات العربية المتحدة (UAE) +971 4 3919 880 questions.KW@support.sonyericsson.con +971́ 4 3919 88 +971́ 4 3919 88 الكويت 800-8200-727 المملكة العربية questions.SA@support.sonyericsson.com لسعودية +86 400 810 0000 questions.CN@support.sonyericsson.com +886 2 25625511 questions.TW@support.sonyericsson.com

台灣 ไทย 02 2483 030 questions.TH@support.sonyericsson.com