CETECOM ICT Services GmbH

Untertuerkheimer Str. 6-10, 66117 Saarbruecken, Germany Phone: +49 (0) 681 598-0 SAR-Laboratory Phone: +49 (0) 681 598-8454

Fax: -8475





Accredited testing laboratory

DAR registration number: DAT-P-176/94-D1

 Test report no.
 : 2-4883-60-05/08-A

 Type identification
 : AAD-3252081-BV

 Test specification
 : IEEE 1528-2003

 FCC-ID
 : PY7A3252081

 IC-ID
 : 4170B-A3252081

As of 2008-10-02 Page 1 of 22



Annex 3 Photo documentation

Photo 1: Measurement System DASY 4



Photo 2: DUT - front view




As of 2008-10-02 Page 2 of 22



Photo 3: DUT - front view (slide opened)



Photo 4: DUT - side view (slide opened)



As of 2008-10-02 Page 3 of 22



Photo 5: DUT - side view



Photo 6: DUT - rear view



As of 2008-10-02 Page 4 of 22



Photo 7: DUT - rear view (slide opened)



Photo 8: DUT - rear view (open) with WWAN, WLAN and BT antenna position



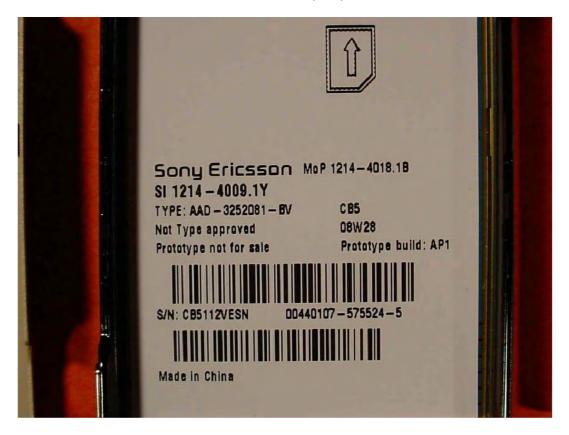
As of 2008-10-02 Page 5 of 22



Photo 9: DUT - rear view (open) without battery



Photo 10: DUT (label)



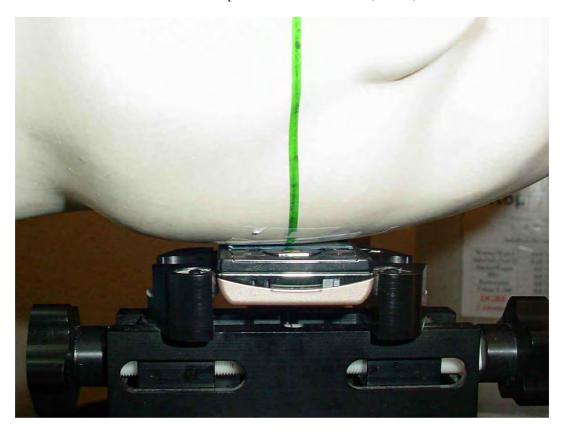
As of 2008-10-02 Page 6 of 22



Photo 11: The battery



Photo 12: Test position left hand touched (slide in)




As of 2008-10-02 Page 7 of 22



Photo 13: Test position left hand touched (slide in)



Photo 14: Test position left hand touched (slide in)



As of 2008-10-02 Page 8 of 22



Photo 15: Test position left hand tilted 15° (slide in)




Photo 16: Test position left hand tilted 15° (slide in)



As of 2008-10-02 Page 9 of 22



Photo 17: Test position left hand touched (slide opened)




Photo 18: Test position left hand touched (slide opened)



As of 2008-10-02 Page 10 of 22



Photo 19: Test position left hand touched (slide opened)



Photo 20: Test position left hand tilted 15° (slide opened)




As of 2008-10-02 Page 11 of 22



Photo 21: Test position left hand tilted 15° (slide opened)



Photo 22: Test position right hand touched (slide in)




As of 2008-10-02 Page 12 of 22



Photo 23: Test position right hand touched (slide in)



Photo 24: Test position right hand touched (slide in)



As of 2008-10-02 Page 13 of 22



Photo 25: Test position right hand tilted 15° (slide in)




Photo 26: Test position right hand tilted 15° (slide in)



As of 2008-10-02 Page 14 of 22



Photo 27: Test position right hand touched (slide opened)

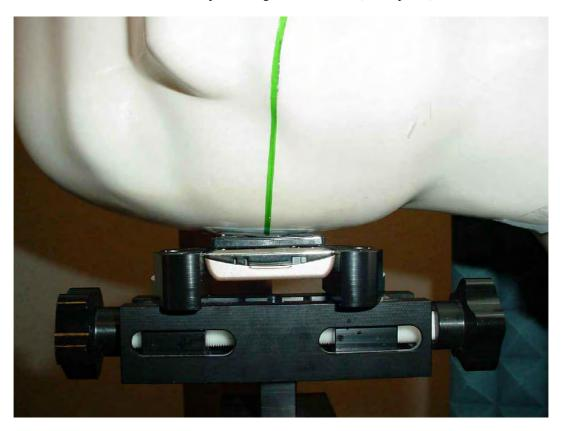


Photo 28: Test position right hand touched (slide opened)



As of 2008-10-02 Page 15 of 22



Photo 29: Test position right hand touched (slide opened)


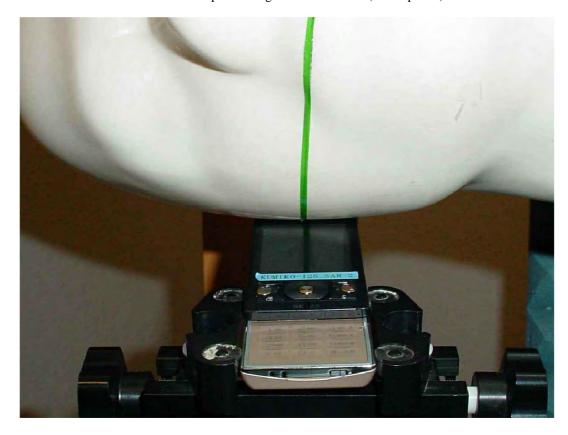


Photo 30: Test position right hand tilted 15° (slide opened)



As of 2008-10-02 Page 16 of 22



Photo 31: Test position right hand tilted 15° (slide opened)



Photo 32: Test position body worn front side with 15 mm distance



As of 2008-10-02 Page 17 of 22



Photo 33: Test position body worn front side with 15 mm distance



Photo 34: Test position body worn rear side with 15 mm distance



As of 2008-10-02 Page 18 of 22



Photo 35: Test position body worn rear side with 15 mm distance



As of 2008-10-02 Page 19 of 22



Annex 3.1 Liquid depth

Photo 36: Liquid depth 850 MHz head simulating liquid



Photo 37: Liquid depth 850 MHz body simulating liquid



As of 2008-10-02 Page 20 of 22



Photo 38: Liquid depth 1900 MHz head simulating liquid



Photo 39: Liquid depth 1900 MHz body simulating liquid



As of 2008-10-02 Page 21 of 22



Photo 40: Liquid depth 2450 MHz head simulating liquid



Photo 41: Liquid depth 2450 MHz body simulating liquid



As of 2008-10-02 Page 22 of 22