


Picture 1: Specific Absorption Rate Test Layout



Picture 2: Right Cheek Position




Picture 3: Right Tilt 15° Position



Picture 4: Left Cheek Position




Picture 5: Left Tilt 15 Position



Picture 6: Back toward phantom, 15mm




Picture 7: Front toward phantom, 15mm



Picture 8: Back toward phantom, 10mm



Picture 9: Front toward phantom, 10mm



Picture 10: Left toward phantom, 10mm




Picture 11: Right toward phantom, 10mm



Picture 12: Bottom toward phantom, 10mm



Picture 13: Top toward phantom, 10mm



Picture 14: Front of phone



Picture 15: Back of phone