



TEST LAYOUT



Picture C-1: Field Strength Measurements (Below 30MHz) (PART15C)






Picture C-2: Field Strength Measurements (Above 30MHz) (PART15C)



Picture C-3: Conducted Emissions Measurements (PART15C)






Picture C-4: Radiated spurious emission (PART22/24/27)



Picture C-5: Conducted emission(PART22/24/27)





Picture C-6: Radiated emission (PART15B)



Picture C-7: Radiated emission (PART15B)





Picture C-8: Conducted emission (PART15B)

END OF REPORT