

## 11. SETUP PHOTOS

## ANTENNA PORT AND AC LINE CONDUCTED SETUP




**RF ANTENNA PORT CONDUCTED** 




Page 269 of 271

## **RADIATED RF MEASUREMENT SETUP**



Page 270 of 271

## ORIENTATIONS





**END OF REPORT** 

UL VERIFICATION SERVICES INC. 47173 BENICIA STREET, FREMONT, CA 94538, USA TEL: (510) 771-1000 FAX: (510) 661-0888 This report shall not be reproduced except in full, without the written approval of UL Verification Services Inc.

Page 271 of 271