
## 11. **SETUP PHOTOS**

## ANTENNA PORT AND AC LINE CONDUCTED SETUP



RF ANTENNA PORT CONDUCTED









**AC LINE CONDUCTED (BACK)** 

## **RADIATED RF MEASUREMENT SETUP**



## **ORIENTATIONS**





**END OF REPORT**