

11. SETUP PHOTOS

ANTENNA PORT AND AC LINE CONDUCTED SETUP




RF ANTENNA PORT CONDUCTED




Page 336 of 338

RADIATED RF MEASUREMENT SETUP




Page 337 of 338

ORIENTATIONS



X-ORIENTATION

Y-ORIENTATION



END OF REPORT

Page 338 of 338