

11.1. SETUP PHOTOS


ANTENNA PORT CONDUCTED RF MEASUREMENT SETUP



Page 391 of 397


RADIATED RF MEASUREMENT SETUP (BELOW 30 MHz)






Page 392 of 397


RADIATED RF MEASUREMENT SETUP (BELOW 1 GHz)






Page 393 of 397

RADIATED RF MEASUREMENT SETUP (ABOVE 1 GHz)






Page 394 of 397

RADIATED RF MEASUREMENT SETUP FOR PORTABLE CONFIGURATION







Page 395 of 397



Page 396 of 397

AC LINE CONDUCTED EMISSIONS MEASUREMENT SETUP





END OF REPORT

Page 397 of 397

UL VERIFICATION SERVICES INC. 47173 BENICIA STREET, FREMONT, CA 94538, USA This report shall not be reproduced except in full, without the written approval of UL Verification Services Inc.