

11. **SETUP PHOTOS**

ANTENNA PORT AND AC LINE CONDUCTED SETUP






AC LINE CONDUCTED (FRONT)

AC LINE CONDUCTED (BACK)


Page 121 of 123

RADIATED RF MEASUREMENT SETUP



Page 122 of 123

ORIENTATIONS



END OF REPORT

UL VERIFICATION SERVICES INC. 47173 BENICIA STREET, FREMONT, CA 94538, USA TEL: (510) 771-1000 FAX: (510) 661-0888 This report shall not be reproduced except in full, without the written approval of UL Verification Services Inc.

Page 123 of 123