

11. SETUP PHOTOS

ANTENNA PORT AND AC LINE CONDUCTED SETUP




RF ANTENNA PORT CONDUCTED




Page 265 of 267

RADIATED RF MEASUREMENT SETUP



ORIENTATIONS





END OF REPORT

Page 267 of 267