
Report Number: 16J23633N-E8V2 Page 16 of 37 FCC ID: PY7-22041R

Client Name: SOMC Issued: 2016-09-06

Figure 1 Test Setup for Conducted Emissions - Charger




Rear




Report Number: 16J23633N-E8V2 Page 17 of 37 FCC ID: PY7-22041R

Client Name: SOMC Issued: 2016-09-06

Figure 2 Test Setup for Conducted Emissions -Sync






Report Number: 16J23633N-E8V2 Page 24 of 37 FCC ID: PY7-22041R

Client Name: SOMC Issued: 2016-09-06


Figure 7 Test setup for Radiated Emissions < 1GHz Charger



Report Number: 16J23633N-E8V2 Page 25 of 37 FCC ID: PY7-22041R

Client Name: SOMC Issued: 2016-09-06


Figure 8 Test setup for Radiated Emissions < 1GHz Sync



Report Number: 16J23633N-E8V2 Page 26 of 37 FCC ID: PY7-22041R

Client Name: SOMC Issued: 2016-09-06

## Figure 9 Test setup for Radiated Emissions > 1GHz Charger



Report Number: 16J23633N-E8V2 27 of 37 Page FCC ID: PY7-22041R

Client Name: SOMC Issued: 2016-09-06

Figure 10 Test setup for Radiated Emissions > 1GHz Sync

