





Report No.: FG0D2217C

# FCC CO-LOCATION RADIO **TEST REPORT**

FCC ID PY7-16813Y

**Equipment** : GSM/WCDMA/LTE/5G Phone with BT, DTS/UNII

a/b/g/n/ac/ax, GPS, WPC and NFC

**Brand Name** : Sony

**Applicant** : Sony Corporation

1-7-1 Konan Minato-ku Tokyo, 108-0075 Japan

Manufacturer : Sony Corporation

1-7-1 Konan Minato-ku Tokyo, 108-0075 Japan

Standard : FCC 47 CFR Part 2, 22(H)

The product was received on Mar. 08, 2021 and testing was started from Apr. 08, 2021 and completed on Apr. 09, 2021. We, Sporton International Inc. Wensan Laboratory, would like to declare that the tested sample has been evaluated in accordance with the test procedures given in ANSI / TIA-603-E and has been in compliance with the applicable technical standards.

The test results in this report apply exclusively to the tested model / sample. Without written approval of Sporton International Inc. Wensan Laboratory, the test report shall not be reproduced except in full.

Lunis Win

Approved by: Louis Wu

Sporton International Inc. Wensan Laboratory

No.58, Aly. 75, Ln. 564, Wenhua 3rd, Rd., Guishan Dist., Taoyuan City 333010, Taiwan (R.O.C.)

TEL: 886-3-327-3456 : 1 of 13 Page Number FAX: 886-3-328-4978 : Apr. 14, 2021 Issued Date : 02 Report Version

Report Template No.: BU5-FG22/24/27 Version 2.4

### **Table of Contents**

Report No.: FG0D2217C

His	story o	of this test report	3
Su	mmar	of this test reporty of Test Resulty	4
1		eral Description	5
	1.1	Product Feature of Equipment Under Test	5
	1.2	Modification of EUT	
	1.3	Testing Location	6
	1.4	Applicable Standards	6
2	Test	Configuration of Equipment Under Test	7
	2.1	Test Mode	
	2.2	Connection Diagram of Test System	
	2.3	Support Unit used in test configuration	3
	2.4	Frequency List of Low/Middle/High Channels	8
3	Radia	ated Test Items	g
	3.1	Measuring Instruments	g
	3.2	Test Setup	g
	3.3	Test Result of Radiated Test	10
	3.4	Field Strength of Spurious Radiation Measurement	11
4	List	of Measuring Equipment	12
5	Unce	ertainty of Evaluation	13
Аp	pendi	x A. Test Results of Radiated Test	

TEL: 886-3-327-3456 Page Number : 2 of 13
FAX: 886-3-328-4978 Issued Date : Apr. 14, 2021

# History of this test report

Report No.: FG0D2217C

Report No.	Version	Description	Issued Date
FG0D2217C	01	Initial issue of report	Apr. 09, 2021
FG0D2217C	02	Revise test data	Apr. 14, 2021

TEL: 886-3-327-3456 Page Number : 3 of 13
FAX: 886-3-328-4978 Issued Date : Apr. 14, 2021

### **Summary of Test Result**

Report No.: FG0D2217C

Report Clause		Test Items	Result (PASS/FAIL)	Remark
3.4	§2.1053 §22.917 (a)	Field Strength of Spurious Radiation (GSM850)	Pass	Under limit 40.85 dB at 2512.000 MHz

#### **Declaration of Conformity:**

The test results with all measurement uncertainty excluded are presented in accordance with the regulation limits or requirements declared by manufacturers.

#### Comments and Explanations:

The declared of product specification for EUT presented in the report are provided by the manufacturer, and the manufacturer takes all the responsibilities for the accuracy of product specification.

Reviewed by: Wii Chang Report Producer: Lucy Wu

TEL: 886-3-327-3456 Page Number : 4 of 13 FAX: 886-3-328-4978 Issued Date : Apr. 14, 2021

### 1 General Description

### 1.1 Product Feature of Equipment Under Test

GSM/WCDMA/LTE, Bluetooth, DTS/UNII a/b/g/n/ac/ax, FM Receiver, NFC, WPC/WPT, and GNSS.

Report No.: FG0D2217C

Product Specification subjective to this standard				
Antenna Type	Loop Antenna			

**Remark:** The above EUT's information was declared by manufacturer. Please refer to Comments and Explanations in report summary.

EUT Information List						
HW Version	SW Version	S/N	Performed Test Item			
А	0.440	QV72002D6J	Radiated Spurious Emission			

	Accessory List					
Model Name : XQZ-UC1						
AC Adapter	S/N: 0020W51300095					
Familiana	Model Name.: STH40D					
Earphone	S/N:N/A					
LICD Coble	Model Name.: XQZ-UB1					
USB Cable	S/N: N/A					

#### Note:

- 1. Above EUT list used are electrically identical per declared by manufacturer.
- **2.** Above the accessories list are used to exercise the EUT during test, and the serial number of each type of accessories is listed in each section of this report.
- 3. For other wireless features of this EUT, test report will be issued separately.

#### 1.2 Modification of EUT

No modifications are made to the EUT during all test items.

TEL: 886-3-327-3456 Page Number : 5 of 13
FAX: 886-3-328-4978 Issued Date : Apr. 14, 2021

### 1.3 Testing Location

Test Site	Sporton International Inc. Wensan Laboratory				
Test Site Location	No.58, Aly. 75, Ln. 564, Wenhua 3rd, Rd., Guishan Dist., Taoyuan City 333010, Taiwan (R.O.C.) TEL: +886-3-327-0868 FAX: +886-3-327-0855				
Test Site No.	Sporton Site No.				
Test Site No.	03CH12-HY				
Test Engineer	Jack Cheng, Lance Chiang and Chuan Chu				
Temperature	22~26℃				
Relative Humidity	52~62%				

Report No.: FG0D2217C

**Note:** The test site complies with ANSI C63.4 2014 requirement.

FCC Designation No.: TW0007

### 1.4 Applicable Standards

According to the specifications of the manufacturer, the EUT must comply with the requirements of the following standards:

- + ANSI C63.26-2015
- ANSI / TIA-603-E
- 47 CFR Part 2, 22(H)
- FCC KDB 971168 D01 Power Meas. License Digital Systems v03r01
- FCC KDB Publication No. 558074 D01 DTS Meas. Guidance v05r02
- FCC KDB 789033 D02 General UNII Test Procedures New Rules v02r01.
- FCC KDB 414788 D01 Radiated Test Site v01r01
- FCC KDB 662911 D01 Multiple Transmitter Output v02r01.

#### Remark:

- 1. All test items were verified and recorded according to the standards and without any deviation during the test.
- 2. This EUT has also been tested and complied with the requirements of FCC Part 15, Subpart B, recorded in a separate test report.
- 3. The TAF code is not including all the FCC KDB listed without accreditation.

TEL: 886-3-327-3456 Page Number : 6 of 13
FAX: 886-3-328-4978 Issued Date : Apr. 14, 2021

### 2 Test Configuration of Equipment Under Test

#### 2.1 Test Mode

Antenna port conducted and radiated test items were performed according to KDB 971168 D01 Power Meas. License Digital Systems v03r01 with maximum output power.

Report No.: FG0D2217C

For radiated measurement, pre-scanned in three orthogonal panels, X, Y, Z. The worst cases (Z plane) were recorded in this report.

Radiated emissions were investigated as following frequency range:

1. 30 MHz to 9000 MHz for GSM850

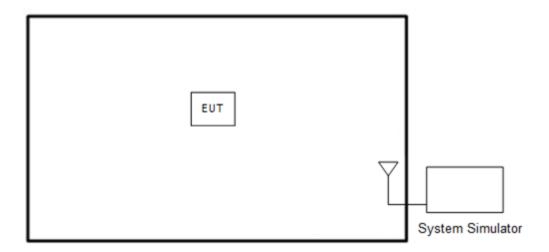
All modes and data rates and positions were investigated.

Test modes are chosen to be reported as the worst case configuration below:

Test Modes					
Band Radiated TCs					
GSM850 ■ EDGE Class 8 Link					

**Remark:** During the Radiated Spurious Emission test, the EUT turn on the WLAN functions simultaneously, and used the WLAN worst case output power.

### 2.2 Connection Diagram of Test System



TEL: 886-3-327-3456 Page Number : 7 of 13
FAX: 886-3-328-4978 Issued Date : Apr. 14, 2021

## 2.3 Support Unit used in test configuration

Item	Equipment	<b>Brand Name</b>	Model No.	FCC ID	Data Cable	Power Cord
1.	System Simulator	R&S	CMU 200	N/A	N/A	Unshielded, 1.8 m

Report No. : FG0D2217C

# 2.4 Frequency List of Low/Middle/High Channels

Frequency List						
Band	Channel/Frequency(MHz)	Lowest	Middle	Highest		
CSMSEO	Channel	-	189	-		
GSM850	Frequency	-	836.4	-		

TEL: 886-3-327-3456 Page Number : 8 of 13
FAX: 886-3-328-4978 Issued Date : Apr. 14, 2021



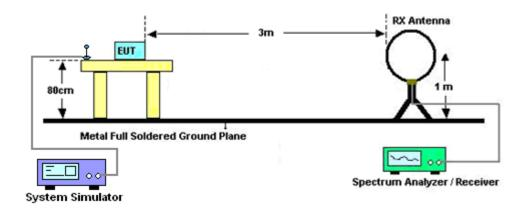
### 3 Radiated Test Items

### 3.1 Measuring Instruments

See list of measuring instruments of this test report.

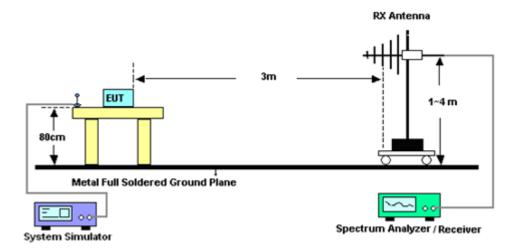
### 3.2 Test Setup

#### For radiated test below 30MHz



Report No.: FG0D2217C

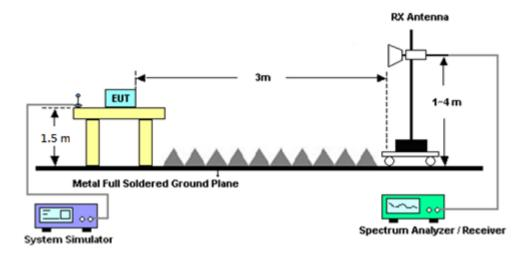
#### For radiated test from 30MHz to 1GHz



TEL: 886-3-327-3456 Page Number : 9 of 13
FAX: 886-3-328-4978 Issued Date : Apr. 14, 2021



#### For radiated test above 1GHz



Report No.: FG0D2217C

### 3.3 Test Result of Radiated Test

Please refer to Appendix A.

#### Note:

The low frequency, which started from 9 kHz to 30 MHz, was pre-scanned and the result which was 20 dB lower than the limit line was not reported.

There is a comparison data of both open-field test site and alternative test site - semi-Anechoic chamber according to 414788 D01 Radiated Test Site v01r01, and the result came out very similar.

TEL: 886-3-327-3456 Page Number : 10 of 13
FAX: 886-3-328-4978 Issued Date : Apr. 14, 2021

### 3.4 Field Strength of Spurious Radiation Measurement

### 3.4.1 Description of Field Strength of Spurious Radiated Measurement

The power of any emission outside of the authorized operating frequency ranges must be attenuated below the transmitter power (P) by a factor of at least 43 + 10 log (P) dB. The spectrum is scanned from 30 MHz up to a frequency including its 10th harmonic.

Report No.: FG0D2217C

#### 3.4.2 Test Procedures

The testing follows FCC KDB 971168 D01 v03r01 Section 7 and ANSI / TIA-603-E Section 2.2.12.

- The EUT was placed on a rotatable wooden table 0.8 meters for frequency below 1GHz and 1.5 meter for frequency above 1GHz above the ground.
- 2. The EUT was set 3 meters from the receiving antenna, which was mounted on the antenna tower.
- 3. The table was rotated 360 degrees to determine the position of the highest spurious emission.
- 4. The height of the receiving antenna is varied between one meter and four meters to search for the maximum spurious emission for both horizontal and vertical polarizations.
- 5. Make the measurement with the spectrum analyzer's RBW = 1MHz, VBW = 3MHz, taking record of maximum spurious emission.
- 6. A horn antenna was substituted in place of the EUT and was driven by a signal generator.
- 7. Tune the output power of signal generator to the same emission level with EUT maximum spurious emission.
- 8. Taking the record of output power at antenna port.
- 9. Repeat step 7 to step 8 for another polarization.
- 10. EIRP (dBm) = S.G. Power Tx Cable Loss + Tx Antenna Gain
- 11. ERP (dBm) = EIRP 2.15
- 12. The RF fundamental frequency should be excluded against the limit line in the operating frequency band.
- 13. The limit line is derived from 43 + 10log(P) dB below the transmitter power P(Watts)

TEL: 886-3-327-3456 Page Number : 11 of 13
FAX: 886-3-328-4978 Issued Date : Apr. 14, 2021

# 4 List of Measuring Equipment

Instrument	Brand Name	Model No.	Serial No.	Characteristics	Calibration Date	Test Date	Due Date	Remark
Loop Antenna	Rohde & Schwarz	HFH2-Z2	100315	9 kHz~30 MHz	Jan. 04, 2021	Apr. 08, 2021~ Apr. 09, 2021	Jan. 03, 2022	Radiation (03CH12-HY)
Bilog Antenna	TESEQ	CBL 6111D & 00800N1D01N -06	40103 & 07	30MHz~1GHz	Apr. 29, 2020	Apr. 08, 2021~ Apr. 09, 2021	Apr. 28, 2021	Radiation (03CH12-HY)
Horn Antenna	SCHWARZBE CK	BBHA 9120 D	9120D-1328	1GHz~18GHz	Nov. 23, 2020	Apr. 08, 2021~ Apr. 09, 2021	Nov. 22, 2021	Radiation (03CH12-HY)
Horn Antenna	SCHWARZBE CK	BBHA 9120 D	9120D-1212	1GHz~18GHz	May 20, 2020	Apr. 08, 2021~ Apr. 09, 2021	May 19, 2021	Radiation (03CH12-HY)
SHF-EHF Horn Antenna	SCHWARZBE CK	BBHA 9170	00993	18GHz~40GHz	Dec. 19, 2020	Apr. 08, 2021~ Apr. 09, 2021	Dec. 18, 2021	Radiation (03CH12-HY)
SHF-EHF Horn Antenna	SCHWARZBE CK	BBHA 9170	BBHA917057 6	18GHz~40GHz	May 22, 2020	Apr. 08, 2021~ Apr. 09, 2021	May 21, 2021	Radiation (03CH12-HY)
Preamplifier	COM-POWER	PA-103	161075	10MHz~1GHz	Mar. 24, 2021	Apr. 08, 2021~ Apr. 09, 2021	Mar. 23, 2022	Radiation (03CH12-HY)
Preamplifier	Keysight	83017A	MY57280120	1GHz~26.5GHz	Jul. 20, 2020	Apr. 08, 2021~ Apr. 09, 2021	Jul. 19, 2021	Radiation (03CH12-HY)
Preamplifier	E-INSTRUME NT TECH LTD.	ERA-100M-18 G-56-01-A70	EC1900249	1GHz-18GHz	Dec. 05, 2020	Apr. 08, 2021~ Apr. 09, 2021	Dec. 04, 2021	Radiation (03CH12-HY)
Preamplifier	EMEC	EM18G40G	060715	18GHz~40GHz	Dec. 11, 2020	Apr. 08, 2021~ Apr. 09, 2021	Dec. 10, 2021	Radiation (03CH12-HY)
Spectrum Analyzer	Agilent	N9010A	MY53470118	10Hz~44GHz	Jan. 15, 2021	Apr. 08, 2021~ Apr. 09, 2021	Jan. 14, 2022	Radiation (03CH12-HY)
RF Cable	HUBER + SUHNER	SUCOFLEX 104	MY9837/4PE	9kHz~30MHz	Mar. 11, 2021	Apr. 08, 2021~ Apr. 09, 2021	Mar. 10, 2022	Radiation (03CH12-HY)
RF Cable	HUBER + SUHNER	SUCOFLEX 126E	0058/126E	30MHz~18GHz	Dec. 11, 2020	Apr. 08, 2021~ Apr. 09, 2021	Dec. 10, 2021	Radiation (03CH12-HY)
RF Cable	HUBER + SUHNER	SUCOFLEX 102	505134/2	30MHz~40GHz	Feb. 22, 2021	Apr. 08, 2021~ Apr. 09, 2021	Feb. 21, 2022	Radiation (03CH12-HY)
RF Cable	HUBER + SUHNER	SUCOFLEX 102	800740/2	30MHz~40GHz	Feb. 22, 2021	Apr. 08, 2021~ Apr. 09, 2021	Feb. 21, 2022	Radiation (03CH12-HY)
Filter	Wainwright	WLKS1200-12 SS	SN2	1.2GHz Low Pass Filter	Mar. 21, 2021	Apr. 08, 2021~ Apr. 09, 2021	Mar. 20, 2022	Radiation (03CH12-HY)
Filter	Wainwright	WHKX12-1080 -1200-15000-6 0SS	SN1	1.2GHz High Pass Filter	Mar. 18, 2021	Apr. 08, 2021~ Apr. 09, 2021	Mar. 17, 2022	Radiation (03CH12-HY)
Filter	Wainwright	WHKX12-2700 -3000-18000-6 0ST	SN2	3GHz High Pass Filter	Jul. 14, 2020	Apr. 08, 2021~ Apr. 09, 2021	Jul. 13, 2021	Radiation (03CH12-HY)
Filter	Wainwright	WHKX8-5872. 5-6750-18000- 40ST	SN2	6.75GHz High Pass Filter	Mar. 18, 2021	Apr. 08, 2021~ Apr. 09, 2021	Mar. 17, 2022	Radiation (03CH12-HY)
Antenna Mast	EMEC	AM-BS-4500-B	N/A	1m~4m	N/A	Apr. 08, 2021~ Apr. 09, 2021	N/A	Radiation (03CH12-HY)
Turn Table	EMEC	TT2000	N/A	0~360 Degree	N/A	Apr. 08, 2021~ Apr. 09, 2021	N/A	Radiation (03CH12-HY)
Software	Audix	E3 6.2009-8-24	RK-000989	N/A	N/A	Apr. 08, 2021~ Apr. 09, 2021	N/A	Radiation (03CH12-HY)

Report No.: FG0D2217C

TEL: 886-3-327-3456 Page Number : 12 of 13 FAX: 886-3-328-4978 Issued Date : Apr. 14, 2021



# 5 Uncertainty of Evaluation

#### Uncertainty of Radiated Emission Measurement (30 MHz ~ 1000 MHz)

Measuring Uncertainty for a Level of	2.07
Confidence of 95% (U = 2Uc(y))	3.07

Report No.: FG0D2217C

#### Uncertainty of Radiated Emission Measurement (1 GHz ~ 18 GHz)

Measuring Uncertainty for a Level of	2 24
Confidence of 95% (U = 2Uc(y))	3.21

#### Uncertainty of Radiated Emission Measurement (18 GHz ~ 40 GHz)

Measuring Uncertainty for a Level of	3.80
Confidence of 95% (U = 2Uc(y))	3.80

TEL: 886-3-327-3456 Page Number : 13 of 13
FAX: 886-3-328-4978 Issued Date : Apr. 14, 2021

# Appendix A. Test Results of and Radiated

### WLAN 802.11g\_Tx\_Ch01 + WWAN GSM850 Ch189

Report No.: FG0D2217C

11g_Tx_Ch01+ GSM850 Ch189									
Channel	Frequency (MHz)	ERP (dBm)	Limit ( dBm )	Over Limit ( dB )	SPA Reading (dBm)	S.G. Power ( dBm )	TX Cable loss ( dB )	TX Antenna Gain (dBi)	Polarization (H/V)
Middle	1672	-57.29	-13	-44.29	-65.79	-62.97	0.93	8.75	Н
	2512	-53.85	-13	-40.85	-67.34	-61.26	1.15	10.71	Н
	3344	-57.32	-13	-44.32	-72.54	-65.96	1.33	12.13	Н
									Н
									Н
									Н
									Н
	1672	-54.05	-13	-41.05	-61.92	-59.73	0.93	8.75	V
	2512	-54.03	-13	-41.03	-67.71	-61.44	1.15	10.71	V
	3344	-56.57	-13	-43.57	-72.24	-65.21	1.33	12.13	V
									V
			_	_		_			V
									V
									V

Remark: Spurious emissions within 30-1000MHz were found more than 20dB below limit line.

TEL: 886-3-327-0868 Page Number : A1 of A2

FAX: 886-3-327-0855



### WLAN 80211a\_Tx\_Ch36 + BT\_1M\_Ch39 + WWAN GSM850 Ch189

Report No.: FG0D2217C

11a_Tx_Ch36+BT_1M_Ch39+GSM850 Ch189									
Channel	Frequency ( MHz )	ERP (dBm)	Limit ( dBm )	Over Limit ( dB )	SPA Reading (dBm)	S.G. Power ( dBm )	TX Cable loss ( dB )	TX Antenna Gain (dBi)	Polarization (H/V)
	1672	-60.63	-13	-47.63	-69.13	-66.31	0.93	8.75	Н
	2509	-58.79	-13	-45.79	-72.28	-66.20	1.15	10.71	Н
	3345	-56.88	-13	-43.88	-72.1	-65.53	1.33	12.13	Н
									Н
Middle									Н
									Н
									Н
	1672	-63.56	-13	-50.56	-71.43	-69.24	0.93	8.75	V
	2512	-58.61	-13	-45.61	-72.29	-66.02	1.15	10.71	V
	3344	-56.94	-13	-43.94	-72.61	-65.58	1.33	12.13	V
									V
									V
									V
									V

Remark: Spurious emissions within 30-1000MHz were found more than 20dB below limit line.



TEL: 886-3-327-0868 Page Number : A2 of A2

FAX: 886-3-327-0855