
### 11. **SETUP PHOTOS**

## ANTENNA PORT AND AC LINE CONDUCTED SETUP




RF ANTENNA PORT CONDUCTED






**AC LINE CONDUCTED (BACK)** 

## **RADIATED RF MEASUREMENT SETUP**



## **ORIENTATIONS**







# **END OF REPORT**