
# 8. SETUP PHOTOS

#### ANTENNA PORT CONDUCTED RF MEASUREMENT SETUP





### **RADIATED RF MEASUREMENT SETUP**






### **DIGITAL DEVICE RADIATED EMISSIONS SETUP**





## POWERLINE CONDUCTED EMISSIONS MEASUREMENT SETUP





**END OF REPORT**