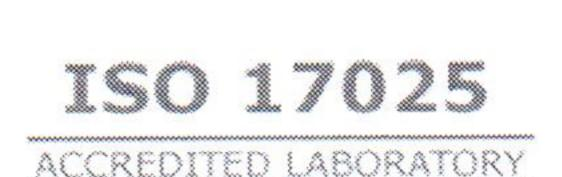
Calibration Laboratory of Microwave Measuring Equipment of MWMLab





Calibration certificate





Accreditation certificate No.

№ BY/112 5.0065

of

09.01.2015

Certificate number 40-21 Date when calibrated 06.07.2021 Page 1 of 2

Item calibrated

Antenna QWH-GPRR00 # QWH-GPRR00-01

Customer

Sporton International Inc.

Method of calibration

GOST 20271.1, MK KL 8.2-16

All measurements are traceable to the SI units which are realized by national measurement standards of NMI and state standards of RF. Gain measurements above 178 GHz are to confirm operation functionality and traceable only to MWMLab standards and OML. This certificate shall not be reproduced, except in full. Any publication extracts from the calibration certificate requires written permission of the issuing calibration laboratory of microwave measuring equipment.



/ Technical manager Date of issue 06.07.2021

Calibration Certificate

Certificate number

40-21

Page 2 of 2

Calibration is performed by using

Cumpital perioring					
Model	Model Description	Equipment ID	Cal Due Date	Certificate Number	Trace Value
M 523	Reference power meter	162	24 March 2022	1/111-172-20	RF Power
M 514	Reference power meter	165	24 March 2022	1/111-176-20	RF Power
RG4-14	Signal generator	22	12 October 2021	22-20	RF Power
02	Frequency multiplier	02	11 January 2023	05-21	RF Power
V7-34	Universal voltmeter	0067787	23 September 2021	2742-42	DC Voltage
RCH3-72	Frequency meter	931200	18 September 2021	2822-43	Frequency
P6-32	Measuring horn antenna	115671	23 September 2021	2369-43	Gain

Calibration conditions

Temperature: 23.8 °C.

Humidity: 43.2 %.

Pressure: 100.1 kPa.

Calibration results are given in the measurement report # 40-21

#	Parameter	Specifications required	Specifications tested and measured
1	Frequency range	140 – 220 GHz	Corresponds
2	Antenna Gain	22.5* dBi	Corresponds (Table 1)
3	Antenna Factor	52.5 dB/m	Corresponds (Table 1)

^{* –} Expanded uncertainty of measurements 2.2 dB.

The uncertainty evaluation has been performed in accordance with ISO/IEC Guide 98-3:2008 (GUM). The reported uncertainty of measurement is stated as the standard uncertainty of measurement multiplied by the coverage factor k such that the coverage probability corresponds to approximately 95 %. This probability corresponds to a coverage factor of k=2 for a normal distribution.

Signature of the person who has performed calibration

Engineer

Calibration Laboratory of Microwave Measuring Equipment

Accreditation certificate No. BY/112 5.0065

Address: 6, P. Brovki str., Minsk

220013, Belarus

Phone/Fax: +375 17 2938496



MEASUREMENT REPORT # 40-21

July 6, 2021

Customer:	Sporton International Inc.
Item calibrated:	Antenna QWH-GPRR00 # QWH-GPRR00-01
Method of calibration:	GOST 20271.1, MK KL 8.2-16
Number of samples:	One
Delivery date of the sample:	I I
Date of calibration:	From 21.06.2021 to 06.07.2021

MEASUREMENT REPORT # 40-21

06.07.2021 Page 2 of 2

MEASUREMENT CONDITIONS

Temperature: 23.8 °C	Humidity: 43.2 %	Pressure: 100.1 kPa
----------------------	------------------	---------------------

MEASUREMENT EQUIPMENT

WILITOURLIVIE LQUII WILIVI					
Model	Model Description	Equipment ID	Cal Due Date	Certificate Number	Trace Value
M 523	Reference power meter	162	24 March 2022	1/111-172-20	RF Power
M 514	Reference power meter	165	24 March 2022	1/111-176-20	RF Power
RG4-14	Signal generator	22	12 October 2021	22-20	RF Power
02	Frequency multiplier	02	11 January 2023	05-21	RF Power
V7-34	Universal voltmeter	0067787	23 September 2021	2742-42	DC Voltage
RCH3-72	Frequency meter	931200	18 September 2021	2822-43	Frequency
P6-32	Measuring horn antenna	115671	23 September 2021	2369-43	Gain

MEASUREMENT RESULTS

Distance between tested and generating antenna 1.0 m (140 GHz) and 0.5 m (180, 220 GHz).

Table 1

Frequency, GHz	140	180	220
Power density of electromagnetic field, W/m ²	0.311	1.04	1.53
Maximum level of measured power, dBm	-17.5	-13.6	-13.6
Gain, dBi	21.9	22.7	22.9
Expanded uncertainty, dB	2.2	2.2	2.2
Antenna Factor, dB/m	51.3	52.6	54.2

The uncertainty evaluation has been performed in accordance with ISO/IEC Guide 98-3:2008 (GUM). The reported uncertainty of measurement is stated as the standard uncertainty of measurement multiplied by the coverage factor k such that the coverage probability corresponds to approximately 95%. This probability corresponds to a coverage factor of k=2 for a normal distribution.

Engineer

All .

This measurement report issued in duplicate and sent to:

^{1.} Sporton International Inc.

^{2.} Calibration Laboratory of Microwave Measuring Equipment

Report No.:FG190614-10

Appendix C. Test Lab Accreditation Scope

TEL: 886-3-327-0868 Page Number : C1 of C1

FEDERAL COMMUNICATIONS COMMISSION

Laboratory Division 7435 Oakland Mills Road Columbia, MD 21046

January 25, 2022

National Communications Commission No. 143, Yan-Ping S. Rd, Taipei, 100 Taiwan

Attention: Jhih-Chang Shieh

Re: Accreditation of Sporton International Inc. Wensan Laboratory

Designation Number: TW3786 Test Firm Registration #: 654629

Dear Sir or Madam:

We have been notified by National Communications Commission that Sporton International Inc. Wensan Laboratory has been accredited as a testing laboratory.

At this time Sporton International Inc. Wensan Laboratory is hereby recognized to perform compliance testing on equipment subject to Declaration Of Conformity (DOC) and Certification of the Commission's Rules.

This recognition will expire upon expiration of the accreditation or notification of withdrawal of recognition.

Any questions about this recognition should be submitted as an inquiry to the FCC Knowledge Database at www.fcc.gov/kdb.

Sincerely,

Jihad Hermes Electronics Engineer



Office of Engineering and Technology

OET Home Page

FCC > FCC E-filing > EAS > Generic Search - Accredited Test Firm Scope List

FCC Site Map

Filing Options

Grantee Registration

Modify Grantee Information

Reply to Grantee Name Change Correspondence

Test Firm Accrediting Body Login

Return to 159 / Pay for a Grantee registration

Reports

Pending Application Status

Authorization Search

Grantee Search

Pending Grantee Search

TCB Search

Test Firms

Test Firm Accrediting Bodies

Equipment Class/Rule Part List

Miscellaneous

Get FRN

Knowledge Database

Hearing Aid Compatibility
Status Reporting

Measurement Procedures

OET Accredited Test firm scope List

Test Firm: Sporton International Inc. Wensan Laboratory

<u>Scope</u>	FCC Rule Parts	Maximum Assessed		n Recognition
Intentional Radiators	FCC Part 15 Subpart C	Frequency in Mhz 280000.00	Approved 11-18- 2023	<u>Date</u> 01-25-2022
U-NII without DFS Intentional Radiators	FCC Part 15, Subpart E	40000.00	Approved 11-18- 2023	01-25-2022
U-NII with DFS Intentional Radiators	FCC Part 15, Subpart E	40000.00	Approved 11-18- 2023	01-25-2022
UWB Intentional Radiators	FCC Part 15, Subpart F	280000.00	Approved 11-18- 2023	01-25-2022
Commercial Mobile Services	Part 22 (cellular), Part 24, Part 25 (below 3 GHz), Part 27	40000.00	Approved 11-18- 2023	01-25-2022
General Mobile Radio Services	Part 22 (non-cellular), Part 90 (below 3 GHz), Part 95 (below 3 GHz), Part 97 (below 3 GHz), Part 101 (below 3 GHz)	40000.00	Approved 11-18- 2023	01-25-2022
Citizens Broadband Radio Services	Part 96	40000.00	Approved 11-18- 2023	01-25-2022
Microwave and Millimeter Bands Radio Services	Part 25 (above 3 GHz), Part 30, Part 74, Part 90 (above 3 GHz), Part 95 (above 3 GHz), Part 97 (above 3 GHz) Part 101	280000.00	Approved 11-18- 2023	01-25-2022
RF Exposure		6000.00	Approved 11-18- 2023	01-25-2022
Hearing Aid Compatibility	Part 20	40000.00	Approved 11-18- 2023	01-25-2022

Please use the Submit Inquiry link at www.fcc.gov/labhelp to send any comments or suggestions for this site

Federal Communications Commission 45 L Street NE Washington, DC 20554 More FCC Contact Information... Phone: 888-CALL-FCC (225-5322) TTY: 888-TELL-FCC (835-5322)

Fax: 202-418-0232 E-mail: fccinfo@fcc.gov - Privacy Policy


- Web Policies & Notices

- <u>Customer Service Standards</u>

- Freedom of Information Act


Appendix D. Setup Photographs

<Radiated Emission> 30MHz-1GHz



Report No.: FG190614-10


1GHz ~ 18GHz




TEL: 886-3-327-0868 Page Number : D1 of D4

Report No. : FG190614-10






40GHz ~ 60GHz




TEL: 886-3-327-0868 Page Number : D2 of D4

CC RADIO TEST REPORT Report No. : FG190614-10

60GHz ~ 90GHz




90GHz ~ 140GHz



TEL: 886-3-327-0868 Page Number : D3 of D4

140GHz ~ 200GHz



Report No.: FG190614-10

———THE END———