

PHOTOGRAPHS OF THE TEST CONFIGURATION

CONDUCTED EMISSION TEST

Test mode A







CONDUCTED EMISSION TEST


Test mode B









RADIATED EMISSION TEST Above 1GHz X-Plane









RADIATED EMISSION TEST Above 1GHz Z-Plane







RADIATED EMISSION TEST Below 1GHz Test mode A - X-Plane









RADIATED EMISSION TEST Below 1GHz Test mode A - Z-Plane








RADIATED EMISSION TEST Below 1GHz Test mode B - X-Plane







RADIATED EMISSION TEST Below 1GHz Test mode B - Z-Plane



