

# Appendix A. Test Photos




## 1. Photographs of Conducted Emissions Test Configuration

Test Mode: Mode 1



FRONT VIEW





**CLOSE VIEW** 

Note:

There are six antennas winded on the kit, three antennas for 2.4GHz, three antennas for 5GHz, we used only three antennas of 5GHz antennas.



## 2. Photographs of Radiated Emissions Test Configuration

Test Configuration:  $9kHz \sim 30MHz$  / Test Mode: Mode 1



FRONT VIEW



#### Test Configuration: 30MHz~1GHz


Test Mode: Mode 1











**CLOSE VIEW** 

Note:

There are six antennas winded on the kit, three antennas for 2.4GHz, three antennas for 5GHz, we used only three antennas of 5GHz antennas.



#### Test Configuration: Above 1GHz


Test Mode: Mode 1











**CLOSE VIEW** 

Note:

There are six antennas winded on the kit, three antennas for 2.4GHz, three antennas for 5GHz, we used only three antennas of 5GHz antennas.