Appendix B. Test Photos


FCC ID: PY313300238 Page No. : B1 of B11

1. Photographs of AC Powerline Conducted Emissions Test Configuration

Test Mode: Mode 1, 4



FRONT VIEW



REAR VIEW

FCC ID: PY313300238 Page No. : B2 of B11




SIDE VIEW

FCC ID: PY313300238 Page No. : B3 of B11

Test Mode: Mode 2



FRONT VIEW



REAR VIEW

FCC ID: PY313300238 Page No. : B4 of B11




SIDE VIEW

FCC ID: PY313300238 Page No. : B5 of B11

Test Mode: Mode 3



FRONT VIEW



REAR VIEW

FCC ID: PY313300238 Page No. : B6 of B11



SIDE VIEW

FCC ID: PY313300238 Page No. : B7 of B11

2. Photographs of Radiated Emissions Test Configuration

Test Configuration: 30MHz~1GHz

Test Mode: Mode 1, 4



FRONT VIEW




REAR VIEW

FCC ID: PY313300238 Page No. : B8 of B11

Test Mode: Mode 2



FRONT VIEW




REAR VIEW

FCC ID: PY313300238 Page No. : B9 of B11

Test Mode: Mode 3




FRONT VIEW




REAR VIEW

FCC ID: PY313300238 Page No. : B10 of B11

Test Configuration: Above 1GHz



FRONT VIEW



REAR VIEW

FCC ID: PY313300238 Page No. : B11 of B11