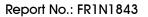


Appendix A. Test Photos


FCC ID: PY311300175 Page No. : 1 of 6





1. Photographs of Conducted Emissions Test Configuration

Test Mode: Mode 2

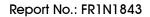


FRONT VIEW



REAR VIEW

FCC ID: PY311300175 Page No. : 2 of 6





2. Photographs of Radiated Emissions Test Configuration

Test Configuration: 9kHz ~30MHz

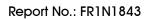


FRONT VIEW



REAR VIEW


FCC ID: PY311300175 Page No. : 3 of 6





Test Configuration: $30MHz \sim 1GHz$

Test Mode: Mode 1

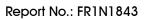


FRONT VIEW




REAR VIEW

FCC ID: PY311300175 Page No. : 4 of 6





Test Configuration: Above 1GHz




FRONT VIEW



REAR VIEW


FCC ID: PY311300175 Page No. : 5 of 6





Test Configuration: Co-location

Test Mode: Mode 1



FRONT VIEW



REAR VIEW

FCC ID: PY311300175 Page No. : 6 of 6