


Attachment 1: EUT Test Setup Photographs

Front View of Conducted Test - (Adapter: MT12-Y120100-A1)

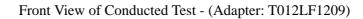


Back View of Conducted Test - (Adapter: MT12-Y120100-A1)



Page: 1 of 6








Back View of Conducted Test - (Adapter: T012LF1209)





Front View of Radiated Test - (Adapter: MT12-Y120100-A1)



Back View of Radiated Test - (Adapter: MT12-Y120100-A1)





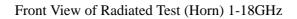
Front View of Radiated Test - (Adapter: T012LF1209)



Back View of Radiated Test - (Adapter: T012LF1209)









Back View of Radiated Test (Horn) 1-18GHz





Front View of Radiated Test (Horn) 18-40GHz



Back View of Radiated Test (Horn) 18-40GHz

