

Appendix B. Radiated Emission Co-location Report

FCC ID: PX9-WMOAP8251AG Page No. : B1 of B3

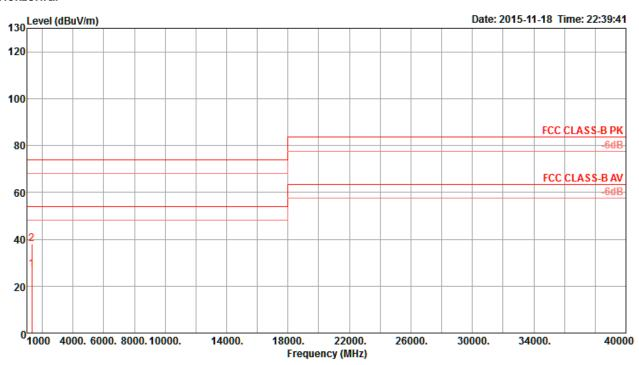




1. Results of Radiated Emissions for Co-located

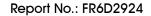
Temperature	22°C	Humidity	55%
Test Engineer	Stim Sung / Owen Hsu	Configurations	2.4GHz + 5GHz

Horizontal



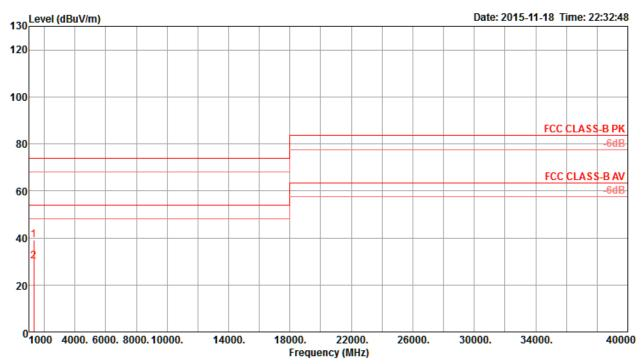
	Freq	Level						Preamp Factor	T/Pos	A/Pos	Remark	Pol/Phase
	MHz	$\overline{\mathtt{dBuV/m}}$	$\overline{dBuV/m}$	dB	dBuV	dB	dB/m	dB	deg	Cm		_
1 2	1323.10 1323.30								262 262		Average Peak	HORIZONTAL HORIZONTAL

FCC ID: PX9-WMOAP8251AG Page No. : B2 of B3





Vertical



	Freq	Level	Limit Line	Over Limit					T/Pos	A/Pos Remark	Pol/Phase
	MHz	$\overline{dBuV/m}$	$\overline{dBuV/m}$	dB	dBuV	dB	dB/m	dB	deg	Cm	
1	1310.04	38.95	74.00	-35.05	46.56	2.66	24.93	35.20	43	100 Peak	VERTICAL
2	1312.60	30.18	54.00	-23.82	37.77	2.66	24.94	35.19	43	100 Average	VERTICAL

FCC ID: PX9-WMOAP8251AG Page No. : B3 of B3