

SPECIFICATION

Part No. : GW.59.3153

Product Name : 2.4GHz/5.1~5.85GHz 3dBi Screw mount Dipole

Antenna

Description : RP-SMA Male Straight Connector

Hinged IP-65

TPU Housing Length 156mm ROHS Compliant





1. Introduction

The GW.59 dipole RP-SMA plug mount antenna is ideal for 2.4GHz/5.15~5.85GHz wireless applications such as Bluetooth and Wireless LAN. At 156mm in length omni-directional 3dBi gain across all bands ensures constant reception and transmission. The antenna structure is designed for robust handling and the housing is made with TPU giving superior environmental reliability and a quality finish. The antenna can be rotated 90 degrees on the base hinge for ease of placement.

2. Specification Table

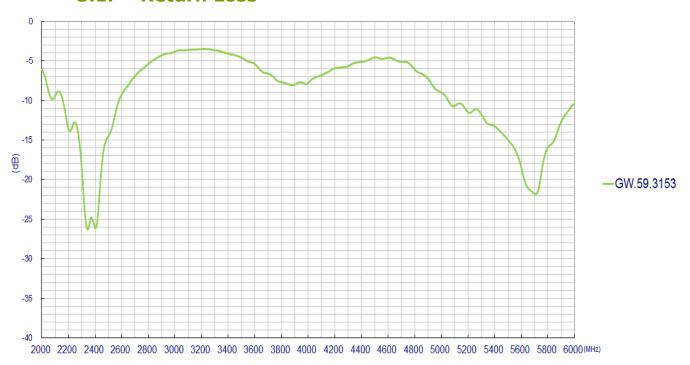
Parameter	GSM Band	
Frequency	2.4 ~ 2.5GHz,	5.15 ~ 5.85GHz
Peak Gain (dBi)*	2.37	2.93
Average Gain (dBi)*	-1.21	-1.32
Efficiency (%)*	75	73
Return Loss (dB)*	- 10 dB Maximum	
Radiation	Omni-directional	
Polarization	Linear Vertical	
Power Handling	1W	
Impedance	50 Ω	
	MECHANICAL	
Cable	RG-178 Coaxial Cable	
Antenna Cover	TPE	
Antenna Base	PC & PBT	
Color	Black	
Connector	RP-SMA(M)	
IP rating	IP65	
	ENVIRONMENTAL	
Operation Temperature	-40°C ~ + 85°C	
Storage Temperature	-40°C ~ + 85°C	

^{*}The antenna was measured in free space.

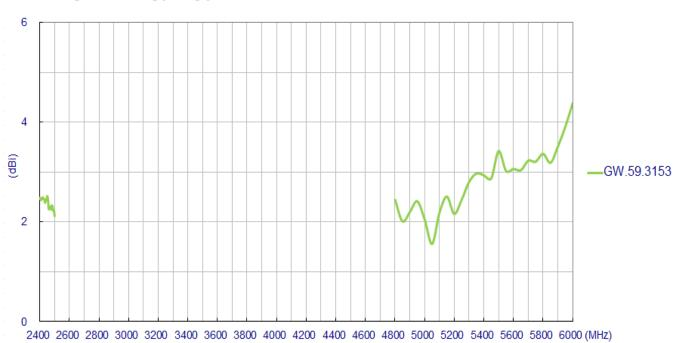


3. Antenna Characteristics

3.1. Return Loss

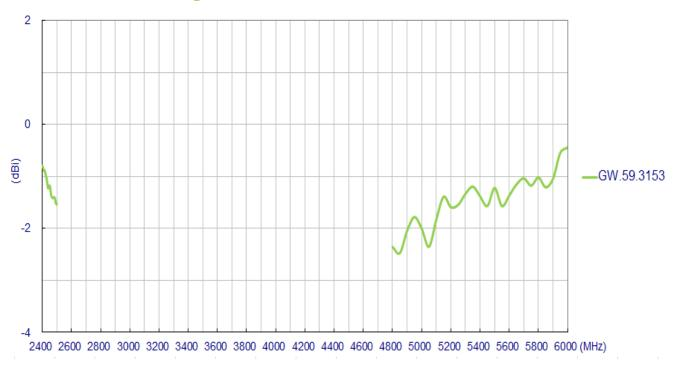


3.2. Peak Gain

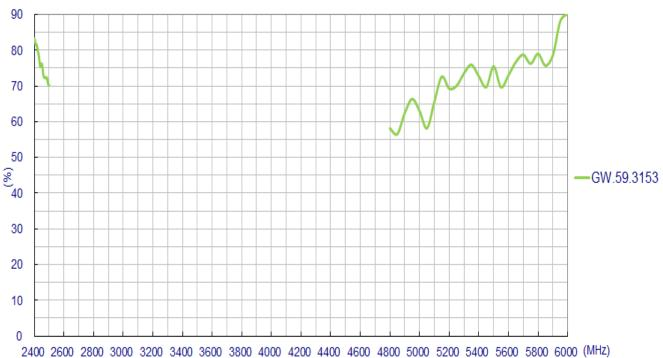




3.3. Average Gain




3.4. **Efficiency**





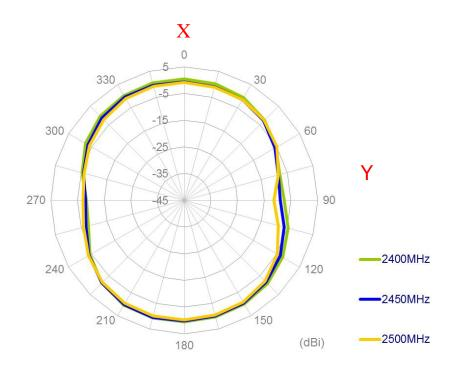
4. Radiation Patterns

The antenna radiation pattern was measured in ETS Anechoic Chamber. The testing setup is as below. The antenna was measured in free space.

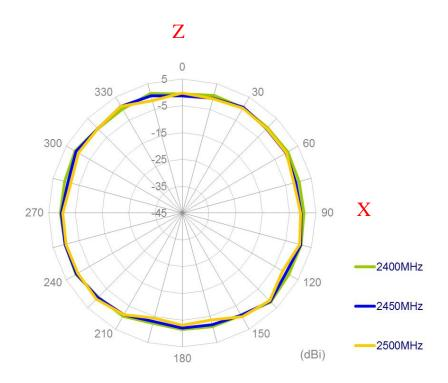




XY Plane

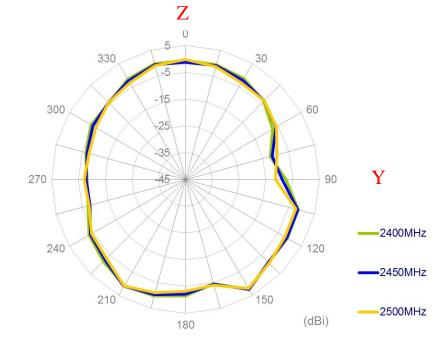


XZ Plane

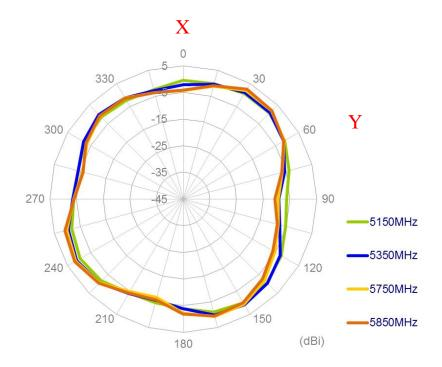




YZ Plane

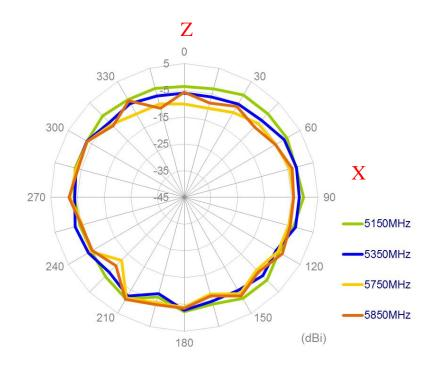


XY Plane

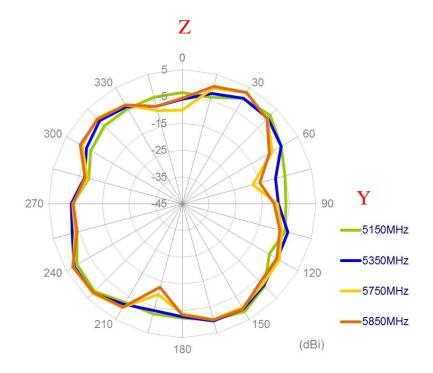




XZ Plane

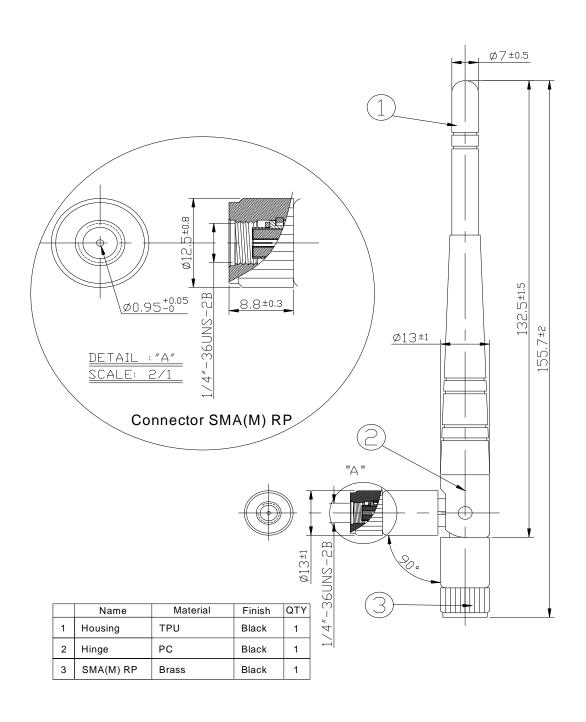








5. Drawing





6. APPLICATION NOTE

6.1 GW.59 antenna measurement setup as shown the below, (40mmx60mm PCB board)


On the short side



Antenna straight



Antenna R/A





Antenna R/A



On the 30cmX30cm ground plane

On the 50cmX50cm ground plane









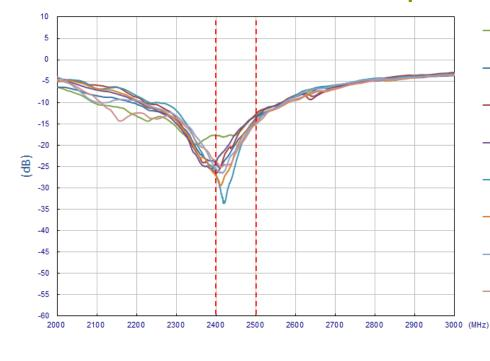
Antenna straight

Antenna R/A

Antenna straight

Antenna R/A

6.2 Return Loss when antenna setup on different conditions



- —On 40mm short side , antenna straight (40mmx60mm)
- On 40mm short side , antenna right angle (40mmx60mm)
- On 60mm long side , antenna straight (40mmx60mm)
- —On 60mm long side , antenna right angle (40mmx60mm)
- -On 30x30cm ground plane, antenna straight
- -On 30x30cm ground plane, antenna right angle
- -On 50x50cm ground plane, antenna straight
- -On 50x50cm ground plane, antenna right angle



6.3 GW.59 antenna measurement, (40mmx100mm PCB board)

On the short side









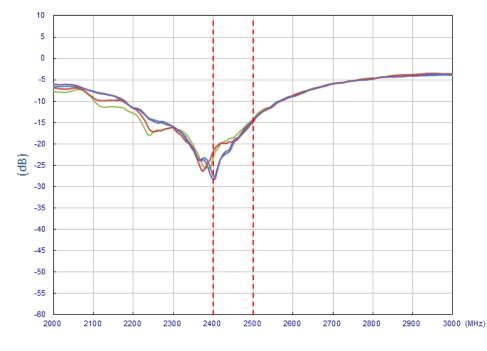
Antenna straight

Antenna R/A

Antenna straight

Antenna R/A

6.4 Return Loss when antenna setup on different conditions



- On 40mm short side , antenna straight (40mmx100mm)
- —On 40mm short side , antenna right angle (40mmx100mm)
- On 100mm long side , antenna straight (40mmx100mm)
- —On 100mm long side , antenna right angle (40mmx100mm)



6.5 GW.59 antenna measurement, (90mmx150mm PCB board)

On the short side



On the long side



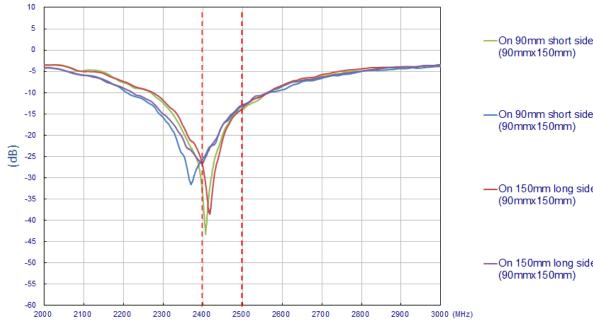
Antenna straight

Antenna R/A

Antenna straight

Antenna R/A

6.6 Return Loss when antenna setup on different conditions



- On 90mm short side, antenna straight
- -On 90mm short side, antenna right angle
- -On 150mm long side, antenna straight
- -On 150mm long side, antenna right angle