
1. SETUP PHOTOS

ANTENNA PORT


Note – This was performed as a radiated measurement.




RADIATED EMISSION FOR PORTABLE CONFIGURATION - X & Z ORIENTATION




RADIATED EMISSION FOR PORTABLE CONFIGURATION – Y ORIENTATION




RADIATED EMISSION





AC MAINS LINE CONDUCTED EMISSION





END OF REPORT