



## TEST REPORT

EUT Description	WLAN and BT. 2x2 PCle M.2 2230 adapter card
LOT Describilon	WEAR and DI, ZXZ I GIE WIZ ZZSU adapter Card

Brand Name Intel® Wi-Fi 6 AX200

Model Name AX200NGW

FCC ID PD9AX200NG

ISED ID 1000M-AX200NG

Date of Test Start/End 2019-01-16 / 2019-01-16

Features 802.11ax, Dual Band, 2x2 Wi-Fi + Bluetooth® 5

(see section 5)

Applicant Intel Mobile Communications

100 Center Point Circle, Suite 200

Address Columbia, South Carolina 29210

**USA** 

Contact Person Steven Hackett

Telephone/Fax/ Email steven.c.hackett@intel.com

	FCC CFR Title 47 Part 15E
Reference Standards	RSS-247 issue 2
	(see section 1)

Test Report identification 181210-02.TR06

Rev. 00

Revision Control This test report revision replaces any previous test report revision

(see section 8)

The test results relate only to the samples tested.

The test report shall not be reproduced in full, without written approval of the laboratory.

Issued by Reviewed by

Gregory ROUSTAN (Test Engineer Lead)

Cheiel IN (Technical Manager)

Intel Corporation SAS – WRF Lab
425 rue de Goa – Le Cargo B6 - 06600, Antibes, France
Tel. +33493001400 / Fax +33493001401

# **Table of Contents**

1. \$	Standards, reference documents and applicable test methods	3
2. (	General conditions, competences and guarantees	3
3. I	Environmental Conditions	3
4.	Test samples	3
5. I	EUT Features	4
6. I	Remarks and comments	4
7.	Test Verdicts summary	4
7.1	1. DYNAMIC FREQUENCY SELECTION	4
	Document Revision History	
Anne	ex A. Test & System Description	5
A.1	1 MEASUREMENT SYSTEM	5
A.2		6
A.3		
Anne	ex B. Test Results	7
B.1		
B.2		
Anne	ex C. Photographs	10
C.	.1 Test Sample	10

#### 1. Standards, reference documents and applicable test methods

- 1. FCC 47 CFR part 15 Subpart E Unlicensed National Information Infrastructure Devices.
- 2. FCC OET KDB 905462 D02 UNII DFS Compliance Procedures New Rules v02 Compliance Measurement procedures for Unlicenced-National Information Infrastructure Devices Operating in the 5250-5350 MHz and 5470-5725 MHz Bands Incorporating Dynamic Frequency Selection.
- 3. RSS-247 Issue 2 Digital Transmission Systems (DTSs), Frequency Hopping Systems (FHSS) and Licence-Exempt Local Area Network (LE-LAN) Devices
- 4. ANSI C63.10-2013 American National Standard of Procedures for Compliance Testing of Unlicensed Wireless Devices.

#### 2. General conditions, competences and guarantees

- ✓ Intel Corporation SAS Wireless RF Lab (Intel WRF Lab) is an ISO/IEC 17025:2005 testing laboratory accredited by the American Association for Laboratory Accreditation (A2LA) with the certificate number 3478.01.
- ✓ Intel Corporation SAS Wireless RF Lab (Intel WRF Lab) is an Accredited Test Firm recognized by the FCC, with Designation Number FR0011.
- ✓ Intel Corporation SAS Wireless RF Lab (Intel WRF Lab) is a Registered Test Site listed by ISED, with ISED Assigned Code 1000Y.
- ✓ Intel WRF Lab only provides testing services and is committed to providing reliable, unbiased test results and interpretations.
- ✓ Intel WRF Lab is liable to the client for the maintenance of the confidentiality of all information related to the item under test and the results of the test.
- ✓ Intel WRF Lab has developed calibration and proficiency programs for its measurement equipment to ensure correlated and reliable results to its customers.
- ✓ This report is only referred to the item that has undergone the test.
- ✓ This report does not imply an approval of the product by the Certification Bodies or competent Authorities.

#### 3. Environmental Conditions

✓ At the site where the measurements were performed the following limits were not exceeded during the tests:

Temperature	25 °C ±1 °C
Humidity	35 % ± 1 %

#### 4. Test samples

Sample	Control #	Description	Model	Serial #	Date of receipt
	181210-03.S02	RF MODULE	AX200NGW	WFM:3413E8B143BF	2018-12-17
#1	180000-01.S14	EXTENDER	PCB00495	ASS00495-01 4955013-045	2018-11-22
	170000-01.S13	LAPTOP	LATITUDE E5470	FT6LMC2	2017-05-30

#### 5. EUT Features

Brand Name	Intel® Wi-Fi 6 AX200		
Model Name	AX200NGW		
FCC ID	PD9AX200NG		
ISED ID	1000M-AX200NG		
Software Version	Proset 20.115.0		
Driver Version	20.115.0.4		
Prototype / Production	Production		
Supported Radios	802.11b/g/n/ax 802.11a/n/ac/ax	2.4GHz (2400.0 – 2483.5 MHz) 5.2GHz (5150.0 – 5350.0 MHz) 5.6GHz (5470.0 – 5725.0 MHz) 5.8GHz (5725.0 – 5850.0 MHz)	
	Bluetooth 5	2.4GHz (2400.0 – 2483.5 MHz)	
Antenna Information	CHAIN A: PIFA antenna. WiFi 2.4GHz & 5GHz and BT CHAIN B: PIFA antenna. WiFi 2.4GHz & 5GHz		
Additional Information			

#### 6. Remarks and comments

- 1. The operating mode of the sample is client only without radar detection.
- 2. The maximum antenna gain is 5dBi.

## 7. Test Verdicts summary

### 7.1. Dynamic frequency selection

FCC part	RSS part	Test name	Verdict
		Non Occupancy Period	Р
		DFS Detection Threshold	NA
		Channel Availability Check Time	NA
15.407 (h) (2)		Uniform Spreading	NA
	RSS-247 part 6.3	U-NII Detection Bandwidth	NA
		DFS Detection Threshold	NA
		Channel Closing Transmission Time	Р
		Channel Move Time	Р
		U-NII Detection Bandwidth	NA

## 8. Document Revision History

Revision #	Date	Modified by	Revision Details
Rev. 00	2019-01-25	G. Roustan	First Issue



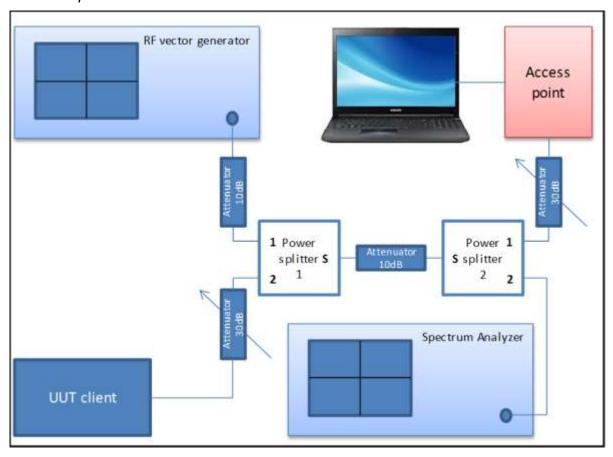
# Annex A. Test & System Description

#### A.1 Measurement System

Measurements were performed using the following setups, made in accordance to the general provisions of FCC KDB 905462 D02 UNII DFS Compliance Procedures New Rules v02.

The EUT was installed in a test fixture and this test fixture is connected to a laptop computer and AC/DC power adapter. A second laptop computer was used to configure the access point on the DFS channels; a channel was selected randomly by the access point. To enable channel loading, this second laptop computer is also used as a server host, a video was streamed on the EUT.

#### Conducted Setup



### A.2 Test Equipment List

Conducted Setup

ID#	Device	Type/Model	Serial Number	Manufacturer	Cal. Date	Cal. Due Date
R047	Spectrum analyzer	FSV40	102182	Rohde & Schwarz	2018-12-18	2020-12-18
0017	Vector Signal Generator	SMJ100A	100458	Rohde & Schwarz	2017-11-24	2019-11-24
0261	Access point	Aironet IOS	FTX134390GV	Cisco	NA	NA

NA: Not applicable

## A.3 Measurement Uncertainty Evaluation

The system uncertainty evaluation is shown in the below table:

Measurement type	Uncertainty
Time domain	± 1 ms



## Annex B. Test Results

#### **B.1** Test Conditions

The EUT power supply was provided by the Extender test board,  $V_{nominal} = 3.3 V_{DC}$ . The software PROSet/Wireless Intel® 20.115.0 was used to set the EUT in normal operation mode.

#### **B.2** Test results for Dynamic Frequency Selection (DFS)

#### Test procedure

The conducted setup shown on Section A.1 was used to measure the Channel Closing Transmission Time and Channel Move Time.

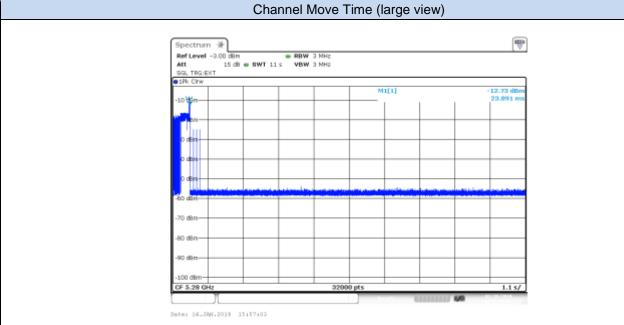
The Client Device (UUT) is set up to associate with the Master Device. The channel loading test file is streamed from the Master Device to the Client Device. Radar test waveforms generated with the vector signal generator are injected into the Master on the operating channel above the DFS detection threshold. Observations are done on the transmissions of the UUT at the end of the radar burst on the Operating Channel for a duration greater than 10 seconds. We measured the transmissions from the UUT during the observation time, after radar detection occurs the Channel Move Time and Channel Closing Transmission Time are recorded.

#### Results tables

Tested Channel: 56, Frequency: 5280 MHz

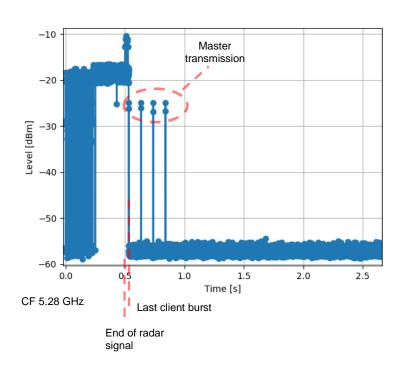
Test item	Results	Limit
Channel Closing Transmission Time	< 6.5 ms	200 ms + an aggregate of 60ms over remaining 10 seconds period.
Channel Move Time	6.5 ms	10 seconds
Non-Occupancy Period	> 30 minutes	30 minutes

#### Results Screenshot



Marker M1 shows the end of the radar signal. Channel move time < 10s. Test PASS

#### Channel Move Time (zoom view)



This zoom picture is generated with proprietary tool which process of the spectrum analyzer trace.

Between end of radar signal and last client burst is the time to cease all transmissions on the current channel.

Channel closing transmission time < 6.5 ms. Test PASS Channel move time = 6.5 ms. Test PASS

