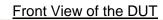

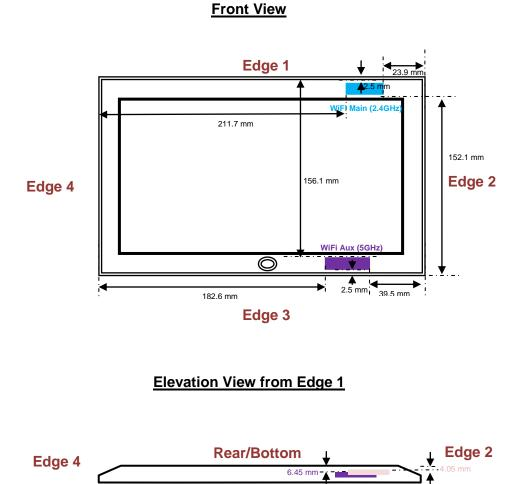
16. External Device Photos






17. Antenna Locations & Separation Distances




Front

Page 41 of 44

18. Setup Photos



Rear (20° Tilt @Edge1)




UL CCS 47173 BENICIA STREET, FREMONT, CA 94538, USA This report shall not be reproduced except in full, without the written approval of UL CCS. FORM NO: CCSUP4031G TEL: (510) 771-1000 FAX: (510) 661-0888 This report shall not be reproduced except in full, without the written approval of UL CCS.

Page 42 of 44


Rear (20° Tilt @Edge3)

Edge 1 w/ 0 mm Separation



Page 43 of 44 UL CCS 47173 BENICIA STREET, FREMONT, CA 94538, USA This report shall not be reproduced except in full, without the written approval of UL CCS.

Edge 2 w/ 0 mm Separation



Edge 3 w/ 0 mm Separation



END OF REPORT

Page 44 of 44