
## APPENDIX I PHOTOGRAPHS OF TEST SETUP

### **Conducted Emission Setup Photo**




Page 97 Rev. 00

Reference No.: T140709W02-RP4 Report No.: T160920W06-RP1

Reference No.: T140709W02-RP4 Report No.: T160920W06-RP1

# Radiated Emission Setup Photos Below 1GHz







Page 98 Rev. 00

Reference No.: T140709W02-RP4 Report No.: T160920W06-RP1

#### **Above 1GHz**






Page 99 Rev. 00

Reference No.: T140709W02-RP4 Report No.: T160920W06-RP1

### **Powerline Conducted Emissions Setup Photos**





Page 100 Rev. 00