

PRODUCT SPECIFICATION

Wi-Fi (11a/b/g/n/ac 2Tx2R)+BT (V4.1LE) USB Combo Module

WCBN4502B

BCM43569

Version 1.2

Networking B.U. Lite-on Technology Corporation 4F, No. 90, Chien 1 Rd., Chung Ho, New Taipei City 235, Taiwan, R.O.C.

Customer Approval: _____(Signature) _____(Title) _____(Company) _____(Date)

(Please Sign Back by FAX. For Confirming the Spec Only, not an Official Agreement for OEM/ODM Business)

CONTENT

PRODUCT FEATURES	4
BT FEATURE:	4
WI-FI FEATURE:	4
COMMON FEATURE:	4
PRODUCT SPECIFICATIONS	5
MAIN CHIPSET	5
FUNCTIONAL SPECIFICATIONS	5
PIN ASSIGMENT	8
USB CONNECTOR SPEC	8
MECHANICAL	9
BLOCK DIAGRAM	9
ANTENNA SPEC	
EEPROM INFORMATION	12
BT	
WI-FI	12
ENVIRONMENTAL	12
OPERATING	12
STORAGE	



PRODUCT FEATURES

BT FEATURE:

- Bluetooth V4.1 LE system
 Backwards compatible with BT version of 1.1, 1.2, 2.0, 2.1, 3.0+HS and V4.0LE
- Bluetooth Class II transmission power
- Support for Adaptive Frequency Hopping(AFH), Secure Simple Pairing (SSP) and Extended Inquiry Response (EIR) function
- Scatternet operation with up to four active piconets with background scan and support for scatter mode
- Includes on-chip support for SBC encoding, and SBC and MP3 decoding
- Low power consumption for meeting worldwide energy standards
- Voice command and voice search for DTV/STB

WI-FI FEATURE:

- Operate at ISM frequency Band (2.4/5GHz)
- IEEE Standards Support, 802.11a ,802.11b, 802.11g 802.11n and 802.11ac
- Support for both 20 MHz/40 MHz channel width in 2.4GHz and 20 MHz/40 MHz/80MHz channel width in 5GHz
- Enterprise level security supporting: WPS2.0, WAPI, WPA, WPA2
- Dual-stream IEEE 802.11n support for 20MHz and 40MHz channels provides PHY layer rates up to 300Mbps
- Dual-stream IEEE 802.11ac support for 80MHz channels provides PHY layer rates up to 867Mbps
- Support for WI-Fi Direct
- Support Wake On WLAN

COMMON FEATURE:

- BCM43569 is a single chip integrated IEEE 802.11 a/b/g/n/ac and Bluetooth 4.1 LE with a single USB interface
- Fully compliance with USB v2.0 specification
- Support OS: Linux based
- RoHS compliance
- Low Halogen compliance



PRODUCT SPECIFICATIONS

MAIN CHIPSET

Broadcom BCM43569

FUNCTIONAL SPECIFICATIONS

BT Function	
Standard	Bluetooth V4.1LE
Bus Interface	USB2.0
Data Rate	1 Mbps, 2Mbps and Up to 3Mbps
Modulation Scheme	GFSK, $\pi/4$ -DQPSK and 8-DPSK
Frequency Range	2.402~2.480 GHz
Transmit Output Power	$+4 \leq$ Output Power $\leq +10$ dBm; Class I Device
Receiver Sensitivity	< 0.1% BER at -80dBm

Wi-Fi Function			
Standard	IEEE802.11a; IEEE802.11b; IEEE 802.11g; IEEE 802.11n; IEEE802.11ac		
Bus Interface	USB2.0		
Data Rate	802.11a: 54, 48, 36, 24, 18, 12, 9, 6 Mbps 802.11b: 11, 5.5, 2, 1 Mbps 802.11g: 54, 48, 36, 24, 18, 12, 9, 6 Mbps 802.11n: MCS 0 to 15 for HT20MHz MCS 0 to 15 for HT40MHz 802.11ac: MCS 0 to 8 for HT20MHz MCS 0 to 9 for HT40MHz MCS 0 to 9 for HT80MHz		
Media Access Control	CSMA/CA with ACK		
Modulation Technique	802.11a: 64QAM, 16QAM, QPSK, BPSK 802.11b: CCK, DQPSK, DBPSK 802.11g: 64QAM, 16QAM, QPSK, BPSK 802.11n: 64QAM, 16QAM, QPSK, BPSK 802.11ac: 256QAM, 64QAM, 16QAM, QPSK, BPSK		

Page 5/12



LITEON	8		
	Network Architecture	Ad-hoc mode (Peer-to-Peer) Infrastructure mode	
	Operation Channel	2.4GHz 11: (Ch. 1-11) – United States 13: (Ch. 1-13) – Europe 14: (Ch. 1-14) – Japan 5GHz 21: USA 19: EU 8: Japan	
	Frequency Range	802.11bg 2.400 ~ 2.4835 GHz 802.11a 5.15 ~ 5.85 GHz	
	Transmit Output Power – 2x2 (Tolerance: ±2dBm)	802.11a: 14 dBm@6Mbps 14 dBm@54Mbps 802.11b: 15 dBm@1Mbps 15 dBm@1Mbps 15 dBm@1Mbps 802.11g: 14 dBm@6Mbps 14 dBm@6Mbps 14 dBm@6Mbps 14 dBm@6Mbps 802.11g: 14 dBm@6Mbps 802.11n(2.4GHz): 20MHz: 13 dBm@MCS0 13 dBm@MCS0 13 dBm@MCS0 13 dBm@MCS7 802.11n(5GHz): 20MHz: 12 dBm@MCS0 12 dBm@MCS0 12 dBm@MCS0 12 dBm@MCS0 12 dBm@MCS0 12 dBm@MCS0 11 dBm@MCS0 11 dBm@MCS8 40MHz: 11 dBm@MCS8 11 dBm@MCS0 11 dBm@MCS8 11 dBm@MCS8 11 dBm@MCS0 11 dBm@MCS8 11 dBm@MCS8 <td< th=""><th></th></td<>	
	Receiver Sensitivity	802.11a: -86 dBm@6Mbps -70 dBm@54Mbps 802.11b: -88 dBm@1Mbps -82 dBm@11Mbps 802.11g: -86 dBm@6Mbps	
		Page 6/12	LITEON

LITE() NI [®]	
	-70 dBm@54Mbps
	802.11n(2.4GHz):
	20MHz
	-86 dBm@MCS0
	-69 dBm@MCS7
	40MHz
	-83 dBm@MCS0
	-66 dBm@MCS7
	802.11n(5GHz):
	20MHz
	-84 dBm@MCS0
	-67 dBm@MCS7
	40MHz
	-81 dBm@MCS0
	-64 dBm@MCS7
	802.11ac:
	20MHz
	-64 dBm@MCS8
	40MHz
	-62 dBm@MCS8
	-59 dBm@MCS9
	80MHz
	-59 dBm@MCS8
	-56 dBm@MCS9
Security	WPS, WPA, WPA2, WEP 64bit & 128bit, IEEE 802.1X, IEEE 802.11i
	IEEE 802.111

Common Function

Operating Voltage $5.0 \text{ V} \pm 5\%$ I/O supply voltage

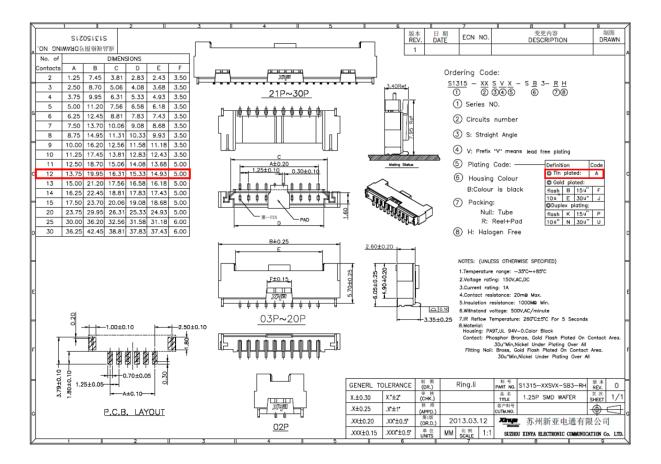
	Mode	Average		Peak	
		2.4G	5G	2.4G	5G
Power Concumption	TX	660mA	770mA	1A	1.2A
Power Consumption	RX 640mA 755mA	755mA			
	Idle	30mA			
	Disable	7n	nA		
Antenna Type	Dual Metal antennas for WiFi				
Antenna Type	Single U.Fl	L Antenna f	for BT		



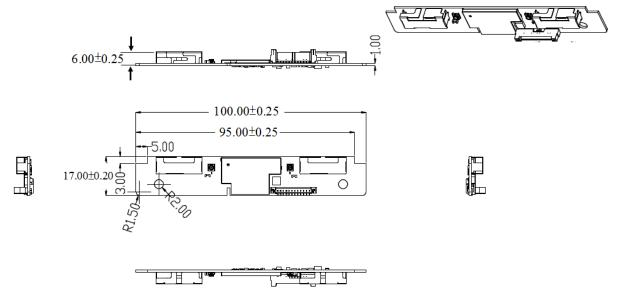
PIN ASSIGMENT

Pin.	Pin Define	Description	Status
1	+5V	5V source	YES
2	USB_D-	USB Data-	YES
3	USB_D+	USB Data+	YES
4	GND	Ground	YES
5	BT_REG_ON#	Active Low to Reset Bluetooth	YES
6	BT_HOST_WAKE#	Bluetooth wake up Host, Low Active	YES
7	BT_DEV_WAKE#	Host wake up Bluetooth, Low Active	YES
8	NC	NC	YES
9	WL_REG_ON#	Active Low to Reset WLAN	YES
10	WL_HOST_WAKE#	WLAN wake up Host, Low Active	YES
11	WL_DEV_WAKE#	Host wake up WLAN, Low Active	YES
12	GND	Ground	YES

USB CONNECTOR SPEC

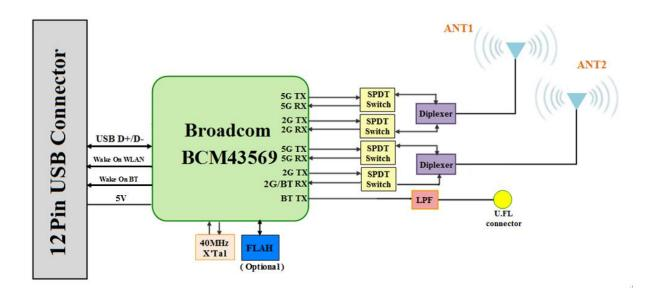


MECHANICAL



Unit:mm Tolerance: ±0.10mm

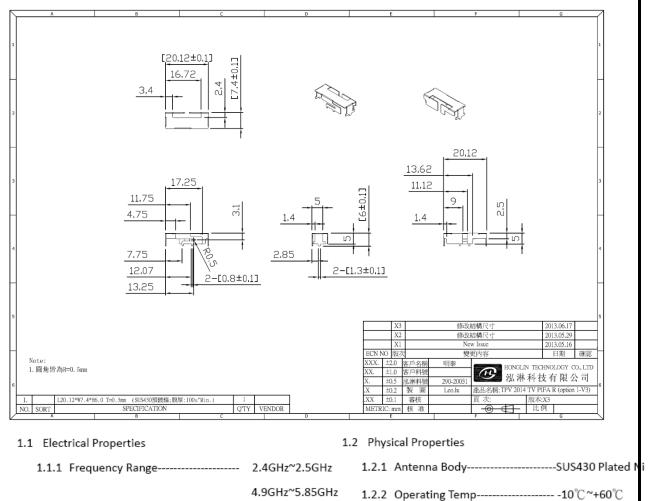
BLOCK DIAGRAM



LITEON

ANTENNA SPEC

On Board Antenna for Wi-Fi

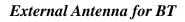


- 1.1.2 Impedance----- 50 Ω

 1.1.3 VSWR---- 1.92:1

 1.1.4 Return Loss----- -10dB
- 1.1.5 Peak Gain----- 2.2 dBi(2G)
 - 4.6 dBi(5G)
- 1.1.6 Admitted Power----- 1W
- 1.1.7 Antenna type----- PIFA type



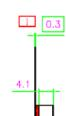


ELECTRICAL Frequency: 2.4~2.5 GHz

注意: CABLE+IPEX拉力需≧1.5kg

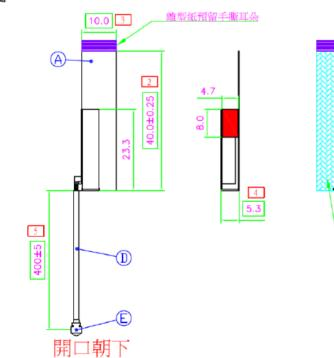
NO	DESCRIPTION		Q'TY	REMARK
Α	Antenna	SUS430(鍍鎳) T=0.3mm	1	
В	Double Tape	3M 9448(L40*W10mm)	1	
С	Sponge(EPDM L8*W4.8 Black)+Double Tape(G9000) : T4.7mm		1	
D	Coaxial cable	Ø1.37 Cable(Gray)	1	
Е	Connector	IPEX	1	





ŝ







B

Tope

(Back)Double

Page 11/12

EEPROM INFORMATION

BT

Vendor ID	0x0A5C
Product ID	0xBD27

WI-FI

ccode	0xTBD
regrev	0xTBD
Vendor ID	0x0A5C
Device ID	0xBD27

ENVIRONMENTAL

OPERATING

Operating Temperature: 0 to 70 °C (32 to 158 °F) Relative Humidity: 5-90% (non-condensing)

STORAGE

Temperature: -40 to 80 °C (-40 to 176 °F) Relative Humidity: 5-95% (non-condensing)



FCC WARING STATEMENT

This equipment has been tested and found to comply with the limits for a Class B digital device, pursuant to part 15 of the FCC rules. These limits are designed to provide reasonable protection against harmful interference in a residential installation. This equipment generates, uses and can radiate radio frequency energy and, if not installed and used in accordance with the instructions, may cause harmful interference to radio communications. However, there is no guarantee that interference will not occur in a particular installation. If this equipment does cause harmful interference to radio or television reception, which can be determined by turning the equipment off and on, the user is encouraged to try to correct the interference by one or more of the following measures:

Reorient or relocate the receiving antenna.

Increase the separation between the equipment and receiver.

Connect the equipment into an outlet on a circuit different from that to which the receiver is connected.

Consult the dealer or an experienced radio/TV technician for help.

You are cautioned that changes or modifications not expressly approved by the party responsible for compliance could void your authority to operate the equipment.

This device complies with Part 15 of the FCC Rules. Operation is subject to the following two conditions: (1) this device may not cause harmful interference and (2) this device must accept any interference received, including interference that may cause undesired operation.

FCC RF Radiation Exposure Statement:

1. This Transmitter must not be collocated or operating in conjunction with any other antenna or transmitter.

2. This equipment complies with FCC RF radiation exposure limits set forth for an uncontrolled environment. This equipment should be installed and operated with a minimum distance of 20 centimeters between the radiator and your body.



According to FCC 15.407(e), the device is intended to operate in the frequency band of 5.15GHz to 5.25GHz under all conditions of normal operation. Normal operation of this device is restricted to indoor used only to reduce any potential for harmful interference to co channel MSS operations.

Information to OEM integrator

The OEM integrator has to be aware not to provide information to the end user regarding how to install or remove this RF module in the user manual of the end product. The user manual which is provided by OEM integrators for end users must include the following information in a prominent location.

 To comply with FCC RF exposure compliance requirements, the antenna used for this transmitter must be installed to provide a separation distance of at least 20 cm from all persons and must not be co- located or operating in conjunction with any other antenna or transmitter, except in accordance with FCC multi transmitter product transmitter product procedures.
 Only those antennas with same type and lesser gain filed under this FCC ID number can be

used with this device.

3. The regulatory label on the final system must include the statement: "Contains FCC ID: PPQ-WCBN4502B ".

4. The final system integrator must ensure there is no instruction provided in the user manual or customer documentation indicating how to install or remove the transmitter module except such device has implemented two ways authentication between module and the host system.

5. If the end product integrating this module is going to be operated in $5.15 \sim 5.25$ GHz frequency range, the warning statement in the user manual of the end product should include the restriction of operating this device in indoor could void the user's authority to operate the equipment.



IC WARING STATEMENT

Canada, Industry Canada (IC) Notices

This Class B digital apparatus complies with Canadian ICES-003 and RSS-247. Operation is subject to the following two conditions: (1) this device may not cause interference, and (2) this device must accept any interference, including interference that may cause undesired operation of the device.

Canada, avis d'Industry Canada (IC)

Cet appareil numerique de classe B est conforme aux normes canadiennes ICES-003 et RSS-247.IC

Son fonctionnement est soumis aux deux conditions suivantes : (1) cet appareil ne doit pas causer d'interference et (2) cet appareil doit accepter toute interference, notamment les interferences qui peuvent affecter son fonctionnement.

Radio Frequency (RF) Exposure Information

The radiated output power of the Wireless Device is below the Industry Canada (IC) radio frequency exposure limits. The Wireless Device should be used in such a manner such that the potential for human contact during normal operation is minimized.

This device has also been evaluated and shown compliant with the IC RF Exposure limits under mobile exposure conditions. (antennas are greater than 20cm from a person's body).

Informations concernant l'exposition aux frequences radio (RF)

La puissance de sortie emise par l'appareil de sans fil est inferieure a la limite d'exposition aux frequences radio d'Industry Canada (IC). Utilisez l'appareil de sans fil de facon a minimiser les contacts humains lors du fonctionnement normal.

Ce peripherique a egalement ete evalue et demontre conforme aux limites d'exposition aux RF d'IC dans des conditions d'exposition a des appareils mobiles (les antennes se situent a moins de 20 cm du corps d'une personne).

